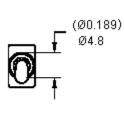


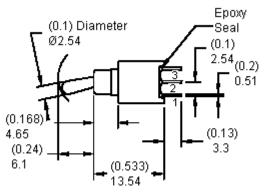
PART NO.

2AS Series

		REVISIONS						
ECN #	REV	DESCRIPTION	DRAWN	DATE	CHECKD	DATE	APPRVD	DATE
-	Α	RELEASED	ASH	18/5/12	SID	18/5/12		04/6/12

Subminiature, Washable







Specifications:

Electrical Life : 50,000 make-and-break cycles at full

load

Contact Resistance : 20 m Ω maximum initial at 2 to 4 V dc

100 mA for both silver and gold plated

contacts

Minimum Insulation Resistance

: 1.000 M Ω

Dielectric Strength : 1.000 V RMS at sea level

Operating Temperature : -30°C to +85°C

2AS5T2A1M2RE

pers of the Premier Farnell group of companies (the "Group") or are licensed to it. No licence is granted for the use of it other than for information purposes in connection with

Information is subject to change without notice and replaces all data sheets previously supplied. The Information supplied is believed to be accurate but the Group assumes no

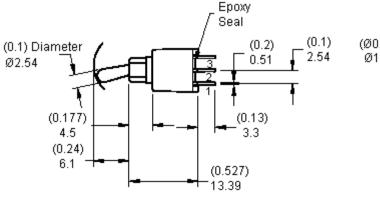
responsibility for its accuracy or completeness, any error in or omission from it or for any

use made of it. Users of this data sheet should check for themselves the Information and the suitability of the products for their purpose and not make any assumptions based on

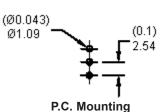
information included or omitted. Liability for loss or damage resulting from any reliance on the Information or use of it (including liability resulting from negligence or where the Group

was aware of the possibility of such loss or damage arising) is excluded. This will not open

ate to limit or restrict the Group's liability for death or personal injury resulting from its negli-gence. Multicomp is the registered trademark of the Group. © Premier Farnell plc 2012.







Materials

Case and Bushing : Glass filled nylon 6/6, retardant, heat

stabilized

: Brass, chrome plated. Internal O-ring Actuator

seal standard for all actuators

Switch Support : Brass, tin plated

Terminal / Contact : Silver or gold plated copper

Rating

R : 0.4 (VA) maximum at

20 V maximum (AC or DC)

Q : 1 A at 250 V ac

3 A at 120 V ac or 28 V dc

mportant Notice: This data sheet and its contents (the "Information") belong to the mem TOLERANCES: the products to which it relates. No licence of any intellectual property rights is granted. The

Dimensions: Millimetres (Inches)

UNLESS OTHERWISE SPECIFIED, DIMENSIONS ARE FOR REFERENCE PURPOSES ONLY.

DRAWN BY:	DATE:
ASH	18/05/12
CHECKED BY:	DATE:
SID	18/05/12
APPROVED BY:	DATE:
	04/06/12

DRAW	ING TI	TLE:					
]		2AS	SPDT	Series	- PCE	Vertical	Mounting

	SIZE A	DWG NO.	M1000000181	1	TRONIC FILE 10014_DWG	REV A
--	-----------	---------	-------------	---	--------------------------	----------

SCALE: NTS U.O.M.: mm (Inches) SHEET: OF



PART NO.

2AS Series

REVISIONS				·	·			
ECN #	REV	DESCRIPTION	DRAWN	DATE	CHECKD	DATE	APPRVD	DATE
-	Α	RELEASED	ASH	18/5/12	SID	18/5/12		04/6/12

Switch Function

	Position 1	Position 2	Position 3
			Ä
Terminal Common	2-3		2-1
Schematic	2 Comm 23	Open	2 Comm 3

Part Number Table

Description	Type	Part Number
	SPDT on-on	2AS1T2A1M2RE
	SPDT on-off-on	2AS3T2A1M2RE
Vertical Mounting	SPDT mom-off-mom	2AS4T2A1M2RE
	SPDT on-off-mom	2AS5T2A1M2RE
	SPDT on-mom	2AS2T2A1M2RE

www.element14.com www.farnell.com www.newark.com

SHEET: 2 OF 2

Important Notice: This data sheet and its contents (the "Information") belong to the members of the Premier Farnell group of companies (the "Group") or are licensed to it. No licence is granted for the use of it other than for information purposes in connection with the products to which it relates. No licence of any intellectual property rights is granted. The Information is subject to change without notice and replaces all data sheets previously supplied. The Information supplied is believed to be accurate but the Group assumes no responsibility for its accuracy or completeness, any error in or omission from it or for any use made of it. Users of this data sheet should check for themselves the Information and the suitability of the products for their purpose and not make any assumptions based on information included or omitted. Liability for loss or damage resulting from any reliance on the Information or use of it (including liability resulting from negligence or where the Group was aware of the possibility of such loss or damage arising) is excluded. This will not operate to limit or restrict the Group's liability for death or personal injury resulting from its negli-gence. Multicomp is the registered trademark of the Group. © Premier Farnell plc 2012.

UNLESS OTHERWISE SPECIFIED, **DIMENSIONS ARE** FOR REFERENCE PURPOSES ONLY.

TOLERANCES:

DRAWN BY:	DATE:
ASH	18/05/12
CHECKED BY:	DATE:
SID	18/05/12
APPROVED BY:	DATE:
	04/06/12

SCALE: NTS

	DRAW	ING IIILE:			
		2AS	SPDT Series - PCB	Vertical Mounting	J
	SIZE	DWG NO.	M1000000181	ELECTRONIC FILE 40014 DWG	REV A
=	, <i>,</i> , ,			1	I

U.O.M.: mm (Inches)