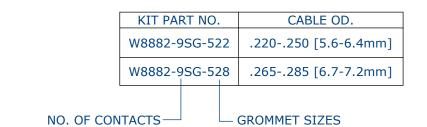
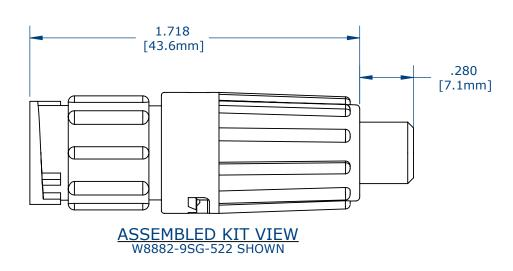
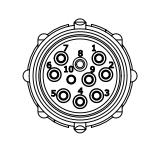
**NOTES:** 

- 1. CONTACTS ARE ASSEMBLED INTO CONNECTOR.
- 2. PARTS ARE TO BE BAGGED AS A KIT.
- 3. ALL DIMENSIONS ARE FOR REFERENCE ONLY.

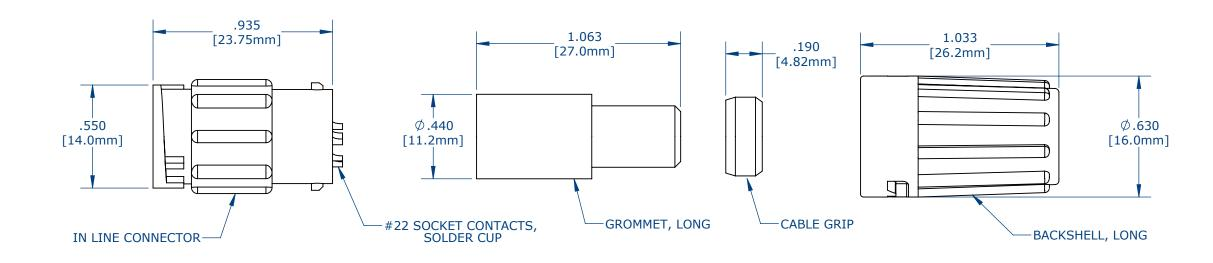








**WIRE VIEW** 





ASSEMBLED KIT FOR CUSTOMER REFERENCE

## **CUSTOMER APPROVAL**

THIS DOCUMENT CONTAINS CONFIDENTIAL INFORMATION PROPRIETARY TO CONXALL CORPORATION, ANY REPRODUCTION, DISCLOSURE, OR USE OF THIS DOCUMENT /INFORMATION IS EXPRESSLY PROHIBITED UNLESS AUTHORIZED IN WRITING BY CONXALL CORPORATION.

APPROVED BY:	
DATE:	

## (CUSTOMER DRAWING)

	AM	08/9/16	FIRST DRAWN					
٧.	INIT.	DATE	DESCRIPTION					
LL INFORMATION ILLUSTRATED IS THE PROPERTY OF "CONXALL CORPORATION." UNAUTHORIZED		ORIG. DRAWN	NBY: [	08/09/16	- Consall			
UPLICATION OR DISTRIBUTION OF THIS DOCUMENT IS PROHIBITED.		CHECKED BY:						
ALL UNITS ARE IN FEET, INCHES, FRACTION OF INCHES AND DECIMALS. UNILESS OTHERWISE SPECIFIED TOTER PRACES: 3 PLACE DECIMALS 2.005 ANGLES 1º FRACTIONS 2 I / 1.6 = CRITICAL CHARACTERISTIC FLAG PEES SPEC, XXXX					601 E. WILDWOOD VILLA PARK, IL 60181			
		APPROVED BY:			IN-LINE CONNECTOR, KIT (9) #22 SOCKET CONTACT, SOLDER			
		CIMALS ±.005 ES ±1°	SCALE NTS	size B	SHEET 1 OF 1	MINI-CON-X customer: STANDARD PRODUCT		
		FILE: DI		SLW	PART NUMBER: W8882-9SG-5XX	REV OA		