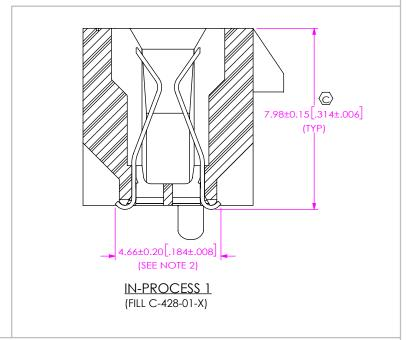
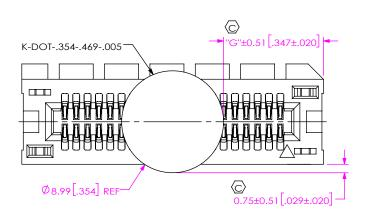


FIG 2
PCIE-LP-01-01-X-DV-A-WT-XX SHOWN
(DIFFERENT AS SHOWN, OTHERWISE SAME AS FIG 1)

| TABLE 2 | | |
|-------------|---------------|---------------|
| No OF LANES | "F" | "G" |
| -01 | 23.40 [.921] | 8.80 [.346] |
| -04 | 37.40 [1.472] | 15.80 [.622] |
| -08 | 54.40 [2.142] | 24.30 [.957] |
| -16 | 87.40 [3.441] | 40.80 [1.606] |





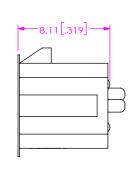


FIG 3
PCIE-LP-01-01-X-DV-A-K-XX SHOWN
(DIFFERENT AS SHOWN, OTHERWISE SAME AS FIG 1)

PROPRIETARY NOTE

THE DOCUMENT CONTAINS COMPORTILL AND PROPRIETARY INFORMATION AND ALL DESIGN, MANUFACTURING, REPRODUCTION, USE, PATTUT RIGHTS AND SALIS RIGHTS ARE EXPRESSLY RESERVED BY SAMPEC, INC. THIS DOCUMENT SHALL HOT BE DECOCKED, IN WHOSE OR PART, TO ANY UNAUTHORIZED PERSON OR ENTITY NOW REPRODUCED, TRANSFERRED ON INCORPORATION IN ANY OTHER PROJECT IN ANY MANUFIER WITHOUT THE EXPRESS WRITTER CONSIDER OF SAMPTIC, INC.

samtec

520 PARK EAST BLVD, NEW ALBANY, IN 47150 PHONE: 812-944-6733 FAX: 812-948-5047 e-Mail info@SAMTEC.com code 55322

DO NOT SCALE DRAWING

SHEET SCALE: 3:1

DESCRIPTION:

PCI EXPRESS LOW PROFILE ASSEMBLY

DWG. NO.

PCIE-LP-XX-01-X-DV-A-XX-XX

BY: JESSIE W

6/30/2016 SHEET 2 OF 2