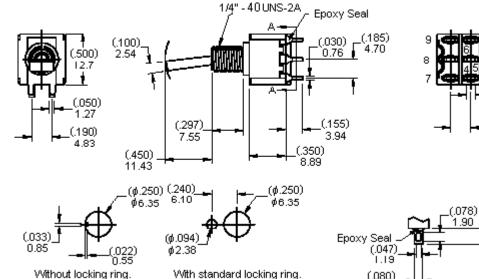
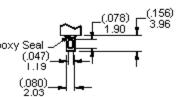


Miniature



2.03 (.190) 4.83



Dimensions : Millimetres (Inches)

Feature:

• Epoxy sealed terminations.

Specifications:

Electrical Life
Contact Resistance

Insulation Resistance Dielectric Strength **Operating Temperature**

- : 40,000 make-and-break cycles at full load.
- : $10m\Omega$ maximum initial at 2 4V dc 100mA.
- : 1000M Ω minimum.
- : 1000V RMS at sea level.
- : -30°C to +85°C.

Materials:

Case	: Dially phthalate (DAP).
Actuator	: Brass, Chrome plated.
Bushing	: Brass, Nickel plated.
Housing	: Stainless Steel.
Terminal/Contact	: Silver plated/Copper alloy.

Rating:

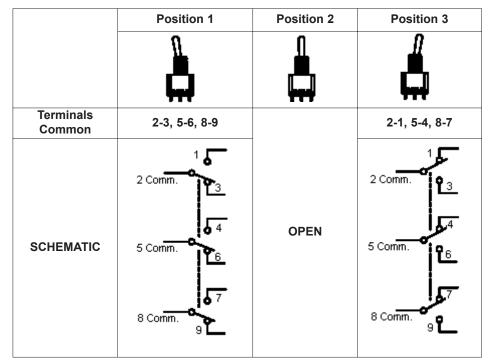
Q

: 2 Amps at 250V ac. 5 Amps at 120V ac or 28V dc.

This data sheet and its contents (the "Information") belong to the Premier Farnell Group (the "Group") or are licensed to it. No licence is granted for the use of it other than for	TOLERANCES:	DRAWN BY:	DATE:	DRAWING TITLE:			
information purposes in connection with the products to which it relates. No licence of any intellectual property rights is granted. The Information is subject to change with-	UNLESS OTHERWISE	Ramya	31/05/05		Miniature PCB Mou	nting Toggle Swi	tch
out notice and replaces all data sheets previously supplied. The Information supplied is believed to be accurate but the Group assumes no responsibility for its accuracy or completeness, any error in or omission from it or for any use made of it. Users of this	SPECIFIED,	CHECKED BY:	DATE:	SIZE DWG NO.		ELECTRONIC FILE	REV
data sheet should check for themselves the Information and the suitability of the prod- ucts for their purpose and not make any assumptions based on information included or	DIMENSIONS ARE FOR REFERENCE	Shashi	31/05/05	Α	M100000159	39964 DWG	
use of it (including liability resulting from negligence or where the Group was aware of	PURPOSES ONLY.	APPROVED BY:	DATE:				
the possibility of such loss or damage arising) is excluded. This will not operate to limit or esticit the Group's liability for death or personal injury resulting from its negligence. MULTICOMP is the registered trademark of the Group. © Premier Farnell plc 2004.		NK	14/06/05	SCALE: NTS	U.O.M.: mm (Inches)	SHEET: 1	OF 3

	PART NO.		REVISIONS							
multicomp		ECN #	REV	DESCRIPTION	DRAWN	DATE	CHECKD	DATE	APPRVD	DATE
manacomp	1M31T6B11M1QE	-	А	RELEASED	Ramya	31/5/05	Shashi	31/5/05	NK	14/6/05
	-									

Switch Function



Specification Table

Description	Туре	Bush Thread	Lever Length	Part Number
Flat Toggle	3PDT on-on	1/4" x 40 NS	10.4	1M31T6B11M1QE
	•			

Dimensions : Millimetres

(the Group) or are licensed to it. No licence is granted for the use of it other than for	TOLERANCES:	DRAWN BY:	DATE:	DRAWING TITLE:			
information purposes in connection with the products to which it relates. No licence of any intellectual property rights is granted. The Information is subject to change with-	UNLESS OTHERWISE	Ramya	31/05/05		Miniature PCB Mou	nting Toggle Swite	ch
out notice and replaces all data sheets previously supplied. The Information supplied is believed to be accurate but the Group assumes no responsibility for its accuracy or completeness, any error in or omission from it or for any use made of it. Users of this	SPECIFIED,	CHECKED BY:	DATE:	SIZE DWG NO.		ELECTRONIC FILE	REV
data sheet should check for themselves the Information and the suitability of the prod- ucts for their purpose and not make any assumptions based on information included or	DIMENSIONS ARE FOR REFERENCE	Shashi	31/05/05	Δ	M100000159	39964 DWG	
omitted. Liability for loss or damage resulting from any reliance on the Information or use of it (including liability resulting from negligence or where the Group was aware of the possibility of such loss or damage arisino is excluded. This will not operate to limit	PURPOSES ONLY.	APPROVED BY:	DATE:				
or restrict the Group's liability for death or personal injury resulting from its negligence. MULTICOMP is the registered trademark of the Group. © Premier Farnell plc 2004.	nal injury resulting from its negligence.		14/06/05	SCALE: NTS	U.O.M.: mm (Inches)	SHEET: 2 O	F 3

	PART NO. REVISIONS									
multicomp		ECN #	REV	DESCRIPTION	DRAWN	DATE	CHECKD	DATE	APPRVD	DATE
Indideomp	1M31T6B11M1QE	-	А	RELEASED	Ramya	31/5/05	Shashi	31/5/05	NK	14/6/05

Notes:

International Sales Offices:

Tel No:	ALIA – Farnell InOne ++ 61 2 9645 8888 ++ 61 2 9644 7898	GERMANY - Farnell InOne Tel No: ++ 49 89 61 39 39 39 Fax No: ++ 49 89 613 59 01	SINGAPORE – Farnell-Newark InOne Tel No: ++ 65 6788 0200 Fax No: ++ 65 6788 0300
AUSTR	IA – Farnell InOne	HONG KONG -	SPAIN – Farnell InOne
Tel No:	++ 43 662 2180 680	Farnell-Newark InOne Tel No: ++ 852 2268 9888	Tel No: ++ 34 93 475 88
Fax No:	++ 43 662 2180 670	Fax No: ++ 852 2268 9899	Fax No: ++ 34 93 474 51
BELGI	JM – Farnell InOne	IRELAND – Farnell InOne	SWEDEN – Farnell InOn
Tel No:	++ 32 3 475 2810	Tel No: ++ 353 1 830 9277	Tel No: ++ 46 8 730 50
Fax No:	++ 32 3 227 3648	Fax No: ++ 353 1 830 9016	Fax No: ++ 46 8 83 52 6
BRAZII	– – Farnell-Newark InOne	ITALY – Farnell InOne	SWITZERLAND – Farne
Tel No:	++ 55 11 4066 9400	Tel No: ++ 39 02 93 995 200	Tel No: ++ 41 1 204 64
Fax No:	++ 55 11 4066 9410	Fax No: ++ 39 02 93 995 300	Fax No: ++ 41 1 204 64
CHINA	– Farnell-Newark InOne	MALAYSIA -	UK – Farnell InOne
Tel No:	++86 10 6238 5152	Farnell-Newark InOne Tel No: ++ 60 3 7873 8000	Tel No: ++ 44 8701 200
Fax No:	++86 10 6238 5022	Fax No: ++ 60 3 7873 7000	Fax No: ++ 44 8701 200
DENM	ARK – Farnell InOne	NETHERLANDS – Farnell InOne	UK – BuckHickman In
Tel No:	++ 45 44 53 66 44	Tel No: ++ 31 30 241 7373	++ 44 8450 510 150
Fax No:	++ 45 44 53 66 06	Fax No: ++ 31 30 241 7333	++ 44 8450 510 130
ESTON	IA – Farnell InOne	NEW ZEALAND – Farnell InOne	UK - CPC
Tel No:	++ 358 9 560 7780	Tel No: ++ 64 9 357 0646	++ 44 8701 202 530
Fax No:	++ 358 9 345 5411	Fax No: ++ 64 9 357 0656	++ 44 8701 202 531
FINLA	ID – Farnell InOne	NORWAY – Farnell InOne	
Tel No:	++ 358 9 560 7780	Tel No: ++ 45 44 53 66 66	
Fax No:	++ 358 9 345 5411	Fax No: ++ 45 44 53 66 02	
FRANC	E – Farnell InOne	PORTUGAL – Farnell InOne	
Tel No:	++ 33 474 68 99 99	Tel No: ++ 34 93 475 8804	
Fax No:	++ 33 474 68 99 90	Fax No: ++ 34 93 474 5288	
	EXPORT - Far	http://wv	vw.farnellinone.com
ey	Tel No: ++ 44	8701 200 208	w.buckhickmaninon

For enquiries from all other markets

http://www.cpc.co.uk

This data sheet and its contents (the "Information") belong to the Premier Farnell Group (the "Group") or are licensed to it. No licence is granted for the use of it other than for	TOLERANCES:	DRAWN BY:	DATE:	DRAWING TITLE:			
information purposes in connection with the products to which it relates. No licence of any intellectual property rights is granted. The Information is subject to change with-	UNLESS OTHERWISE	Ramya	31/05/05		/liniature PCB Mou	nting Toggle Swit	tch
out notice and replaces all data sheets previously supplied. The Information supplied is believed to be accurate but the Group assumes no responsibility for its accuracy or completeness, any error in or omission from it or for any use made of it. Users of this	SPECIFIED,	CHECKED BY:	DATE:	SIZE DWG NO.		ELECTRONIC FILE	REV
data sheet should check for themselves the Information and the suitability of the prod- ucts for their purpose and not make any assumptions based on information included or	DIMENSIONS ARE	Shashi	31/05/05	Δ	M100000159	39964 DWG	
omitted. Liability for loss or damage resulting from any reliance on the Information or use of it (including liability resulting from negligence or where the Group was aware of the possibility of such loss or damage arising is excluded. This will not operate to limit	PURPOSES ONLY.	APPROVED BY:	DATE:				
or restrict the Group's liability for death or personal injury resulting from its negligence. MULTICOMP is the registered trademark of the Group. © Premier Farnell plc 2004.		NK	14/06/05	SCALE: NTS	U.O.M.: mm (Inches)	SHEET: 3 (OF 3