



# **SERIES 76-59**

# **SERIES 76-59**

## **FEATURES**

- Vandal resistant
- Panel sealed to IP67
- Non rotating button
- Machined from stainless steel
- Wide temperature range of -30°C to + 105°C
- Gold contacts
- Solder terminals

### NON-STANDARD OPTIONS

- PCB terminals
- **■** Illumination
- Engraving
- Tailored to suit your requirements

The 76-59 Series of push-button switches are extremely rugged making them particularly suited to applications in which vandal resistance is a necessity. The switch body and buttons are machined from hard-wearing stainless steel and come in a front mounting style. The 76-59 Series all provide momentary action and are based on our proven Series 59 push buttons. Connections are made via the solder terminal at the rear of the switch.

#### **TECHNICAL**

#### **MECHANICAL**

Operating force	3N (typical)
Panel thickness	1,5 mm to 8 mm
Body Diameter	M19 thread
Panel cut out	Ø 19,25 mm
Life (min)	1,000,000 cycles
Travel	2.3 mm

#### **ELECTRICAL**

Dielectric strength	INV AC I IIIIIIULE
Insulation resistance	e1GΩ @500V d.c
Contact resistance (initial)	50m $Ω$
Electrical load	Current rating, typical
	@ 32 VAC resistive: 400mA
	@ 50 VDC resistive: 100mA
	@ 125 VAC resistive: 125mA
Life	500,000 cycles (max load) @ 70°C

#### **ENVIRONMENTAL AND PHYSICAL**

Ingress protection	IP67 (Panel Sealing)	
Operating temperature		
range	-30°C to + 105°C	
Body material	Stainless steel	
Actuator material	Stainless steel	
Contact material	Gold plated, nickel	
Terminal material	Brass, 5µm bright acid tin plate, nickel flash undercoat.	

#### **APPLICATIONS**

- Vandal resistant and robust industrial requirements
- Flush-with-panel installation requirement Process control
- Railway carriage equipment External security door controls
- Elevators Fishing vessels Crane gantry equipment
- Earth moving equipment Upper deck yachting equipment
- Medical instrumentation

**Switches Tw Switchpanels** 

#### **ORDERING**

#### **BUTTON STYLE**

Flush - 1

MOUNTING

Front panel – 15 mm button – 0

#### LED COLOUR


Red R Green G Blue B

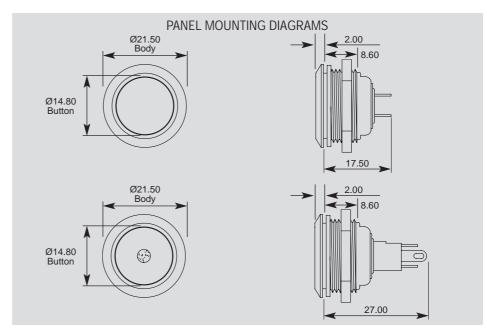
(This digit only required for illuminated part

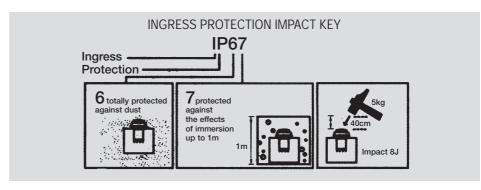
numbers)

# PANEL MOUNTING AND CONSTRUCTION INFORMATION

The 76-59 series mounts from the front into a 19,25 mm diameter panel cut out. Panel sealing is achieved by means of a sealer washer which is fitted to the switch body before it is inserted into the panel hole. The switch is then held in place by a lock-nut screwed on from the rear.







## FURTHER INFORMATION

#### **ITW Switches**

A Division of ITW Limited Norway Road, Portsmouth, England PO3 5HT Tel: 00 44 (0) 2392 656200

Fax: 00 44 (0) 2392 656200

e-mail: info@itwswitches.co.uk website:

www.itwswitches.co.uk



**SERIES 76-59** 

