



Farnell Order Code: 1538938

FOX MODEL: FXO-HC735R-100 FOX Part Number: 768-100-119

HCMOS, CERAMIC, SMD, OSCILLATOR

A. Specifications

A. Specifications			
Parameters			
Frequency	100 MHz		
Frequency Stability 1	±50 PPM		
Temperature Range			
Operating (T _{OPR})	-40°C ~ +85°C		
Storage (T _{STG})	-55°C ~ +125°C		
Supply Voltage (V _{DD})	3.3V ± 5%		
Input Current (IDD)	47 mA Max		
Output Voltage (V _{OL})	10% V _{DD} Max		
(V _{OH})	90% V _{DD} Min		
Output Symmetry (50% V _{p-p} Level)	45% ~ 55%		
Rise Time (10% ~ 90% V _{p-p}) (TR)	3 nS Max		
Fall Time (90% ~ 10% V _{p-p}) (TF)	3 nS Max		
Output Load (HCMOS)	15 pF Max		
Startup Time (T _S)	10 ms Max		
Output Enable / Disable Time ²	100 nS Max		
Phase Jitter (12kHz ~ 20MHz)	1.32 pS Typ.		
Maximum Soldering Temp / Time	260°C / 10 Seconds		
Moisture Sensitivity Level (MSL)	1		
Termination Finish	Au		

 $^{^{\}rm 1}$ Inclusive of 25°C tolerance, operating temperature range, input voltage change, load change, aging, shock, and vibration.

²An internal pullup resistor from pin 1 to pin 4 allows active output if pin 1 is left open.

ENABLE/DISABLE FUNCTION ²			
Pin 1	OUTPUT (Pin 3)		
OPEN ²	ACTIVE		
'1' Level VIH ≥ 70%V _{DD}	ACTIVE		
'0' Level VIL ≤ 30%V _{DD}	High Z		

NOTE A $0.01\mu F$ bypass capacitor should be placed between V $_{DD}$ (Pin4) and GND (Pin 2) to minimize power supply line noise.

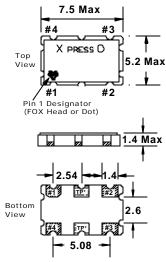
RoHS Compliance Status: Compliant

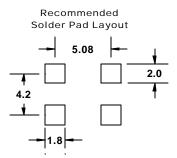


Drawing is for reference to critical specifications defined by size measurements

Certain non-critical visual attributes, such as side castellations, reference pin shape, etc. may vary

B. Mechanical / Dimensions (millimeters):

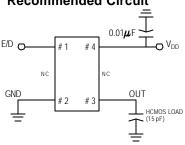




Note: X PRESSO HCMOS XOs are designed to fit or industry standard, 4 pad, layouts.

Pin Connections #1) E/D #3 Output #2 GND #4 VDD *TP are test points and are NC

Recommended Circuit



<u>NOTE</u> The above specifications, having been carefully prepared and checked, is believed to be accurate at the time of publication; however, no responsibility is assumed by Fox Electronics for inaccuracies.

responsibility is assumed by the Electronice for massuration.				
Reference / Comments	Title / Description: Product Specifications			
	Drawing Number: DWG-4549-1 Rev: 1		Size: A	
	Part Number: 768-100-119 Draftsperson: AR Approved: BN		Cage: 61429	
			Date: 01/15/2008	
Page 1 of 1				