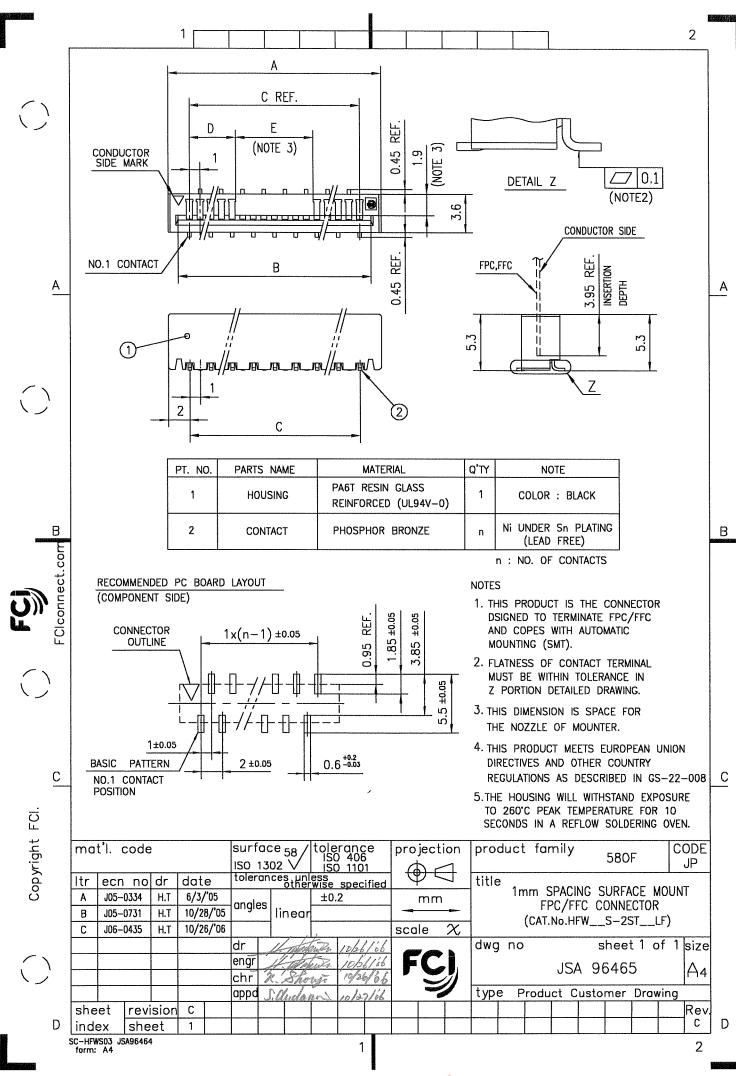
| | | 1 | | | | | 2 | |
|----------------|---|--------------|---|---|---|--|--|-----------------------|
| \bigcirc | | | LAL.NO. HFW_S-2STLF HFW_S-2STLF HFW_S-2STLF HFW_S-2STE9LF HFW_S-2STE9LF HFW_S-2STMLF | HFW_S-2STMEDLF HFW_S-2STMEDLF HFW_S-2STMEDLF HFW_S-2ST_ HFW_S-2ST_ | HFW_S-6STLF HFW_S-6STLF HFW_S-6STLF HFW_S-6STLF | HFW_S-6STE9LF HFW_S-6STM_LF HFW_S-6STM_LF HFW_S-6STME9LF HFW_S-6ST_ HFW_S-6ST_ | | |
| | | | ITTLE CONNECTOR USED FOR FPC/FFC WITH 1mm CONTACT SPACING COPING WITH AUTOMATION MOUNTING &SMT CAT.NO.TABLE FOR 1mm SPACING SMT CONNECTOR 1mm SPACING SURFACE MOUNT FPC/FFC CONNECTOR 1mm SPACING SURFACE MOUNT FPC/FFC CONNECTOR FLASTIC TAPE PACKAGED 1mm SPACING SMT CONN. PLASTIC TAPE PACKAGED 1mm SPACING SMT CONN. CAT.NO.TABLE FOR 1mm SPACING SMT CONNECTOR | 1mm SPACING SURFACE MOUNT FPC/FFC CONNECTOR AT. NO. TABLE FOR PLASTIC TAPE PACKAGED 1mm SPACING SMT CONN. PLASTIC TAPE PACKAGED 1mm SPACING SMT CONNECTOR RECOMMENDED CABLE RECOMMENDED CABLE | CONNECTOR USED FOR CIC WITH 1mm CONTACT SPACING COPING WITH AUTOMATION MOUNTING &SMI CATINO.TABLE FOR 1mm SPACING SMT CONNECTOR 1mm SPACING SURFACE MOUNT CIC CONNECTOR CAT. NO. TABLE FOR PLASTIC TAPE PACKAGED 1mm SPACING SMT CONN. | PLASTIC TAPE PACKAGED 1mm SPACING SMT CONNECTOR CAT.NO.TABLE FOR 1mm SPACING SMT CONNECTOR 1mm SPACING SURFACE MOUNT CIC CONNECTOR Timm SPACING SURFACE MOUNT CIC CONNECTOR TIMM SPACING SMT CONNECTOR PLASTIC TAPE PACKAGED 1mm SPACING SMT CONNECTOR RECOMMENDED CABLE | | <u>A</u> |
| FClconnect.com | | uments | ~ | | SC-HFWS08 CONNECTOR U JSA96468 CAT NO.TABLE JSA96469 1mm SPACIA JSA97537 CAT, NO. TA | | | В |
| | | l of | Vocuments (M)E9LF Specification Connector dwg. | Cable dwg. | ((M)E9LF Specification Connector dwg. | Cable dwg. | | C |
| Copyright FCI. | mat'l. code ltr ecn no d | | Surface 58/to ISO 1302 otherwis | lerance SO 406 SO 1101 | HFW_S-6ST(M)EQUE | product family title | 580F | CODE |
| | | LY 2009-5-27 | angles Linear dr H. (AHASHITT engr M. (AHASHITT chr S. Mith. A. appd P. Chudae Se | 1 2017-5-27 2017-5-27 2017-5-28 2019-5-28 | scale X | HFW_S Docur (1mm Contact dwg no JSA | nents Configur Spacing connect sheet 1 of 97530 ustomer Drawin | otor) 1 size A4 |
| D | sheet revisi index sheet form: A4 | | | 1 | I: Rev:A | STATUS: Releas | | Rev. A D 2 |

| ſ | | | | 1 | | <u> </u> | | | | | | 2 |
|-------------|----------|------------------|---------------|-----------|----------------|---------------|---------------------------|----------------------------|---------------------|---------|----------|---|
| | CAT. N | NO. & | DIM | ENSIONS | | | | | | | | |
| | | NO. 0 | F | | | | Г | DIMENSI |)NS (| NOTE2 |) | |
| | (NOTE 3) |) CONTACI (n) | IS | CAT. I | NO. | - | A ± 0.2 | 1 | | D ± 0.2 | í (| CAT. NO. |
| | | 4 | | HFW4S- | | | 7 | 5.14 | 3 | | | $\frac{\text{HFW}}{\text{FW}} (n) = 2 \text{ ST} = - \text{LF}$ |
| | | 5 | | HFW5S-2 | | | | 6.14 | | | | |
| | | 6 | + | HFW6S- | | | <u>0</u> | 7.14 | 5 | | <u> </u> | SERIES |
| | | 7 | \rightarrow | HFW7S-1 | | | 10 | 8.14 | 6 | | | |
| | | 8 | | HFW8S-2 | | LF | 11 | 9.14 | 7 | | | NO. OF CONTACTS |
| | | 9 | - | | | · | | 1 | | 0.75 | 7.3 | |
| A | | 10 | _ | HFW9S-2 | | | 12 | 10.14 | 8 | 0.35 | | STRAIGHT TYPE |
| | | 11 | \rightarrow | HFW10S- | | | 13 | 11.14 | 9 | 0.35 | 8.3 | |
| | | | | HFW11S- | | | 14 | 12.14 | 10 | 1.35 | 7.3 | FOR FPC / FFC |
| | | 12 | | HFW12S- | | | 15 | 13.14 | 11 | 1.35 | 8.3 | |
| | | 13 | | HFW13S- | | | 16 | 14.14 | 12 | 2.35 | 7.3 | FOR AUTOMATIC MOUNTING (SMT) |
| $\langle $ | | 14 | | HFW14S- | | _ <u>LF</u> | 17 | 15.14 | 13 | 2.35 | 8.3 | |
| | | 15 | | HFW15S- | | | 18 | 16.14 | | 3.35 | 7.3 | PACKAGE STYLE |
| | | 16 | | HFW16S- | | _LF | 19 | 17.14 | 15 | 3.35 | 8.3 | LEAD FREE |
| | | 17 | | HFW17S- | | _LF | 20 | 18.14 | 16 | 4.35 | 7.3 | |
| | | 18 | | HFW18S- | | _LF | 21 | 19.14 | | 4.35 | 8.3 | |
| | | 19 | | HFW19S- | | _LF | 22 | 20.14 | 18 | 5.35 | 7.3 | |
| | | 20 | | HFW20S- | | _LF | 23 | 21.14 | 19 | 5.35 | 8.3 | NOTES |
| в | - | 21 | | HFW21S- | | _LF | 24 | 22.14 | 20 | 6.35 | 7.3 | 1. THIS PRODUCT IS THE |
| E | | 22 | | HFW22S- | | _LF | 25 | 23.14 | 21 | 6.35 | 8.3 | CONNECTOR DSIGNED TO |
| ect.com | | 23 | | HFW23S- | -2ST_ | _LF | 26 | 24.14 | 22 | 7.35 | 7.3 | TERMINATE FPC/FFC AND |
| Jec. | | 24 | | HFW24S- | -2ST_ | _LF | 27 | 25.14 | 23 | 7.35 | 8.3 | COPES WITH AUTOMATIC |
| L L | | 25 | | HFW25S- | -2ST_ | _LF | 28 | 26.14 | 24 | 8.35 | 7.3 | MOUNTING (SMT). |
| FCIconne | | 26 | | HFW26S | -2ST_ | _LF | 29 | 27.14 | 25 | 8.35 | 8.3 | 2. SEE PART DRAWINGS FOR |
| LL. | | 27 | | HFW27S- | -2ST_ | _LF | 30 | 28.14 | 26 | 9.35 | 7.3 | DIMENSIONS A~E. |
| | | 28 | | HFW28S- | -2ST_ | _LF | 31 | 29.14 | 27 | 9.35 | 8.3 | 3. PLEASE CONSULT US IN |
|) | | 29 | | HFW29S- | -2ST_ | _LF | 32 | 30.14 | 28 | 10.35 | 7.3 | CASE OF USING PARTS |
| | | 30 | | HFW30S- | -2ST_ | _LF | 33 | 31.14 | 29 | 10.35 | 8.3 | WITH * MARK. |
| | * | 31 | | HFW31S- | -2ST_ | _LF | 34 | 32.14 | 30 | 11.35 | 7.3 | |
| | | 32 | | HFW32S- | -2ST_ | _LF | 35 | 33.14 | 31 | 11.35 | 8.3 | |
| с | * | 33 | , | HFW33S- | -2ST | LF | 36 | 34.14 | 32 | 12.35 | | |
| <u> </u> | F | | k | | | | | | | | | |
| | mat'l. | code | | | surfo ISO 1 | | ;8∕ t | oleran ISO 40 ISO 11 | ce)6 | proje | ection | product family 580F COD |
| | Itr ecr | nolo | ir I | date | tolero | inces | unle | ISU II SS VISE SPE | cified | 🕀 | \vdash | title CAT NO. TABLE FOR |
| Ì | | | H.T | 6/3/'05 | angle | _ | | <u></u> | 011100 | | nm | 1mm SPACING SMT CONNECTOR |
| | B J06- | -0435 H | 4.T | 10/26/'06 | | lin | ear | | | | p | (CAT No HEW S-2ST LE) |
| | | | | | | | -4 | 5 / | | scale | e X | |
| $\langle $ | | | | | dr engr | $\frac{1}{1}$ | <u>Tabah</u> i 12 take | | <u>6/86</u> 6/66 | C | C I | |
|) | | | | | chr | R | <u>t Nort</u> S Nort | | 6/00 | יין | | JSA 96464 A |
| | | | | | appd | ********** | rdan. | | 17/06 | 1 | | type Product Customer Drawing |
| | sheet | revis | | | ļ | | | | | | | Re |
| DI | index | shee J5A96465 | | 1 | | | | | | | | |

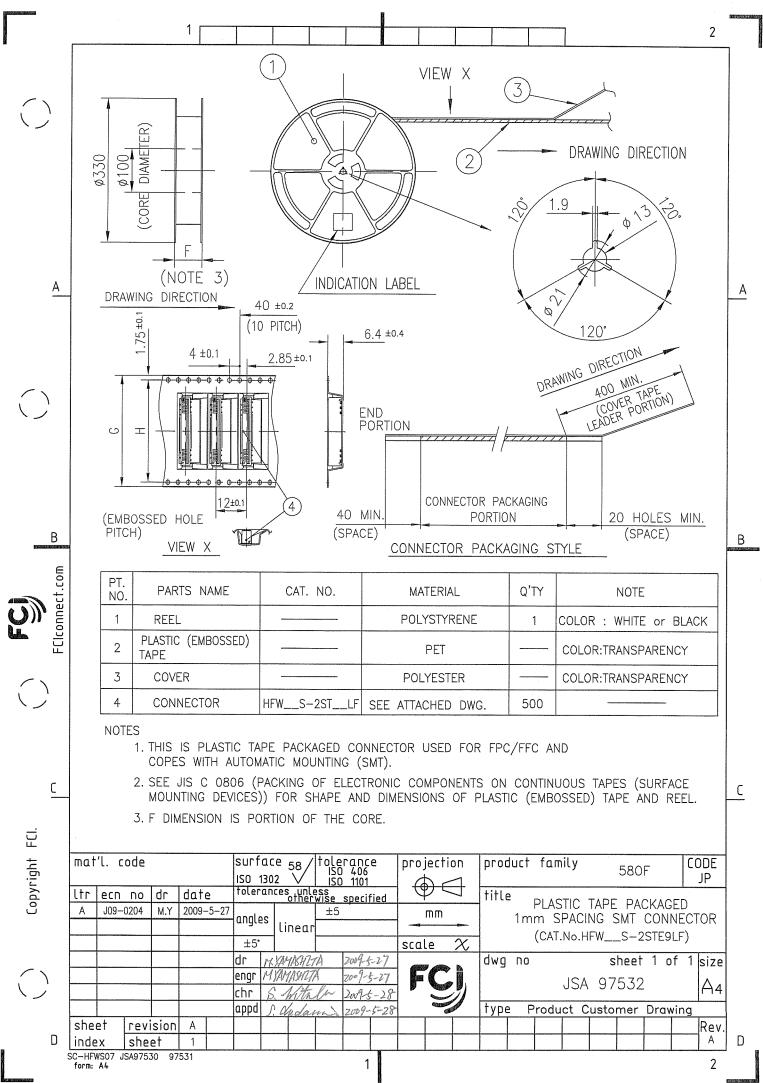
PDM: Rev:B STATUS: Released Printed: May 28, 2009



PDM: Rev:C

| | | | | | | | Proven | |
|---|----------------|-------------------|--|---------------------------|---------------------------|------------------|---|--------------|
| | | | 1 | | | | 2 | |
| | CAT. | NO. & D | IMENSIONS | | | | | |
| \bigcirc | | NO. OF | | DIMEN | SIONS (N | IOTE3) | | |
| | (NOTE.4 |) CONTACTS (n) | CAT. NO. (NOTE2) | F MAX. | G ± 0.3 | H ± 0.1 | CAT. NO. HFW (n) S – 2 ST E9 LF | |
| | | 4 | HFW4S-2STE9LF | 30.4 | 24 | | | |
| | | 5 | HFW5S-2STE9LF | 30.4 | .24 | | | |
| | | 6 | HFW6S-2STE9LF | 30.4 | 24 | | SERIES | |
| | | 7 | HFW7S-2STE9LF | 30.4 | 24 | | NO. OF CONTACTS | |
| | | 8 | HFW8S-2STE9LF | 30.4 | 24 | | STRAIGHT TYPE | |
| ٨ | | 9 | HFW9S-2STE9LF | 30.4 | 24 | | FOR FPC / FFC | |
| <u>A</u> | | 10 | HFW10S-2STE9LF | 30.4 | 24 | | | - |
| | | 11 | HFW11S-2STE9LF | 30.4 | 24 | | FOR AUTOMATIC MOUNTING | |
| | | 12 | HFW12S-2STE9LF | 30.4 | 24 | | (SMT) | |
| | | 13 | HFW13S-2STE9LF | 30.4 | 24 | | PACKAGE STYLE | |
| $\langle \rangle$ | | 14 | HFW14S-2STE9LF | 38.4 | 32 | 28.4 | LEAD FREE | |
| \bigcirc | | 15 | HFW15S-2STE9LF | 38.4 | 32 | 28.4 | | |
| | | 16 | HFW16S-2STE9LF | 38.4 | 32 | 28.4 | NOTES | |
| | | 17 | HFW17S-2STE9LF | 38.4 | 32 | 28.4 | | |
| | | 18 | HFW18S-2STE9LF | 50.4 | 44 | 40.4 | 1. THIS PRODUCT IS THE CONNECTOR DESIGNED TO TERMINATE FPC/FFC | |
| | | 19 | HFW19S-2STE9LF | 50.4 | 44 | 40.4 | AND COPES WITH AUTOMATIC | |
| | | 20 | HFW20S-2STE9LF HFW21S-2STE9LF | 50.4 | 44 44 | 40.4 | MOUNTING (SMT). | _ |
| B | | 21 | HFW215-25TE9LF | | | 40.4 | 2. THIS CATALOG NO. INDICATES | 3 5758038 |
| COM. | | 22 | HFW23S-2STE9LF | 50.4 | 44 | 40.4 | PLASTIC TAPE PACKAGED CONNECTOR. | |
| ct. | | 23 | HFW24S-2STE9LF | 50.4 | 44 | 40.4 | | |
| | | 25 | HFW25S-2STE9LF | 50.4 | 44 | 40.4 | 3. SEE PART DRAWINGS FOR DIMENSIONS F~H. | |
| FClconnect | | 26 | HFW26S-2STE9LF | 50.4 | 44 | 40.4 | 4. PLEASE CONSULT US IN CASE OF | |
| LL | | 27 | HFW27S-2STE9LF | 50.4 | 44 | 40.4 | USING PARTS WITH * MARK. | |
| \bigcirc | | 28 | HFW28S-2STE9LF | 50.4 | 44 | 40.4 | | |
| くし | | 29 | HFW29S-2STE9LF | 62.4 | 56 | 52.4 | | |
| | | 30 | HFW30S-2STE9LF | 62.4 | 56 | 52.4 | | |
| | * | 31 | HFW31S-2STE9LF | 62.4 | 56 | 52.4 | | |
| <i>_</i> | | 32 | HFW32S-2STE9LF | 62.4 | 56 | 52.4 | | - |
| <u> </u> | * | 33 | HFW33S-2STE9LF | 62.4 | 56 | 52.4 | | - |
| FCI. | | | | | | | | |
| | mat'l. c | ode | surface | 58/†ol | erance 0 406 0 1101 | pro | jection product family 580F CODE | |
| Copyright | ltr ecn | no dr | ISO 1302 date ^{tolerances} | _V IS ⊥unless | 0 1101 | | title | |
| Cop | | -0204 M.Y | 2009-5-27 anales | near | specifie | <u> </u> | mm CAT. NO. TABLE FOR PLASTIC TAPE PACKAGED 1mm PACKAGED 1mm | |
| | | | | | | sca | le χ (CAT.No.HFW_S-2STE9LF) | |
| (| | | | <u>MAINTA</u> MI da TI | 20095. | <u>-27</u> | dwg no sheet 1 of 1 size | |
| \bigcirc | | | engr (4. XA) chr (8. 4) | Vitala | 7009-5- | <u>e /</u> 28 | JSA 97531 A4 | |
| - | | 1 | appd J. G | <u>udams</u> | 2009-5- | | type Product Customer Drawing | |
| D | sheet index | revisior sheet | | | + | | Rev. A | כ |
| | SC-HFWS07 | | 7532 | I | 1 | | 2 | |
| THE REPORT OF THE PARTY OF THE | 105 III. A4 | | | | ' | | <u>ک</u> ۱۸۵۳-۲۳۶ | |

PDM: Rev:A



| PDM: | Rev:A |
|------|-------|
|------|-------|

| \bigcirc | CAT. N | 10. & DIN | IENSIONS | | | | | | | | | | |
|-------------------|-------------------------|--------------------|--------------------------------|----------------------|-------------------------------|----------|---------------------------------------|------------------|--|---|--|--|--|
| | (NOTE 3) | NO. OF CONTACTS | CAT. NO. | | DIMENSIONS (| | · · · · · · · · · · · · · · · · · · · | | CAT. NO. | | | | |
| | | (n) | | A ± 0.2 | B ± 0.2 | C± 0.2 | D ± 0.2 | E ± 0.2 | HFW (n) S - 2 STM LF | | | | |
| | * | 4 | HFW4S-2STMLF | 7 | 5.14 | 3 | | | | | | | |
| | | 5 | HFW5S-2STMLF | 8 | 6.14 | 4 | | | | | | | |
| | | 6 | HFW6S-2STMLF | 9 | 7.14 | 5 | | | SERIES | | | | |
| | | 7 | HFW7S-2STMLF | 10 | 8.14 | 6 | | | NO. OF CONTACTS | | | | |
| | | 8 | HFW8S-2STMLF | 11 | 9.14 | 7 | | | | | | | |
| А | * | 9 | HFW9S-2STMLF | 12 | 10.14 | 8 | 0.35 | 7.3 | STRAIGHT TYPE | A | | | |
| | * | 10 | HFW10S-2STMLF | 13 | 11.14 | 9 | 0.35 | 8.3 | | | | | |
| | | 11 | HFW11S-2STMLF | 14 | 12.14 | 10 | 1.35 | 7.3 | FOR FPC / FFC | | | | |
| | * | 12 | HFW12S-2STMLF | 15 | 13.14 | 11 | 1.35 | 8.3 | | | | | |
| | * | 13 | HFW13S-2STMLF | | 14.14 | 12 | 2.35 | 7.3 | FOR AUTOMATIC MOUNTING (SMT) | | | | |
| $\langle \rangle$ | * | 14 15 | HFW14S-2STMLF | 17 | 15.14 | 13 | 2.35 | 8.3 | | | | | |
| \bigcirc | * | | HFW15S-2STMLF | | 16.14 | 14 | 3.35 | 7.3 | PACKAGE STYLE | | | | |
| | * | 16 | HFW16S-2STM_LF | 19 | 17.14 | | 3.35 | 8.3 | LEAD FREE | | | | |
| | * | 17 | HFW17S-2STMLF | 20 | 18.14 | 16 | 4.35 | 7.3 | | | | | |
| | * | 18 19 | HFW18S-2STMLF HFW19S-2STMLF | 21 | 19.14 | 17 | 4.35 | 8.3 | | | | | |
| | | 20 | HFW20S-2STMLF | 22 23 | 20.14 | 18 19 | 5.35 5.35 | 8.3 | | | | | |
| _ | * | 20 | HFW21S-2STMLF | | 21.14 22.14 | 20 | 6.35 | 7.3 | NOTES | | | | |
| B | | 22 | HFW22S-2STMLF | | 23.14 | 20 | 6.35 | 8.3 | 1. THIS PRODUCT IS THE | В | | | |
| E | * | 23 | HFW23S-2STMLF | | 24.14 | 21 | 7.35 | 7.3 | CONNECTOR DSIGNED TO | | | | |
| FClconnect.com | * | 24 | HFW24S-2STMLF | | 25.14 | 23 | 7.35 | 8.3 | TERMINATE FPC/FFC AND COPES WITH AUTOMATIC | | | | |
| | * | 25 | HFW25S-2STMLF | | 26.14 | 24 | 8.35 | 7.3 | MOUNTING (SMT). | | | | |
| Lcon | * | 26 | HFW26S-2STMLF | | 27.14 | 25 | 8.35 | 8.3 | 2. SEE PART DRAWINGS FOR | | | | |
| FC | * | 27 | HFW27S-2STMLF | | 28.14 | 26 | 9.35 | 7.3 | DIMENSIONS A~E. | | | | |
| | * | 28 | HFW28S-2STMLF | | 29.14 | 27 | 9.35 | 8.3 | | | | | |
| \bigcirc | * | 29 | HFW29S-2STMLF | | 30.14 | 28 | 10.35 | 7.3 | 3. PLEASE CONSULT US IN CASE OF USING PARTS | | | | |
| | * | 30 | HFW30S-2STMLF | | 31.14 | 29 | 10.35 | 8.3 | WITH * MARK. | | | | |
| | * | 31 | HFW31S-2STMLF | 34 | 32.14 | 30 | 11.35 | 7.3 | | | | | |
| | | 32 | HFW32S-2STMLF | 35 | 33.14 | 31 | 11.35 | 8.3 | | | | | |
| C | * | 33 | HFW33S-2STMLF | 36 | 34.14 | 32 | 12.35 | 7.3 | | С | | | |
| | | | | | | | | | | | | | |
| FCI. | | | | | | | | | | | | | |
| Copyright FCI. | mat'l. c | ode | surface ISO 1302 | 58/10 | olerani ISO 406 ISO 110 | :e | proje | ction | product family 580F CODE | | | | |
| pyr | ltr ecn | no dr | date tolerances | unless | se speci | fied | $ $ \ominus | | title CAT NO. TABLE FOR | | | | |
| C | A J09- | 0204 M.Y | 2009-5-27 and es | | | | m | m | 1mm SPACING SMT CONNECTOR | | | | |
| | | | | near | | | scale | $\frac{1}{\chi}$ | (CAT.No.HFWS-2STMLF) | | | | |
| | | | dr M.YAH | HANNITA | 7087- | 5-27 | | /\ | dwg no sheet 1 of 1 size | | | | |
| \bigcirc | | | | MATTA | 2009- | ふり | F | | JSA 97533 🗛 | | | | |
| ヘノ | | | | <u>Withl</u> udaw | | -5-28 | | | type Product Customer Drawing | - | | | |
| | sheet | revision | | <u>ecce</u> eso | ns 2007 | -5-28 | | | Rev. | | | | |
| D | index | sheet | 1 | | | | | | A | D | | | |
| | SC-HFWSO7 J form: A4 | SA9/530 975 | 004 | | | 1 | | | 2 | | | | |

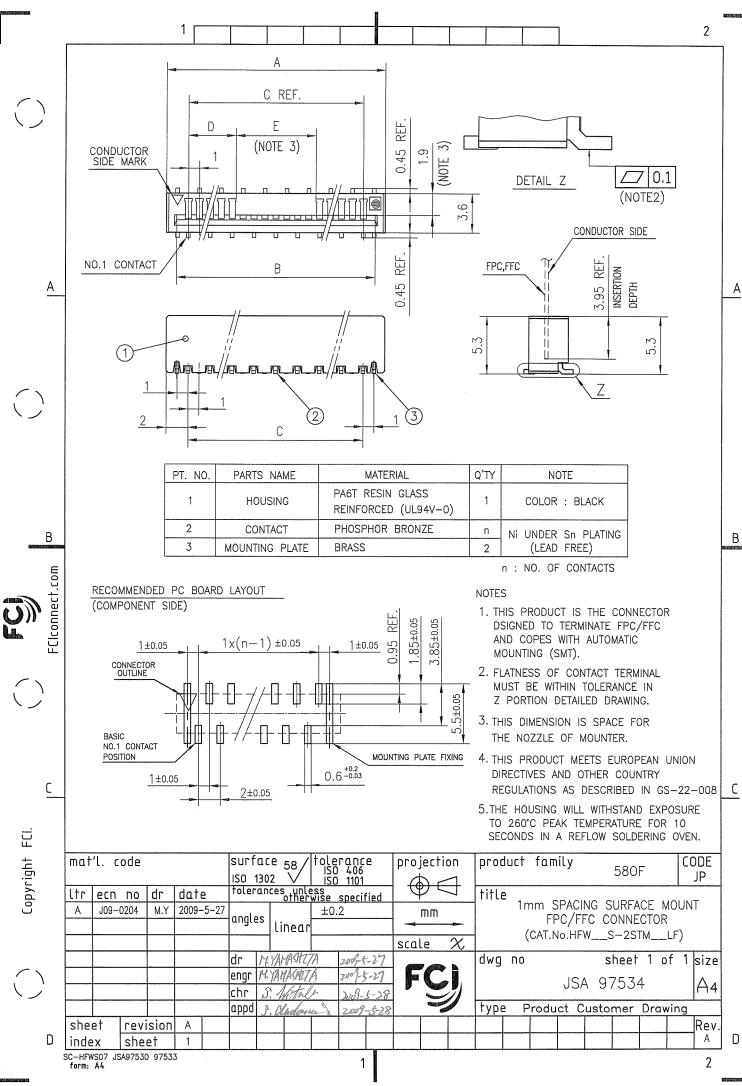
PDM: Rev:A

STATUS: **Released** Printed: May 28, 2009

2

1

Ć



PDM: Rev:A

Printed: May 28, 2009

STATUS: **Released**

| | | | 1 [] | | | | | | | | | | | | 2 | |
|------------|---------------------------------------|--------------|-----------|-----------------------|------------------------|-----------------------------|---------------|-----------|---------|-----------|------------------|--------|---------------------|-------|-----------|----------|
| | [| | | | I | | II. | | | | l | | | | _ | |
| | CAT. NO. & DIMENSIONS | | | | | | | | | | | | | | | |
| \bigcirc | | NO. OF | CAT. | DIMENSIONS (NOTE3) | | |] | | | | | | | | | |
| | (NOTE.4) | CONTACTS (n) | (NOTI | | F MAX. | G ± 0.3 | / ± 0.1 | CAT. N | 0. | HF۱ | W (n) | S – | 2 STM | E9 L | F | |
| | * | 4 | HFW4S-2 | STME9LF | 38.4 | 32 | 28.4 | - | | | $-\uparrow$ | T · | | | | |
| | | 5 | HFW5S-2 | STME9LF | 38.4 | 32 | 28.4 | | | | | | | | | |
| | | 6 | HFW6S-2 | STME9LF | 38.4 | 32 | 28.4 | SERIES | | | | | | | | |
| | | 7 | HFW7S-2 | STME9LF | 38.4 | 32 | 28.4 | NO. OF | CONTA | CTS | | | | | | |
| | | 8 | HFW8S-2 | STME9LF | 38.4 | 32 | 28.4 | STRAIGH | t type | | | | | | | |
| | * | 9 | HFW9S-2 | STME9LF | 38.4 | 32 | 28.4 | - | | | | | | | | |
| <u>A</u> | * | 10 | HFW10S- | 2STME9LF | 38.4 | 32 | 28.4 | FOR FP | 5 / FF | ·C | | | | | - | <u> </u> |
| | | 11 | HFW11S- | 2STME9LF | 38.4 | 32 | 28.4 | FOR AUT | | | | SMT) — | | | | |
| | * | 12 | HFW12S- | 2STME9LF | 38.4 | 32 | 28.4 | | | | PLATE | | | | | |
| | * | 13 | HFW13S- | 2STME9LF | 38.4 | 32 | 28.4 | PACKAGE | e styli | - | | | | | | |
| | * | 14 | HFW14S- | 2STME9LF | 38.4 | 32 | 28.4 | LEAD FR | REE | | | | | | I | |
| () | * | 15 | HFW15S- | 2STME9LF | 38.4 | 32 | 28.4 |] | | | | | | | | |
| | * | 16 | HFW16S- | 2STME9LF | 38.4 | 32 | 28.4 |] | | | | | | | | |
| | * | 17 | HFW17S- | 2STME9LF | 50.4 | 44 | 40.4 | NOTES | | | | | | | | |
| | * | 18 | HFW18S- | 2STME9LF | 50.4 | 44 | 40.4 |] 1. THIS | PRO | DUCT | IS TH | HE CO | NNECTO | R | | |
| | * | 19 | HFW19S- | 2STME9LF | 50.4 | 44 | 40.4 | DESI | | TO | TERMIN ITH AL | VATE F | PC/FF | 2 | | |
| | | 20 | HFW20S- | 2STME9LF | 50.4 | 44 | 40.4 | | INTING | | | JIOMAI | | | | |
| B | * | 21 | HFW21S-2 | 2STME9LF | 50.4 | 44 | 40.4 | | CAT | , u oc | | | | | | В |
| | | 22 | HFW22S-2 | 2STME9LF | 50.4 | 44 | 40.4 | 2. THIS | | | PACKA | | E2 | | 12.755 | |
| EOD. | * | 23 | HFW23S- | 2STME9LF | 50.4 | . 44 | 40.4 | CON | NECTO | DR. | | | | | | |
| ect | * | 24 | HFW24S- | 2STME9LF | 50.4 | 44 | 40.4 | 3. SEE | PART | DRA | WINGS | FOR | | | | |
| FCIconnect | * | 25 | HFW25S-2 | 2STME9LF | 50.4 | 44 | 40.4 | DIME | ENSIO | NS Fr | ~H. | | | | | |
| FCI | * | 26 | HFW26S-2 | 2STME9LF | 50.4 | 44 | 40.4 | 4. PLEA | ASE C | ONSL | JLT US | S IN C | ASE OF | - | | |
| | * | 27 | HFW27S-2 | 2STME9LF | 50.4 | 44 | 40.4 | USIN | IG PA | RTS | WITH * | * MAR | Κ. | | | |
| \bigcirc | * | 28 | HFW28S-2 | 2STME9LF | 50.4 | 44 | 40.4 | | | | | | | | | |
| | * | 29 | HFW29S-2 | 2STME9LF | 62.4 | 56 | 52.4 | | | | | | | | | |
| | * | 30 | HFW30S-2 | 2STME9LF | 62.4 | 56 | 52.4 | | | | | | | | | |
| | * | 31 | HFW31S-2 | 2STME9LF | 62.4 | 56 | 52.4 | | | | | | | | | |
| С | | 32 | HFW32S-2 | | | 56 | 52.4 | | | | | | | | | c |
| <u> </u> | * | 33 | HFW33S-2 | 2STME9LF | 62.4 | 56 | 52.4 | | | | | | | | | <u> </u> |
| FCI. | | | | | | | | | | | | | | | | |
| Copyright | mat'l. c | ode | | surface (ISO 1302 | × / I I2 | erance 50 406 50 1101 | pro | jection | prod | uct f | amily | | 580F | | DE P | |
| руг | ltr ecn | no dr | date | tolerances | unless otherwise | specifie | | ₽€ | title | | | | ******** | | | |
| Co | A J09- | 0204 M.Y | 2009-5-27 | anales | | | | mm | 1 | | | | R PLASTI ACING S | | | |
| | | ***** | | | near | | sca | le X | | | | | ACING S S-2STME | | NIN. | |
| | | | | dr M.YA | MASHETA | 2008-5- | 27 | | dwg | · · · · · | | | neet 1 | · · · | size | |
| \bigcirc | | | | | YASYITA | 7069-5-; | 27 | C) | | | JS | A 97 | 535 | | A4 | |
| ヽノ | · · · · · · · · · · · · · · · · · · · | | | | <u>hAtrle</u> udani | 2009-5- | 28 | IJ | type | Pre | | | ner Dro | | | |
| | sheet | revisior | | -pr- J. Ch | <u>næern</u> | 0001-5 | | | | | | | | | Rev. | |
| D | index | sheet | 1 | | | | | | | | | | | | | D |
| | SC—HFWSO7 J form: A4 | ISA97530 9 | 000 | | | 1 | | | | | | | | | 2 | |

