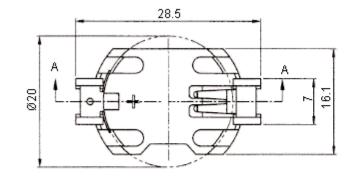
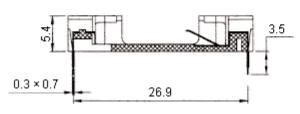
multicomp	PART NO.	REVISIONS								
	CH005-2032LF	ECN #	REV	DESCRIPTION	DRAWN	DATE	CHECKD	DATE	APPRVD	DATE
		-	А	RELEASED	Asha	26/11/11	Veena	26/11/11		10/12/11



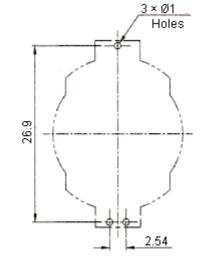


Section A-A

General Tolerance					
Dimension : 0	±0.3				
0	±0.2				
Angle : ±3° 0	±0.1				

Part Number Table

Description	Part Number			
Battery Holder, DIP, 20 mm	CH005-2032LF			



PCB Mounting Layout

Dimensions : Millimetres

Specifications:

Material:

Housing Contact

Current rating Voltage rating Contact resistance Insulation resistance Temperature range Humidity



- : PBT black colour
- : Stainless steel # 301, 0.3 mm thick Tin plated over nickel
- : 3 A ac / dc
- : 500 V ac / dc
- : 100 m Ω
- : 100 MΩ
- : -55°C to +85°C
- : 40°C and 90 95% RH for 96 hrs

www.element14.com

www.farnell.com

www.newark.com

licence is granted for the use of it other than for information purposes in connection with the products to which it relates. No licence of any intellectual property rights is granted. The Information is subject to change without notice and replaces all data sheets previously sup- plied. The Information supplied is believed to be accurate but the Group assumes no responsibility for its accuracy or completeness, any error in or omission from it or for any use made of it. Users of this data sheet should check for themselves the Information and the suitability of the products for their purpose and not make any assumptions based on information included or omitted. Liability for loss or damage resulting from any reliance on	TOLERANCES:	DRAWN BY:	DATE:	DRAWING TITLE:				
	UNLESS OTHERWISE	Asha	26/11/11	Battery Holder				
	SPECIFIED, DIMENSIONS ARE FOR REFERENCE PURPOSES ONLY.	CHECKED BY:	DATE:	SIZE DWG NO.		ELECTRONIC FILE	REV A	
		Veena	26/11/11	Δ	M10002765	CH 005-2032LF_DWG		
		APPROVED BY:	DATE:					
			10/12/11	SCALE: NTS	U.O.M.: mm	SHEET: 1 OF	1	