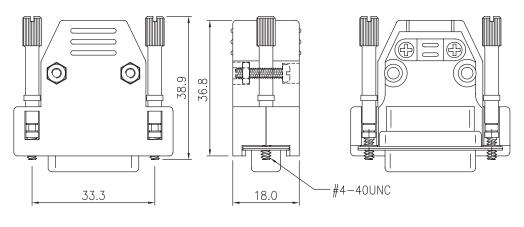
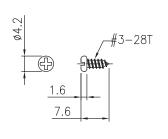


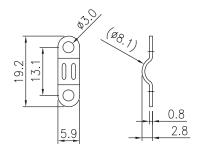
PART NO.

## MCD8A15FC-KIT

REVISIONS								
ECN#	REV	DESCRIPTION	DRAWN	DATE	CHECKD	DATE	APPRVD	DATE
-	1.0	RELEASED	AB	16/05/12	ER	16/05/12	ER	16/05/12

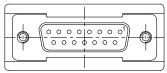


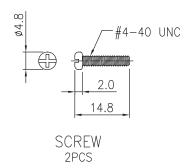


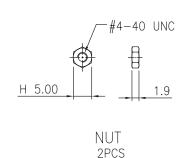


SELF TAPPING SCREW 2PCS

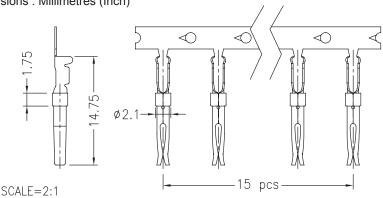
CABLE CLAMP







## Dimensions: Millimetres (Inch)



## **Part Number Table**

Description	Part Number
D Sub Connector Kit, 15 Position, Receptac	le MCD8A15FC-KIT

www.element14.com www.farnell.com www.newark.com

**REV** 

1.0

Important Notice: This data sheet and its contents (the "Information") belong to the members of the Premier Farnell group of companies (the "Group") or are licensed to it. No licence is granted for the use of it other than for information purposes in connection with the products to which it relates. No licence of any intellectual property rights is granted. The Information is subject to change without notice and replaces all data sheets previously supplied. The Information supplied is believed to be accurate but the Group assumes no responsibility for its accuracy or completeness, any error in or omission from it or for any use made of it. Users of this data sheet should check for themselves the Information and the suitability of the products for their purpose and not make any assumptions based on information included or omitted. Liability for loss or damage resulting from any reliance on the Information or use of it (including liability resulting from negligence or where the Group was aware of the possibility of such loss or damage arising) is excluded. This will not operate to limit or restrict the Group's liability for death or personal injury resulting from its negligence. Multicomp is the registered trademank of the Group. © Premier Farnell ple 2012.

TOLERANCES:

UNLESS OTHERWISE SPECIFIED, DIMENSIONS ARE FOR REFERENCE PURPOSES ONLY.

	DRAWN BY:	DATE:		
	AB	16/05/12		
	CHECKED BY:	DATE:		
	ER	16/05/12		
	APPROVED BY:	DATE:		
	ER	16/05/12		

DRAWING TITLE:

D Sub Connector Kit, 15 Position, Receptacle

SIZE DWG NO. ELECTRONIC FILE

A4 MCD8A15FC-KIT-01 MCD8A15FC-KIT-1

SCALE: NTS U.O.M.: mm (inch)

n (inch) | SHEET: 1 of 1