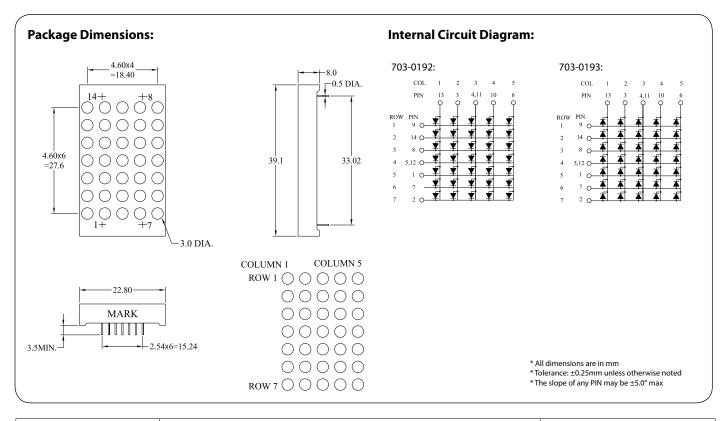
1.2" (30.42mm) 5 x 7 Dot Matrix Display







Ant Part No.	LEC	Face Colour		
	Material	Emitting Colour	Surface	Segments
703-0192	GaP / GaP	Green	Grey	White
703-0193	GaP / GaP	Green	Grey	White

Important Notice: This data sheet and its contents (the "Information") belong to the members of the Premier Farnell group of companies (the "Group") or are licensed to it. No licence is granted for the use of it other than for information purposes in connection with the products to which it relates. No licence of any intellectual property rights is granted. The Information is subject to change without notice and replaces all data sheets previously supplied. The Information supplied is believed to be accurate but the Group assumes no responsibility for its accuracy or completeness, any error in or omission from it or for any use made of it. Users of this data sheet should check for themselves the Information and the suitability of the products for their purpose and not make any assumptions based on information included or omitted. Liability for loss or damage resulting from any reliance on the Information or use of it (including liability resulting from negligence or where the Group was aware of the possibility of such loss or damage arising) is excluded. This will not operate to limit or restrict the Group's liability for death or personal injury resulting from its negligence. Multicomp is the registered trademark of the Group. © Premier Farnell plc 2011.



1.2" (30.42mm) 5 x 7 Dot Matrix Display





Absolute Maximum Ratings at Ta=25°C:

Parameter	Symbol	Rating	Unit	
Power Dissipation - Per Dot	PD	78	mW	
Pulse Current (1/10 Duty Cycle, 0.1ms Pulse Width) - Per Chip	IFP	100	mA	
Forward Current - Per Chip	lF	30	mA	
Reverse (Leakage) Current - Per Chip	lr	100	uA	
Reverse Voltage - Per Chip	V R	5	V	
Operating Temperature Range	Topr.	-25 to +85	℃	
Storage Temperature Range	Tstg.	-40 to +100	° C	
Soldering Temperature	Tsol.	Dip Soldering: 260°C for 5sec. Hand Soldering: 350°C for 3sec.		

Electrical & Optical Characteristics:

Parameter	Symbol	Condition	Min.	Тур.	Max.	Unit
Luminous Intensity (Per Dot)	lv	If=10mA/Dot	1.15	2.9		mcd
Forward Current	Vf	If=20mA/Dot		2.1	2.6	V
Peak Wavelength	λр	If=20mA/Dot		567		nm
Dominant Wavelength	λd	If=20mA/Dot		572		nm
Reverse Current - Per Chip (Leakage Current - Per Chip)	lr	Vr=5V			100	μΑ
Spectrum Line Halfwidth	Δλ	If=20mA/Dot		30		nm
Response Time	Т			250		ns

Note: Customer's special requirements are also welcome

Important Notice: This data sheet and its contents (the "Information") belong to the members of the Premier Farnell group of companies (the "Group") or are licensed to it. No licence is granted for the use of it other than for information purposes in connection with the products to which it relates. No licence of any intellectual property rights is granted. The Information is subject to change without notice and replaces all data sheets previously supplied. The Information supplied is believed to be accurate but the Group assumes no responsibility for its accuracy or completeness, any error in or omission from it or for any use made of it. Users of this data sheet should check for themselves the Information and the suitability of the products for their purpose and not make any assumptions based on information included or omitted. Liability for loss or damage resulting from any reliance on the Information or use of it (including liability resulting from negligence or where the Group was aware of the possibility of such loss or damage arising) is excluded. This will not operate to limit or restrict the Group's liability for death or personal injury resulting from its negligence. Multicomp is the registered trademark of the Group. © Premier Farnell plc 2011.



1.2" (30.42mm) 5 x 7 Dot Matrix **Display**



Typical Electrical & Optical Characteristics Curves:

(25°C Ambient temperature unless otherwise noted)



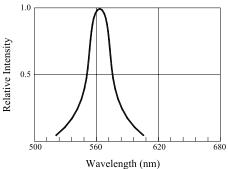


Fig.1 RELATIVE INTENSITY VS. WAVELENGTH

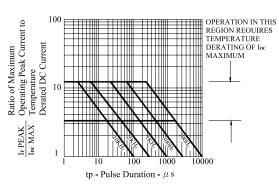
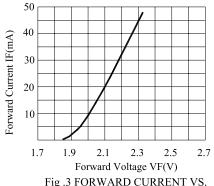
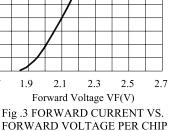
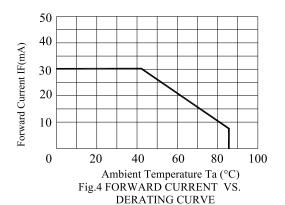


Fig.2 MAXIMUM TOLERABLE PEAK CURRENT VS. PULSE DURATION







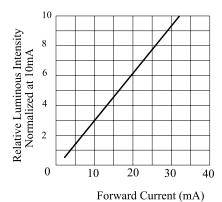
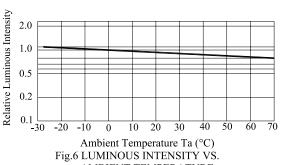


Fig.5 RELATIVE LUMINOUS INTENSITY VS. FORWARD CURRENT



AMBIENT TEMPERATURE

Important Notice: This data sheet and its contents (the "Information") belong to the members of the Premier Farnell group of companies (the "Group") or are licensed to it. No licence is granted for the use of it other than for information purposes in connection with the products to which it relates. No licence of any intellectual property rights is granted. The Information is subject to change without notice and replaces all data sheets previously supplied. The Information supplied is believed to be accurate but the Group assumes no responsibility for its accuracy or completeness, any error in or omission from it or for any use made of it. Users of this data sheet should check for themselves the Information and the suitability of the products for their purpose and not make any assumptions based on information included or omitted. Liability for loss or damage resulting from any reliance on the Information or use of it (including liability resulting from negligence or where the Group was aware of the possibility of such loss or damage arising) is excluded. This will not operate to limit or restrict the Group's liability for death or personal injury resulting from its negligence. Multicomp is the registered trademark of the Group. © Premier Farnell plc 2011.



