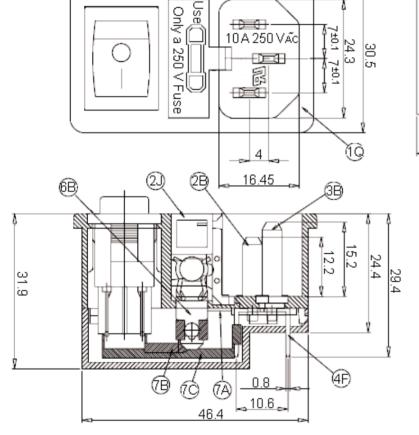

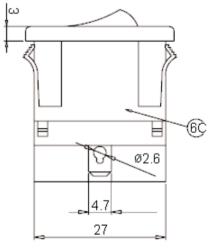
IEC Inlet with Fuse Holder











Dimensions: Millimetres

Specifications:

Rating : 10 A 250 V ac Withstand Voltage : 2,000 V ac / minute

Insulation Resistance : More than 100 M Ω at 500 V dc

Maximum Operating Temperature : -25°C to +85°C

www.element14.com www.farnell.com www.newark.com



IEC Inlet with Fuse Holder



Specification Table

Number	Description	Material		Finish
11	Body	Nylon66	94V-2	-
1J	Fuse Cover			
2B	Edge Terminal	Bsp1-1 / 2H	t = 2	Nickel Plated
3B	Centre Terminal			
4F	Connection Terminal		t = 0.8	Tin Plated
6B	Fuse Holder			
6C	Fuse Holder (Short)		t = 0.5	
7A	Connector		t = 0.6	Nickel Plated
7B			t = 0.4	
7C				

Part Number Table

Description	Part Number	
Inlet, IEC DPST with Fuse Holder	JR-101-1-FRSG-02	

Important Notice: This data sheet and its contents (the "Information") belong to the members of the Premier Farnell group of companies (the "Group") or are licensed to it. No licence is granted for the use of it other than for information purposes in connection with the products to which it relates. No licence of any intellectual property rights is granted. The Information is subject to change without notice and replaces all data sheets previously supplied. The Information supplied is believed to be accurate but the Group assumes no responsibility for its accuracy or completeness, any error in or omission from it or for any use made of it. Users of this data sheet should check for themselves the Information and the suitability of the products for their purpose and not make any assumptions based on information included or omitted. Liability for loss or damage resulting from any reliance on the Information or use of it (including liability resulting from negligence or where the Group was aware of the possibility of such loss or damage arising) is excluded. This will not operate to limit or restrict the Group's liability for death or personal injury resulting from its negligence. Multicomp is the registered trademark of the Group. © Premier Farnell plc 2012.

Page <2>

