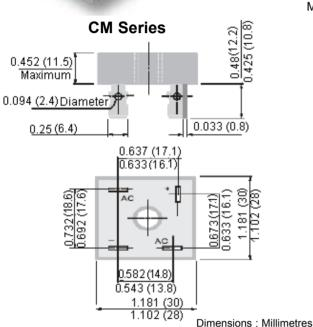
Single Phase Bridge Rectifiers

CM5000 Series







Features:

- Metal case for maximum heat dissipation
- Surge overload ratings to 400 amperes

Mechanical Data:

Case : Metal

Terminals : Plated 25 inches Faston

Mounting position : Any

Maximum Ratings and Electrical Characteristics:

Ratings at 25°C ambient temperature unless otherwise specified. Single phase, half wave, 60 Hz, resistive or inductive load For capacitive load, derate current by 20%

Parameter	CM5000	CM5002	CM5006	CM50010	Unit	
Maximum recurrent peak reverse voltage	50	200	600	1,000	1,000 700 V 1,000	
Maximum RMS bridge input voltage	35	140	420	700		
Maximum DC blocking voltage	50	200	600	1,000		
Maximum average forward current T _A = 55°C		50			Α	
Non-repetitive peak forward surge current, rated load		400				
Maximum forward voltage per bridge element specified current at 25 A		1.2			V	
aximum reverse current at rated DC blocking voltage per element 10					μΑ	
I ² t rating for fusing (t <8.35 ms)		664			A ² S	
Typical thermal resistance (Figure 3) RθJC	2.5				°C / W	
Operating temperature range T _J			20			
Storage temperature range T _A		55 to +150			°C	

www.element14.com www.farnell.com www.newark.com



Single Phase Bridge Rectifiers

CM5000 Series



Rating and Characteristic Curves

Figure 1 Output Current VS. Case Temperature Resistive Or Inductive Load T_J = 150°C

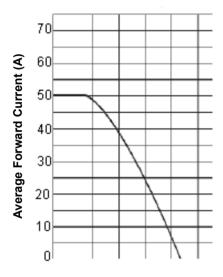


Figure 3 Output Current VS. Ambient Temperature Resistive or Inductive Load Bridge Mounted on 8 × 8 inches Aluminium Plate 25 inches Thick

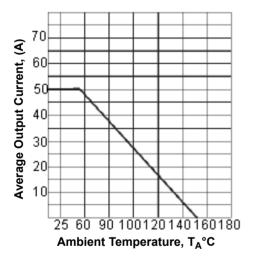


Figure 2 Typical Instantaneous Forward Characteristics at T₁ = 25°C

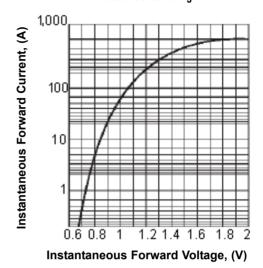
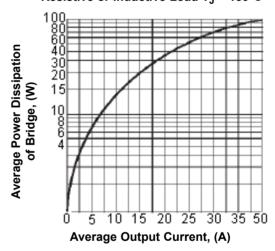


Figure 4 Power Dissipation VS. Average Output Current Resistive or Inductive Load T_J = 150°C



Specification Table

Current Rating (A)	VRRM (V)	Maximum AC Input Voltage (V)	Part Number	
50	50	35	CM5000	
	200	140	CM5002	
	600	420	CM5006	
	1,000	800	CM50010	

Important Notice: This data sheet and its contents (the "Information") belong to the members of the Premier Farnell group of companies (the "Group") or are licensed to it. No licence is granted for the use of it other than for information purposes in connection with the products to which it relates. No licence of any intellectual property rights is granted. The Information is subject to change without notice and replaces all data sheets previously supplied. The Information supplied is believed to be accurate but the Group assumes no responsibility for its accuracy or completeness, any error in or omission from it or for any use made of it. Users of this data sheet should check for themselves the Information and the suitability of the products for their purpose and not make any assumptions based on information included or omitted. Liability for loss or damage resulting from any reliance on the Information or use of it (including liability resulting from negligence or where the Group was aware of the possibility of such loss or damage arising) is excluded. This will not operate to limit or restrict the Group's liability for death or personal injury resulting from its negligence. Multicomp is the registered trademark of the Group. © Premier Farnell plc 2012.



