

Capsule Thyristor

Line Thyristor

SKT 760

Features

- Hermetic metal case with ceramic insulator
- Capsule package for double sided cooling
- Shallow design with single sided cooling
- · International standard case
- Off-state and reverse voltages up to 1800 V
- · Amplifying gate

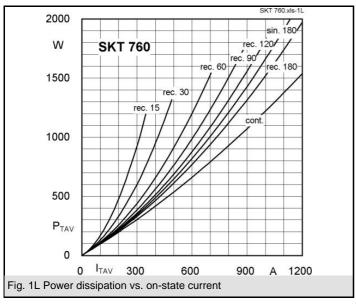
Typical Applications*

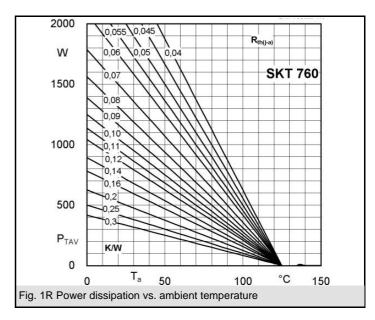
- DC motor control (e. g. for machine tools)
- Controlled rectifiers
 (e. g. for battery charging)
- AC controllers
 - (e. g. for temperature control)
- Recommended snubber network e. g. for $V_{VRMS} \le 400 \text{ V}$: R = 33 Ω /32 W, C = 1 μ F

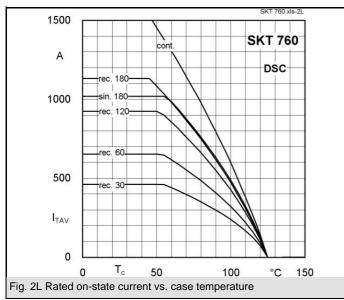
V _{RSM}	V_{RRM}, V_{DRM}	I _{TRMS} = 1600 A (maximum value for continuous operation)		
V	V	I_{TAV} = 760 A (sin. 180; DSC; T_c = 80 °C)		
900	800	SKT 760/08D		
1300	1200	SKT 760/12E		
1500	1400	SKT 760/14E		
1700	1600	SKT 760/16E		
1900	1800	SKT 760/18E		

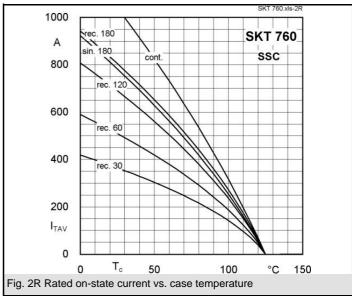
Symbol	Conditions	Values	Units
	sin. 180; T _c = 100 (85) °C;	488 (696)	A
I _{TAV} I _D	2 x P8/180; T _a = 45 °C; B2 / B6	440 / 620	A
ח.	2 x P8/180 F; T _a = 35 °C; B2 / B6	1200 /1700	Α
I _{RMS}	2 x P8/180; T _a = 45 °C; W1C	480	Α
I _{TSM}	T _{vi} = 25 °C; 10 ms	15000	Α
TOW	$T_{vi}^{yj} = 125 ^{\circ}\text{C}; 10 \text{ms}$	13000	Α
i²t	T _{vi} = 25 °C; 8,3 10 ms	1125000	A²s
	T _{vj} = 125 °C; 8,3 10 ms	845000	A²s
V _T	T _{vi} = 25 °C; I _T = 2400 A	max. 1,65	V
$V_{T(TO)}$	T _{vi} = 125 °C	max. 0,92	V
r _T	T _{vj} = 125 °C	max. 0,3	$m\Omega$
I _{DD} ; I _{RD}	$T_{vj} = 125 ^{\circ}C; V_{RD} = V_{RRM}; V_{DD} = V_{DRM}$	max. 90	mA
t _{gd}	$T_{vj} = 25 ^{\circ}\text{C}; I_{G} = 1 \text{A}; di_{G}/dt = 1 \text{A/}\mu\text{s}$	1	μs
t _{gr}	$V_{\rm D} = 0.67 * V_{\rm DRM}$	2	μs
(di/dt) _{cr}	T _{vi} = 125 °C	max. 125	A/µs
(dv/dt) _{cr}	T _{vj} = 125 °C ; SKTD / SKTE	max. 500 / 1000	V/µs
t _q	$T_{vj} = 125 ^{\circ}\text{C}$,	100 200	μs
I _H	T_{vj} = 25 °C; typ. / max.	150 / 500	mA
IL	T_{vj} = 25 °C; typ. / max.	500 / 2000	mA
V_{GT}	T_{vj} = 25 °C; d.c.	min. 3	V
I _{GT}	$T_{vj}^{2} = 25 ^{\circ}C; d.c.$	min. 200	mA
V_{GD}	$T_{vj} = 125 ^{\circ}\text{C}; \text{d.c.}$	max. 0,25	V
I_{GD}	T_{vj} = 125 °C; d.c.	max. 10	mA
$R_{th(j-c)}$	cont.; DSC	0,038	K/W
R _{th(j-c)}	sin. 180; DSC / SSC	0,04 / 0,082	K/W
R _{th(j-c)}	rec. 120; DSC / SSC	0,045 / 0,093	K/W
R _{th(c-s)}	DSC / SSC	0,007 / 0,014	K/W
T_{vj}		- 40 + 125	°C
T_{stg}		- 40 + 130	°C
V _{isol}		-	V~
F	mounting force	10 13	kN
а			m/s²
m	approx.	240	g
Case		B 10	

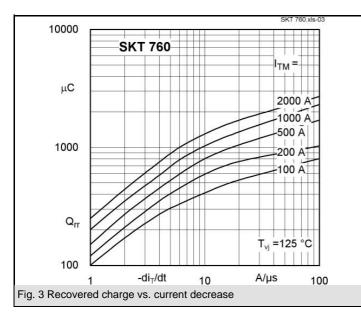


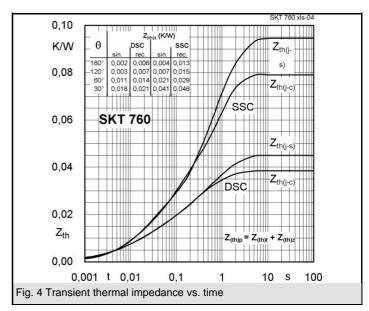




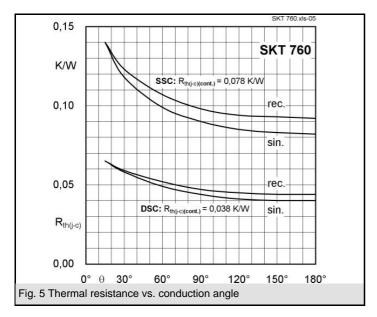


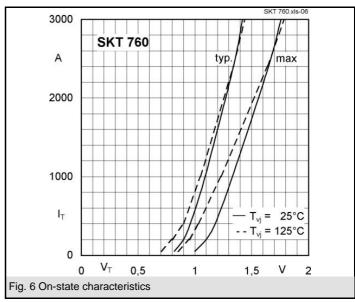


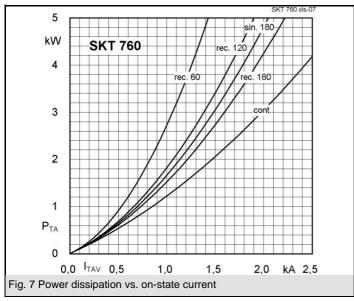


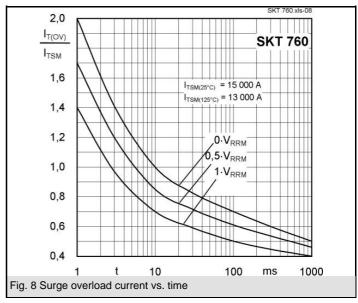


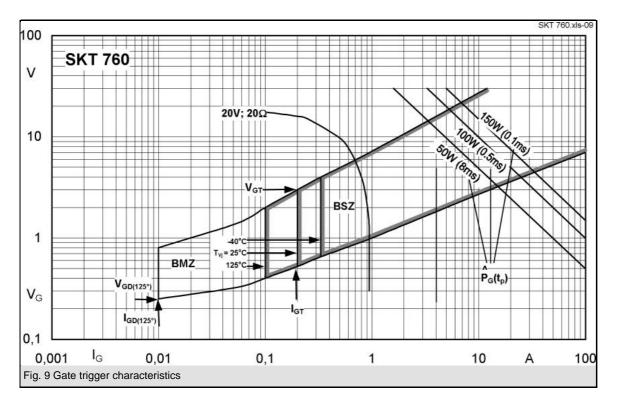
SKT 760

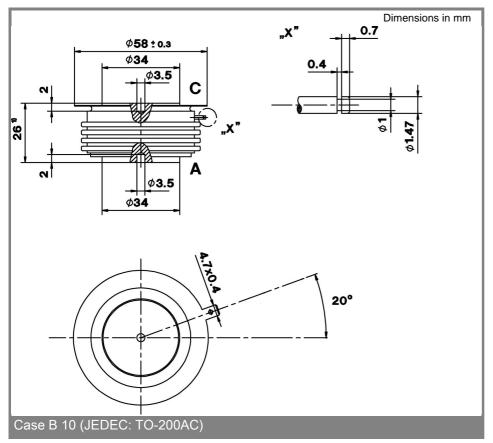


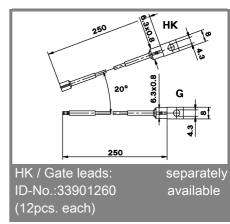












4 16-02-2009 MAY © by SEMIKRON

^{*} The specifications of our components may not be considered as an assurance of component characteristics. Components have to be tested for the respective application. Adjustments may be necessary. The use of SEMIKRON products in life support appliances and systems is subject to prior specification and written approval by SEMIKRON. We therefore strongly recommend prior consultation of our personal.