
The product information in this catalog is for reference only. Please request the Engineering Drawing for the most current and accurate design information. All non-RoHS produces have been discontinued, or will be discontinued soon. Please check the products status on the Hirose website RoHS search at www.hirose-connectors.com, or contact your Hirose sales representative.

## Micro-USB connectors meeting requirements of USB 2.0 Standard

ZX Series





#### Overview

Extremely small high reliability connectors complying with physical, electrical and environmental requirements of Micro-USB standard (USB 2.0).

Receptacles and plugs are available in a wide variety of mounting and termination configurations, permitting their use in various applications.

#### Features

#### 1. Size reduction

Compared with the standard Mini-B connectors, the size of ZX connectors is reduced by approximately 60% while still allowing a high-speed data transfer of 480 Mbps, specified in USB 2.0.

#### 2. Receptacle styles

Two interface configurations: Micro-B and Micro-AB in standard, mid-mount and reverse mounting styles. SMT and through-hole (shell) PC board terminations

#### 3. Plug styles

Corresponding to the receptacle styles, two interface configurations: Micro-B and Micro-A, with direct wire or PCB wire soldering. Several plug styles can be used for data transmission, earphone or charging applications.

#### 4. High durability

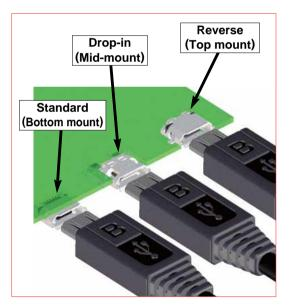
Unique contact and lock configuration assures high durability while maintaining easy insertion / disconnection. Fully mated condition (when mated with corresponding HRS connector) is confirmed by a definite tactile sensation

#### 5. RoHS compliant

All components and materials comply with the requirements of EU directive 20/95/EC

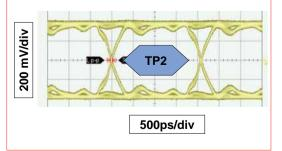
## Applications

Mobile phones, PDA, portable music players, digital cameras, digital camcorders and other applications requiring high reliability Micro-B interface connectors.



#### USB 2.0 Hi-Speed (480 Mbps)

Eye pattern measurement results: Measured with USB 2.0 cable 2.4 m long



The product information in this catalog is for reference only. Please request the Engineering Drawing for the most current and accurate design information. All non-Rolls of sectors we have have been and the discontinued and request the engineering of the Hings website Rolls search at www.hirose-connectors.com, or contact your Hirose sales representative.

## Specifications

Ratings	Current	rating	1 A (per contact) or 1.8 A (contacts No. 1 and 5) and 0.5 A (contacts No. 2, 3, and 4)		Voltage rating erating temperature range torage temperature range	30 V AC -30°C to +85 °C -30 °C to +85°C	
Item			Specification		Conditions		
1. Contact resistance		30 mû	30 mΩ max.		100 mA		
2. Withstanding voltage		No flashover or insulation breakdown			100 V AC / 1 minute		
3. Capacitance		2 pF r	2 pF max.		2 pF max. Between adjacent contacts at 1,000 Hz (AC voltag		1,000 Hz (AC voltage)
4. Durability		Contact resistance: Rise from initial value of 10 mΩ max.		alue of 10 mΩ max. 10,000 cycles			
5. Total insertion/remove	emoval force Insertion force: 35 N max., Removal force: 8		ion force: 35 N max., Removal force: 8 N n	nin.	Mated with corresponding con	nector	

## Materials

#### Receptacles

Part	Material	Finish	Remarks
Insulator	LCP	Micro-B: Black, Micro-AB: Gray	UL94V-0
Contacts	Copper alloy	Selective gold plated	
Shell	Stainless steel	Tin alloy plating	

#### Plugs

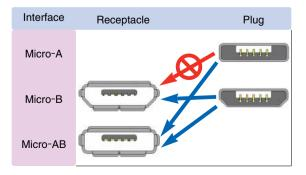
Part	Material	Finish	Remarks
Insulator	Synthetic resin	Micro-A: White, Micro-B: Black	UL94V-0
Contacts	Copper alloy	Selective gold plated	
Lock spring	Stainless steel		
Shell	Stainless steel	Nickel plated or unfinished	

## **Ordering information**

Receptacles

ZX	62	RD	-	В	-	5	Ρ	*	8
1	2	3		4		6	6	7	8
●Plugs	5								
ZX	40	- B	-	5	S	*	< -	U	NIT
0	2	4		6	6	7			9
ZX	40	- B	-	S	LD	A			
1	2	4			9				

## Product Styles Table



Series name		ZX
2 Termination style		10's: Right-angle PCB wire, SMT
-		20's: Straight, PCB wire
		40's: Direct wire
		60's: Right-angle, PCB wire
		80's: Cradle SMT
8 Board mounting style	Blank	Standard (Bottom mount)
(Receptacles)	D	Standard (Bottom mount) through hole
	R	Reverse (Top mount)
	RD	Reverse (Top mount) through hole
-	М	Drop-in (Mid-mount)
4 Mating side configuration	A	Micro-A
	В	Micro-B
	AB	Micro-AB
Oumber of contacts		5
6 Contact type	Р	Receptacle- Male
	S	Plug – Female
🕖 Serial No.		
8 Shell termination style –	Blank	SMT
Receptacles	8	Through hole (solder tab length: 0.8mm)
Ocmponents-plugs	UNIT	Assembly (Insulator/contact/lock)
	SLD*	Cover (Note 1)

Note 1: Classifiers such as A, B, and C are entered for \*.

The product information in this catalog is for reference only. Please request the Engineering Drawing for the most current and accurate design information. All non-RoHS products have been discontinued, or will be discontinued soon. Please check the product 2x3356 methe Hintscrebs Bold Spenchetorys hieretorys hieretorys hieretorys hieretory by Brendson and a current and accurate design information.

## Configurations


	Mating side configuration	Application	Mounting, termination styles/wire attachment	Part Number	3D Image	Page
			SMT	ZX62-B-5PA		4
	Micro-B	Standard SMT + DIP		ZX62D-B-5P8		4
S		Reverse	SMT	ZX62R-B-5P		5
tacles		Drop-in	SMT	ZX62M-B-5P		5
Recep			SMT	ZX62-AB-5PA		6
Ľ	Misus AD	Standard	SMT + DIP	ZX62D-AB-5P8		6
	Micro-AB	Damage	SMT	ZX62R-AB-5P		7
		Reverse SMT + DIP		ZX62RD-AB-5P8		7
			Direct wire soldering	Assembly (insulator/contacts/lock):ZX40-B-5S-UNIT(12) Cover-top :ZX40-B-SLDA Cover-bottom :ZX40-SLDB	j 📖	9 and 10
		Data	PCB wire soldering (right angle, through hole)	Assembly (insulator/contacts/lock) :ZX10-B-5S-UNIT(12) Cover-top :ZX10-B-SLDA Cover-bottom :ZX10-SLDB(3.3)	<i>i</i> 4	11 and 12
n g s	Micro-B	Earphone	PCB wire soldering (straight, through hole)	Assembly (insulator/contacts/lock) :ZX20-B-5S-UNIT(12) Cover :ZX20-B-SLDC		13
ΡΙΓ		Charging	PCB wire soldering (SMT)	Assembly (insulator/contacts/lock) :ZX64-B-5S-UNIT(14) Cover-top :ZX64-B-SLDA Cover- bottom :ZX64-SLDB	<i>J</i>	14 and 15
		Charging Earphone	PCB wire soldering (SMT)	Assembly (insulator/contacts/lock) :ZX64-B-5S-UNIT(14) Cover :ZX64-B-SLDC	St	14 and 16
	Micro-A	Data	Direct wire soldering	Assembly (insulator/contacts/lock) :ZX40-A-5S-UNIT Cover-top :ZX40-A-SLDA Cover- bottom :ZX40-SLDB		17 and 18
dles	Micro-B	Cradle	SMT +	ZX80-B-5S	With lock	19
Cra			DIP	ZX80-B-5SA	Without lock	19

Note: 1. Part numbers in the Plugs section of the above table list the Assembly (insulator/contacts/locks) and the corresponding Shields/Covers. Note: 2. Optional Printed Circuit boards for the Plugs are shown for reference only. Not supplied with applicable connectors. Note: 3. The color of the insulators body in the Assembly (insulator/contacts/lock) shown in the 3D Image column above is blue for clarity. Refer to the Materials (Page 2) for correct colors.

The product information in this catalog is for reference only. Please request the Engineering Drawing for the most current and accurate design information. All non-Roh & search at www.hirose-connectors.com, or contact your Hirose sales representative.

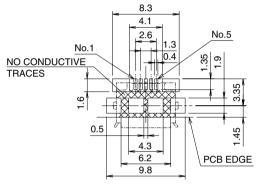
## Receptacles

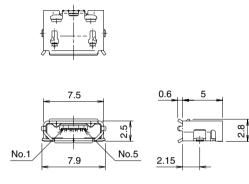
●Micro B - Standard (Bottom mount), Shell SMT



Part Number	CL No.	Packaging	RoHS
ZX62-B-5PA	242-0033-8	2,000 pieces per reel	YES

## Recommended PCB mounting pattern

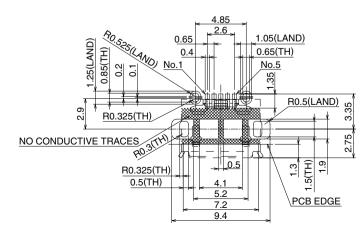




#### Micro B - Standard (Bottom mount), Shell through hole

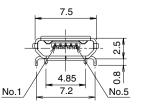
# Part NumberCL No.PackagingRoHSZX62D-B-5P8242-0034-02,000 pieces per reelYES

## Recommended PCB mounting pattern



 $_4$  HS






0.6	5	
7	<u>[ ]</u>	
_0		8
4	<u>┥─┟┰</u> ╈┰┟┸┣ <u>╼╢</u> ──	
2.15	2.9	

The product information in this catalog is for reference only. Please request the Engineering Drawing for the most current and accurate design information. All non-RoHS products have been discontinued, or will be discontinued soon. Please check the product 2xates on the Hinse website Bold Search at www.biogsa.competings.competing

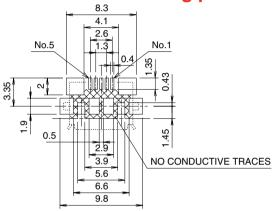
## Receptacles

#### Micro B - Reverse (Top mount) Shell SMT

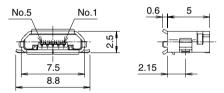


Part Number	CL No.	Packaging	RoHS
ZX62R-B-5P	242-0028-8	2,000 pieces per reel	YES


## Recommended PCB mounting pattern







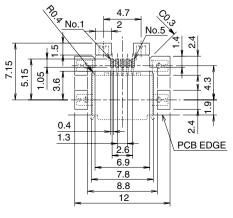
All dimensions: mm

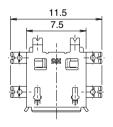


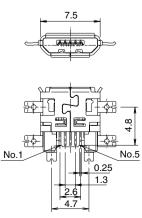
Micro B - Drop-in (Mid-mount), Shell SMT

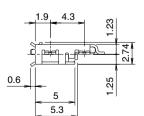
Part Number	CL No.	Packaging	RoHS
ZX62M-B-5P	242-0024-7	2,000 pieces per reel	YES

## Recommended PCB mounting pattern










The product information in this catalog is for reference only. Please request the Engineering Drawing for the most current and accurate design information. All non-Roll Scatters with the second s

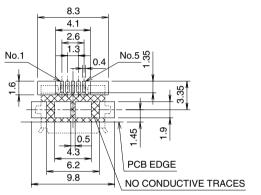
## Receptacles

●Micro AB - Standard (Bottom mount), Shell SMT

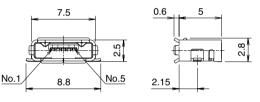


Part Number	CL No.	Packaging	RoHS
ZX62-AB-5PA	242-0045-7	2,000 pieces per reel	YES

## Recommended PCB mounting pattern








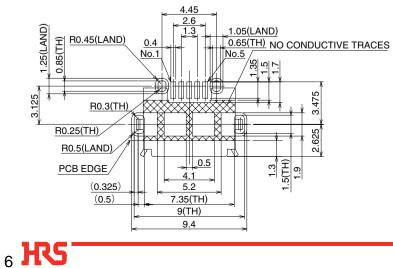
#### Micro AB - Standard (Bottom mount), Shell through hole

All dimensions: mm

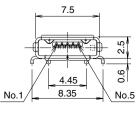


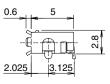
Part Number	CL No.	Packaging	RoHS
ZX62D-AB-5P8	242-0027-5	2,000 pieces per reel	YES

## Recommended PCB mounting pattern










The product information in this catalog is for reference only. Please request the Engineering Drawing for the most current and accurate design information. All non-RoHS products have been discontinued, or will be discontinued soon. Please check the product Xase note Himservelois Bold Stratectors have been discontinued, or will be discontinued soon. Please check the product Xase notes Himservelois Bold Stratectors have been discontinued, or will be discontinued soon. Please check the product Xase notes Himservelois Bold Stratectors have been discontinued, or will be discontinued soon. Please check the product Xase notes Himservelois Bold Stratectors have been discontinued.

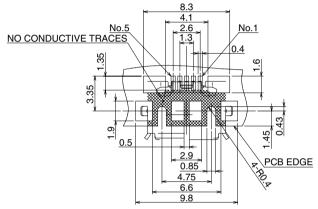
## Receptacles

#### Micro AB - Reverse (Top mount), Shell SMT



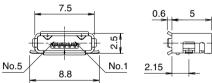
Part Number	CL No.	Packaging	RoHS
ZX62R-AB-5P	242-0035-3	2,000 pieces per reel	YES

## Recommended PCB mounting pattern




Micro AB - Reverse (Top mount), Shell through hole



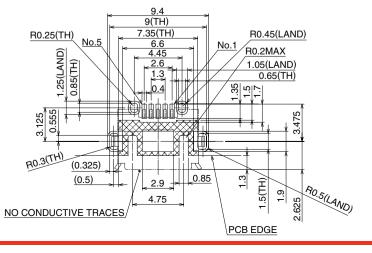


All dimensions: mm

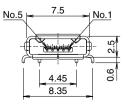


# Part NumberCL No.PackagingRoHSZX62RD-AB-5P8242-0025-02,000 pieces per reelYES

## Recommended PCB mounting pattern








<u>0.6</u> <u>5</u> <u>2.025</u><u>3.125</u>

The product information in this catalog is for reference only. Please request the Engineering Drawing for the most current and accurate design information. All non-RoH&x search at www.hirose-connectors.com, or contact your Hirose sales representative.



The product information in this catalog is for reference only. Please request the Engineering Drawing for the most current and accurate design information. All non-RoHS products have been discontinued, or will be discontinued soon. Please check the product **2 statis on the Hinse website BoHS** search at www.bicesa.competing requirements of our bir second search at www.bicesa.competing requirements of our bir second s

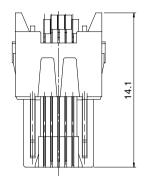
## Plugs

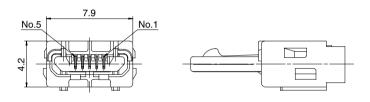
#### Micro B - Assembly (insulator/contacts/lock) – Direct wire soldering



Part Number	CL No.	RoHS
ZX40-B-5S-UNIT(12)	242-0002-4-12	YES


Contact HRS for Cable Termination Procedure Manual.



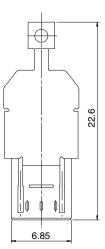


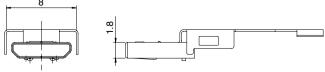
All dimensions: mm

#### Micro B - Component, Cover-top - Direct wire soldering



Part Number	CL No.	Packaging	RoHS
ZX40-B-SLDA	242-0003-7	4,000 pieces per reel	YES



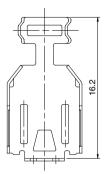


The product information in this catalog is for reference only. Please request the Engineering Drawing for the most current and accurate design information. All non-Rolls of sectors we be the sector of the sector

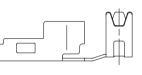
## Plugs

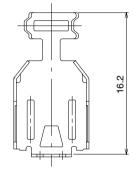
#### ●Micro A, Micro B - Component, Cover-bottom - Direct wire soldering



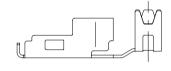












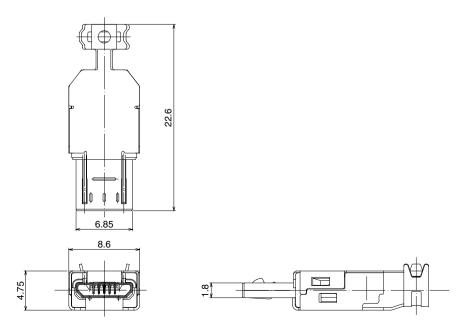
All dimensions: mm

ZX40-SLDB

ZX40-SLDB(3.3)

Part Number	CL No.	Packaging	Cable dia.	RoHS
ZX40-SLDB	242-0004-0	4,000 pieces per reel	<i>\$</i> 3.8	VEO
ZX40-SLDB(3.3)	242-0023-4		<i>ø</i> 3.3	YES

#### Assembled



The product information in this catalog is for reference only. Please request the Engineering Drawing for the most current and accurate design information. All non-RollS products have been discontinued, or will be discontinued soon. Please check the product 2x356 mets - intervence of SBack Server to the torget from records of our bir 250 - Server to the server to the torget from records of our bir 250 - Server to

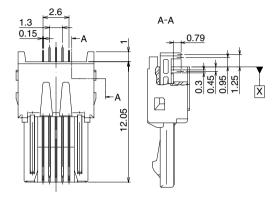
## Plugs

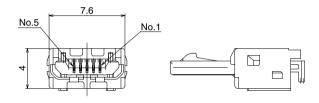
#### Micro B - Assembly (insulator/contacts/lock) - Right angle through hole PCB wire soldering (non-direct)



Part Number	CL No.	Packaging	RoHS	
ZX10-B-5S-UNIT(12)	242-0030-0-12	1,500 pieces per reel	YES	
Oraște est LIDO fear Oraște a Termeire estirar Dura eradure Menurel				

Contact HRS for Cable Termination Procedure Manual.





#### Micro B - Component, Cover-top - Right angle through hole

No.1

5-40.911 AND

15 95 S

ċ

X

PCB mounting pattern

\*PCB required (not supplied) Max. thickness: 0.6mm

7,3 3.05

2.6

11

 $\oplus \oplus$ 

-Æ

5

No.5

55

3.35

= 5.00.5 (TH

0.95


All dimensions: mm

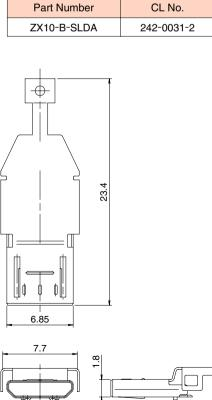
Packaging

4,500 pieces per reel

RoHS

YES






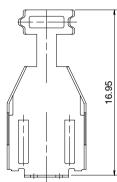
The product information in this catalog is for reference only. Please request the Engineering Drawing for the most current and accurate design information. All non-Rolls of sectors we have here the sector of the

## Plugs

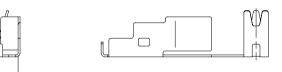
#### ●Micro B - Component, Cover-bottom – Right angle through hole



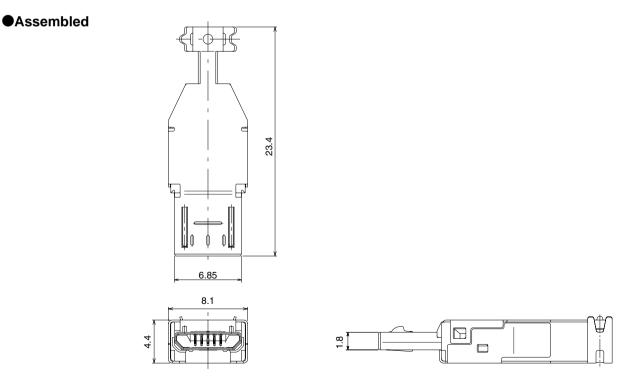
Part Number	CL No.	Packaging	RoHS
ZX10-SLDB(3.3)	242-0032-5	4,500 pieces per reel	YES



7.7



All dimensions: mm



The product information in this catalog is for reference only. Please request the Engineering Drawing for the most current and accurate design information. All non-RoHS products have been discontinued, or will be discontinued soon. Please check the product Xase rets Hinter velocity Bolds and the products have been discontinued, or will be discontinued soon. Please check the product Xase rets Hinter velocity Bolds and the product of the p

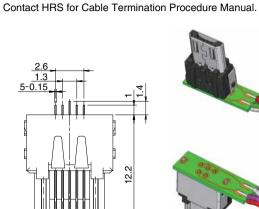
## Plugs


#### •Micro B - Assembly (insulator/contacts/lock) - Straight through hole PCB wire soldering (non-direct)

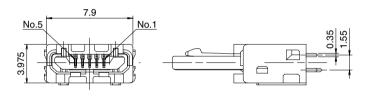


*P(	B mounting patter CB required (not suppl Max. thickness: 0.6mm	ied) n
No.1	2 60 111 18-13-13-13-13-13-13-13-13-13-13-13-13-13-	No.5
0.6(Through hole		1(Land)
		4.2
1.2(Through hole) PO3(7/nough hole)	1.3 -2.6 -8.2 -10.25	Hol.5(Land)

Part Number	CL No.	RoHS
ZX20-B-5S-UNIT(12)	242-0012-8-12	YES

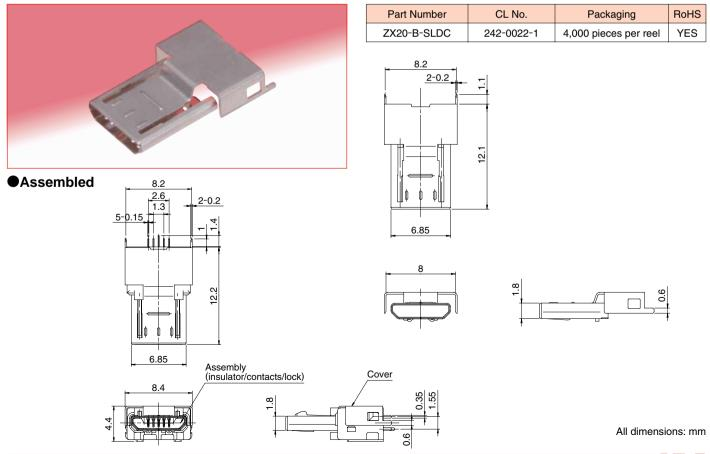






All dimensions: mm

#### •Micro B - Component, Cover - Straight, through hole



The product information in this catalog is for reference only. Please request the Engineering Drawing for the most current and accurate design information. All non-RoH& Statistics of the second second please representative of the second s

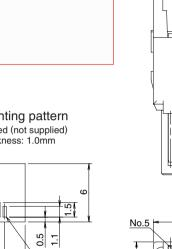
## Plugs

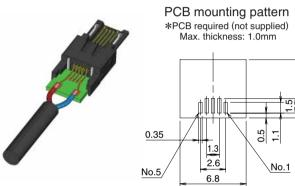
#### Micro B - Assembly (insulator/contacts/lock) - Right angle SMT

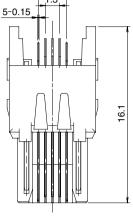


Part Number	CL No.	RoHS
ZX64-B-5S-UNIT(14)	242-0009-0-14	YES

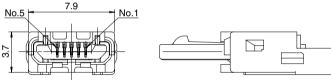
Contact HRS for Cable Termination Procedure Manual.







2.6

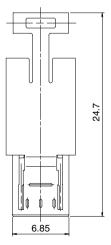


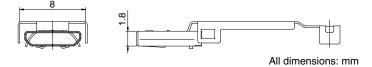
All dimensions: mm

#### ●Micro B - Component, Cover-top – Right angle SMT



	Part Number	CL No.	Packaging	RoHS
	ZX64-B-SLDA	242-0013-0	4,000 pieces per reel	YES
1			•	






The product information in this catalog is for reference only. Please request the Engineering Drawing for the most current and accurate design information. All non-RoHS products have been discontinued, or will be discontinued soon. Please check the product xays of the product xays and so the product of th

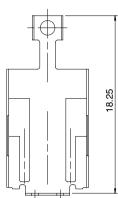
## Plugs

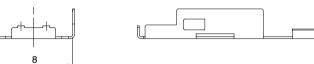
Assembled

●Micro B - Component, Cover-bottom - Right angle SMT

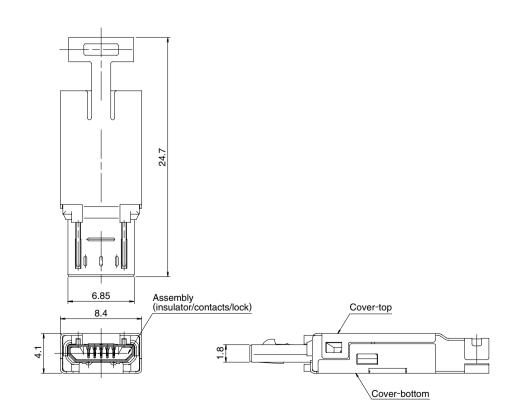


Part Number	CL No.	Packaging	RoHS
ZX64-SLDB	242-0049-8	4,000 pieces per reel	YES





All dimensions: mm



The product information in this catalog is for reference only. Please request the Engineering Drawing for the most current and accurate design information. All non-Rolls of sectors we have here the sector of the

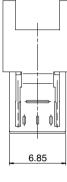
## Plugs

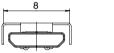
#### ●Micro B - Component, Shell/cover – Right angle SMT

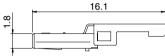


Part Number	CL No.	Packaging	RoHS
ZX64-B-SLDC	242-0018-4	4,000 pieces per reel	YES

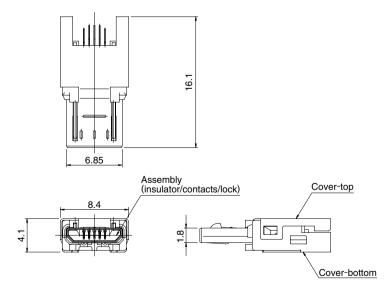
Shell/cover, without cable clamp This shell/cover does not require ZX64-SLDB.








#### Assembled



The product information in this catalog is for reference only. Please request the Engineering Drawing for the most current and accurate design information. All non-RoHS products have been discontinued, or will be discontinued soon. Please check the product **2 statis on the Hinse website BoHS** search at www.bicesa.competing requirements of our bir second search at www.bicesa.competing requirements of our bir second s

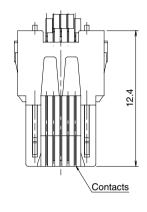
## Plugs

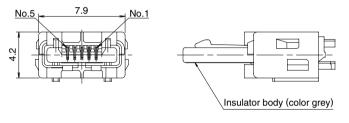
#### Micro A - Assembly (insulator/contacts/lock) - Direct wire soldering



Part Number	CL No.	RoHS
ZX40-A-5S-UNIT	242-0010-2	YES


Contact HRS for Cable Termination Procedure Manual.



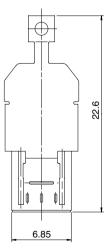


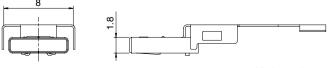
All dimensions: mm

#### Micro A - Component, Cover-top - Direct wire soldering



Part Number	CL No.	Packaging	RoHS
ZX40-A-SLDA	242-0011-5	4,000 pieces per reel	YES




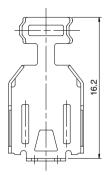


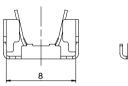
The product information in this catalog is for reference only. Please request the Engineering Drawing for the most current and accurate design information. All non-Rolls of sectors we be the sector of the sector

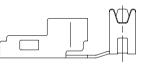
## Plugs

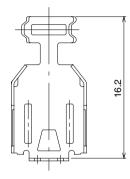
#### ●Micro A, Micro B - Component, Cover-bottom - Direct wire soldering



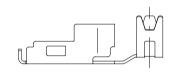












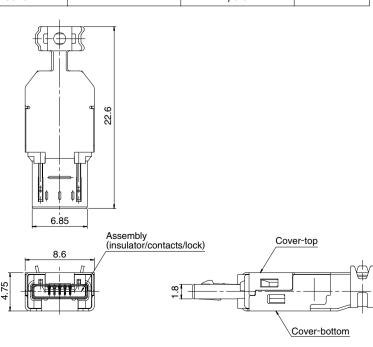
All dimensions: mm

ZX40-SLDB

ZX40-SLDB(3.3)

Part Number	CL No.	Packaging	Cable dia.	RoHS
ZX40-SLDB	242-0004-0	4 000 pieces per real	<i>\$</i> 3.8	YES
ZX40-SLDB(3.3)	242-0023-4	4,000 pieces per reel	<i>\$</i> 3.3	TL3

Assembled




All dimensions: mm

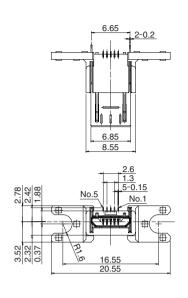
18 **HS** 

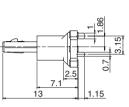
The product information in this catalog is for reference only. Please request the Engineering Drawing for the most current and accurate design information. All non-RoHS products have been discontinued, or will be discontinued soon. Please check the product xase on the Hints we will be discontinued and the product of the product of

## Plug-Vertical, cradle mount, Shell through hole

•Micro B, with lock




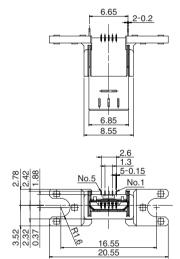


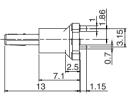


Part Number	CL No.	Packaging	RoHS
ZX80-B-5S	242-0017-1	100 pieces	YES

#### •Micro B, without lock

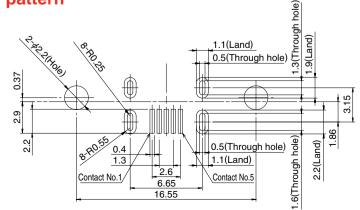






Part Number	CL No.	Packaging	RoHS
ZX80-B-5SA	242-0019-7	100 pieces	YES

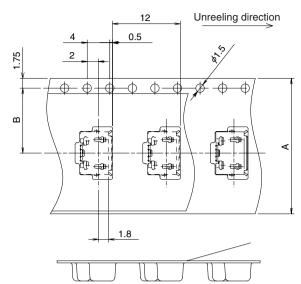
## ●PCB mounting pattern



The product information in this catalog is for reference only. Please request the Engineering Drawing for the most current and accurate design information. All non-RoH& search at www.hirose-connectors.com, or contact your Hirose sales representative.

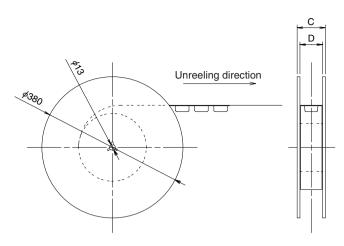
## Packaging Specifications

#### Embossed carrier tape dimensions



Part Number	A dimension	B dimension
ZX62-B-5PA	24	11.5
ZX62-AB-5PA	24	11.5
ZX62M-B-5P	24	11.5
Other	16	7.5

#### Reel Dimensions

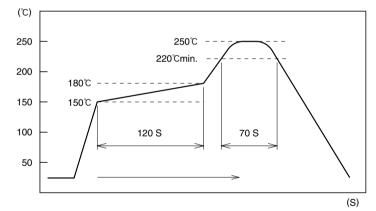


Part Number	C dimension	D dimension
ZX62-B-5PA	30.4	24.4
ZX62-AB-5PA	30.4	24.4
ZX62M-B-5P	30.4	24.4
Other	22.4	16.4

Note : Tape and reel packaging (2,000 pieces/reel). Order by number of reels.

### Recommended Temperature Profile - Receptacles

#### Using lead-free solder paste



#### **HRS test condition**

Solder composition :Paste,96.5%Sn/3.0%Ag/0.5%Cu

Test board :Glass epoxy 35mm×35mm×0.8mm thick

The temperature profile is based on the left conditions. In individual applications the actual temperature may vary, depending on solder paste type, volume/thickness and board size/thickness. Contact your solder paste and equipment manufacturer for specific recommendations.

Note 1: Up to 2 cycles of Reflow soldering are possible under the same conditions, provided that there is a return to normal temperature between the first and second cycle.

Note 2: The temperature profile indicates the board surface temperature at the point of contacts with the connector terminals.

## Precautions

1. Exercise care when handling the connectors. Do not subject them to excessive external forces when mating/un-mating.

- 2. Mate and un-mate as intended, holding by the overmolded body, in the correct direction. Do not un-mate by pulling on the cable.
- 3. Some tooling marks may be visible on the surfaces of receptacle (shell/cover). No form/fit or function is affected.
- 4. Appearance of the surface finishes on the receptacles may vary between production runs. No affect on form, fit or function.



## HIROSE ELECTRIC CO., LTD.

5-23,OSAKI 5-CHOME,SHINAGAWA-KU,TOKYO 141-8587,JAPAN PHONE: 81-3-3491-9741, FAX: 81-3-3493-2933 http://www.hirose.com http://www.hirose-connectors.com