### Silicon Epitaxial Planar Diode

# multicomp

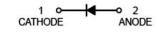


#### Features:

- Fast Switching Speed
- Surface Mount Package Ideally Suited for Automatic Insertion
- For General Purpose Switching Applications
- High Conductance

### **Applications:**

Surface mount fast switching diode





SOD-323

### Max. Rating @ T<sub>A</sub> = 25°C unless otherwise specified

Parameter	Symbol	Limits	Unit
Repetitive peak reverse voltage	Vrrm	200	V
Working peak reverse voltage DC reverse voltage	Vrms Vr	150	V
RMS reverse voltage	Vr(rms)	106	V
Forward continuous current	Іғм	400	mA
Average rectified output current	lo	200	mA
Non-Repetitive peak forward surge current @t=1µs @t=1s	IFSM	2.5 0.5	mA
Repetitive peak forward surge current	IFRM	625	mA
Power dissipation	PD	200	mW
Thermal resistance junction to ambient air	Reja	625	°C/W
Operating and storage temperature range	Т <sub>ј,</sub> Тsтg	-65 to +150	°C

### Electrical Characteristics @ T<sub>A</sub> = 25°C unless otherwise specified

Parameter	Symbol	Conditions	Min.	Max.	Unit
Forward voltage	Vfm	IF = 100mA IF = 200mA	-	1 1.25	V
Reverse current	Ir	VR = 150V	-	0.1	μA
Capacitance between terminals	Ст	VR = 0V, f = 1MHz	-	5	pF
Reverse recovery time	trr	IF = IR = 30mA, Irr = 0.1 × IR, RL = 100Ω	-	50	ns

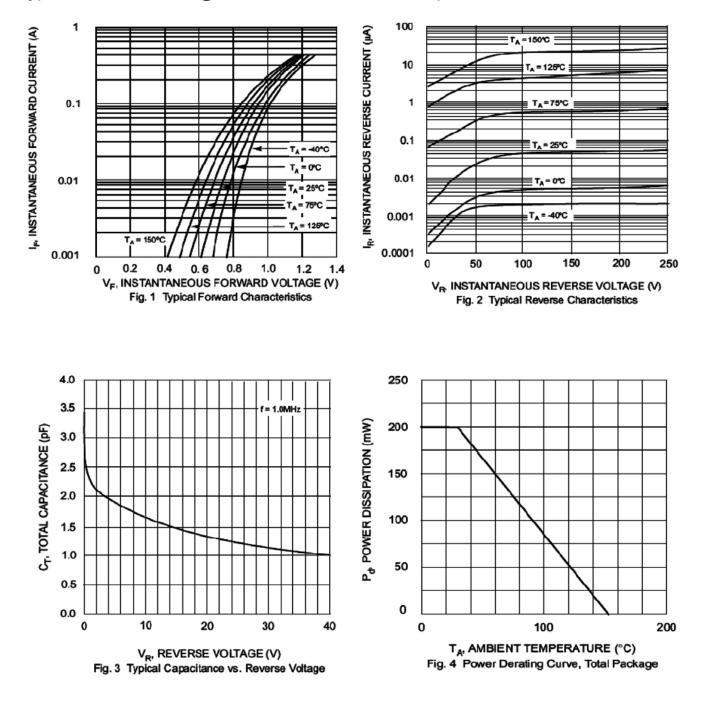
www.element14.com www.farnell.com www.newark.com



## Silicon Epitaxial Planar Diode



### Typical Characteristics @ TA = 25°C unless otherwise specified

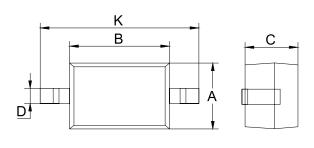



www.element14.com www.farnell.com www.newark.com





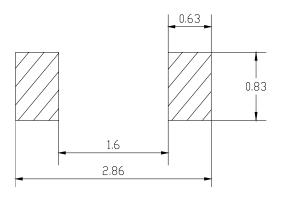
### Plastic surface mounted package





	SOD-323		
Dim	Min	Max	
А	1.275	1.325	
В	1.675	1.725	
С	0.9 Typical		
D	0.25	0.35	
Е	0.27	0.37	
Н	0.02	0.1	
J	0.1 Typical		
K	2.6	2.7	
All Dimensions in mm			

### **Soldering Footprint**



Unit : mm

#### Package Information

Device	Package	Shipping
BAV20WS-7-F	SOD-323	3,000 / Tape & Reel

### **Part Number Table**

Description	Part Number
Silicon Epitaxial Planar Diode	BAV20WS-7-F

Important Notice : This data sheet and its contents (the "Information") belong to the members of the Premier Farnell group of companies (the "Group") or are licensed to it. No licence is granted for the use of it other than for information purposes in connection with the products to which it relates. No licence of any intellectual property rights is granted. The Information is subject to change without notice and replaces all data sheets previously supplied. The Information supplied is believed to be accurate but the Group assumes no responsibility for its accuracy or completeness, any error in or omission from it or for any use made of it. Users of this data sheet should check for themselves the Information or use of it (including liability resulting from negligence or where the Group was aware of the possibility of such loss or damage arising) is excluded. This will not operate to limit or restrict the Group's liability for death or personal injury resulting from its negligence. Multicomp is the registered trademark of the Group. © Premier Farnell plc 2012.

www.element14.com www.farnell.com www.newark.com

