muRata Capacitor data sheet

GRM21BR60J225KA01#

"#" indicates a package specification code.



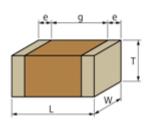






< List of part numbers with package codes > GRM21BR60J225KA01L , GRM21BR60J225KA01K

Shape





L size 2.0 ± 0.1 mm W size 1.25 ± 0.1 mm 1.25 ± 0.1 mm T size External terminal width e 0.2 to 0.7mm Distance between external terminals g 0.7mm min. Size code in mm(inch) 2012 (0805)

Specifications

 $2.2 \mu F \pm 10\%$ Capacitance 6.3Vdc Rated voltage X5R(EIA) Temperature characteristics (complied standard) ± 15.0% Capacitance change rate Temperature range of temperature characteristics -55 to 85 Operating temperature range -55 to 85

References

Packaging		Specifications			Minimum quantity
L	180mm Embossed taping			3000	
K	330mm Embossed taping			10000	
		Mass (typ.)			
1 piece			17mg		
180mm Reel			102g		

1 of 2



- 1. This datasheet is downloaded from the website of Murata Manufacturing Co., Ltd. Therefore, it 's specifications are subject to change or our products in it may be discontinued without advance notice. Please check with our sales representatives or product engineers before ordering.
- 2. This datasheet has only typical specifications because there is no space for detailed specifications.

Therefore, please review our product specifications or consult the approval sheet for product specifications before ordering.

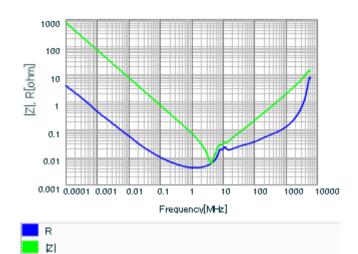


muRata Murata Manufacturing Co., Ltd.

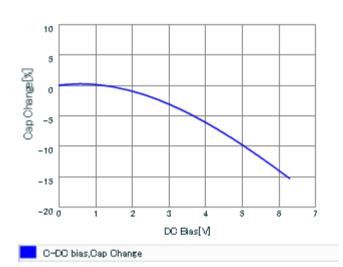
URL: http://www.murata.co.jp/

Last updated: 2013/10/01

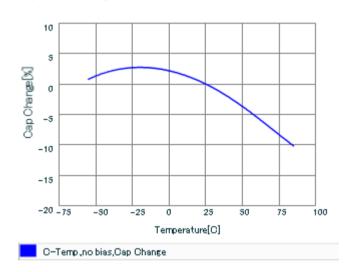
Frequency characteristics (ESR, Impedance)



DC bias characteristics



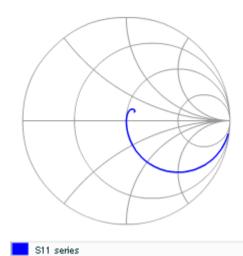
Capacitance - temperature characteristics



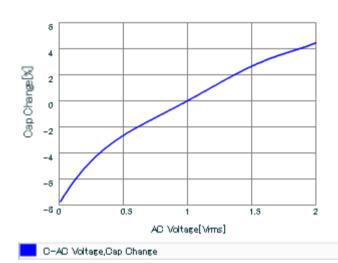
This PDF data has only typical specifications because there is no space for detailed specifications.

Therefore, please reviewour product specifications or consult the approval sheet for product specifications before ordering.

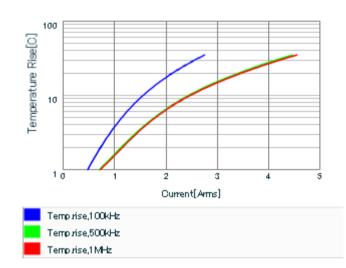
S parameter (Smith chart S11)



AC voltage characteristics



Calorific property by ripple current



2 of 2

muRata Murata Manufacturing Co., Ltd.

Last updated: 2013/10/01