

Switch Mode Power Supplies Encapsulated Constant Current

TLM4036DC-1000

Description:

The TLM4036DC-1000 is a compact and lightweight Constant Current Switch Mode Power Supply. Waterproof design - IP66, NEMA 4 suitable for dry and damp locations. Convection cooled plastic housing. Some typical applications include LED¢, Lighting, etc.

Specifications (@25C)

Electrical Specifications:

Input Voltage: See Table

Power Factor: >0.9 at full load, 115Vac

Output*: 1.00Adc±5%, Vout range: See Table

Efficiency: 90% Typical at full load

Maximum power: 26W Output Current Regulation: ±5%

Protection: Short circuit protection: Auto-recovery

*Subject to Max power limitations

Environmental Specifications:

Operating Temperature: -40 to 60°C (De-rating: 1%/°C from 60-70°C)

Storage Temperature: -40 to 80°C

Operating Humidity: 5 to 95% RH (non-Condensing)

Cooling: Convection cooling

Vibration: 5 to 50Hz

MTBF: >100,000 Hours at full load and 25°C ambient conditions

General Specifications:

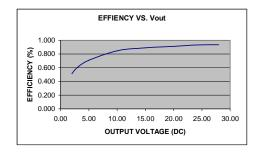
Connections: 4in leads - Input: 18 AWG; Output: 18 AWG

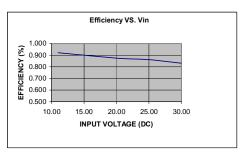
Dimensions (WxLxH): 32.0x31.0x15.0mm

Weight: 25

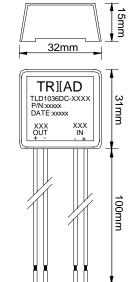
Warranty: 3 years @ 40°C, 100% Load

Performance Graphs:









Vin (DC)	Vout (DC)	IDC (A)	Max Watts
30	2-26	1.0	26.0
28	2-24	1.0	24.0
24	2-20	1.0	22.0
15	2-12	1.0	13.0
12	2-10	1.0	10.0
10	2-8	1.0	9.0

RoHS Compliance: This power supply meets the requirements 2002/95/EC, know as the RoHS initiative.

* Upon printing, this document is considered %uncontrolled+ Please contact Triad Magneticsqwebsite for the most current version.

Web: www.TriadMagnetics.com Phone 951-277-0757 Fax 951-277-2757

22520B Temescal Canyon Road Corona, California 92883

Publish Date: November 7, 2012