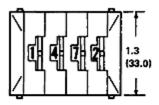


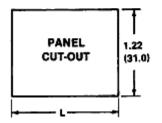
## **Model MF Thumbwheel Front Mount**

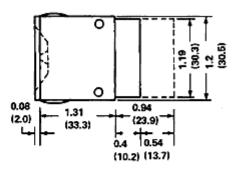
Available in most 10 and 16 position codes. Options and accessories include: Extended boards for diode suppression, Termination Pins, Divider Plates, Endplates and Connectors. Various color wheels and legends available.



Model MF







## PANEL CUT OUT FORMULA

L = WxN + C = Width of cut out

W = Width of module, i.e. switch, blank body or divider plate = 0.312

N = No. of modules in bank

C = Width of pair end plates + tolerance = 0.32