

## STEVAL-TDR023V1

# RF power amplifier using 1 x PD55025-E N-channel enhancement-mode lateral MOSFETs

#### **Features**

Excellent thermal stabilityFrequency: 460 - 540 MHz

Supply voltage: 13.6 V
Output power: 20 W
Gain: 13.3 dB typ.
Efficiency: 51% - 66%

Load mismatch: 20:1BeO free amplifier

■ In compliance with the 2002/95/EC European directive

#### **Description**

The STEVAL-TDR023V1 is a common source N-channel enhancement-mode lateral field effect RF power amplifier designed for UHF mobile radio applications.




Table 1. Device summary

iubic i.	Device Summary	
	Part number	
	STEVAL-TDR023V1	

Contents STEVAL-TDR023V1

#### **Contents**

1	Electrical characteristics	3
2	Test circuit	4
3	Circuit layout	5
4	Revision history	7

## 1 Electrical characteristics

 $T_A = + 25$  °C,  $V_{DD} = 13.6$  V,  $I_{dq} = 150$  mA

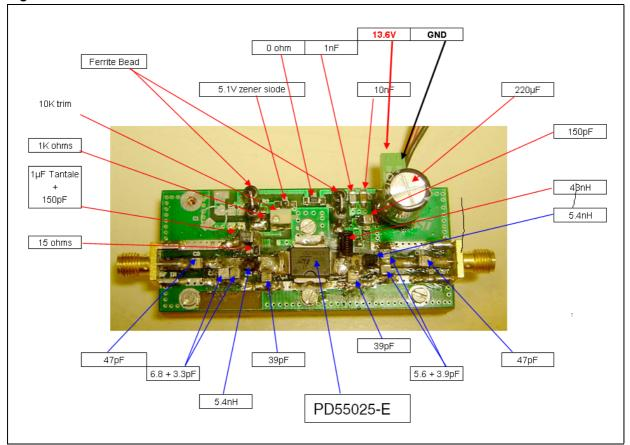
Table 2. Electrical specification

Symbol	Test conditions	Min.	Тур.	Max.	Unit
Freq	Frequency range	460		540	MHz
P <sub>OUT</sub>			20		W
Gain	@ P <sub>OUT</sub> = 20W		13.3		dB
Gain flatness	@ P <sub>OUT</sub> = 20W			±1.5	dB
Efficiency	@ P <sub>OUT</sub> = 20W		51 - 66		%
H2	@ P <sub>OUT</sub> = 20W	-48		-55	dB
НЗ	@ P <sub>OUT</sub> = 20W	-55		-60	dB
VSWR	Load Mismatch all phases @ P <sub>OUT</sub> = 20W			20:1	

Test circuit STEVAL-TDR023V1

## 2 Test circuit

Figure 1. Test circuit schematic



STEVAL-TDR023V1 Circuit layout

## 3 Circuit layout

Figure 2. Circuit layout

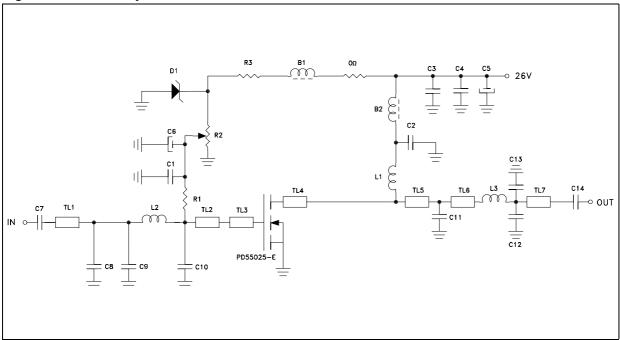


Table 3. Component part list

Part type	Component ID	Description	Value	Case size	Manufacturer	Part code
CAP	C1	Capacitor	150pF	1206	Murata	GRM42- 6C0G151J50
CAP	C2	Capacitor	150pF	1206	Murata	GRM42- 6C0G151J50
CAP	C3	Capacitor	1 nF	1206	Murata	GRM42- 6C0G102J50
CAP	C4	Capacitor	10 nF	1206	Murata	GRM42- 6X7R104K50
Electrolytic CAP	C5	Capacitor	220 μF			
Tantalum CAP	C6	Capacitor	1 μF			
CAP	C7	Capacitor	47pF	100B	ATC	470
CAP	C8	Capacitor	3.3pF	100B	ATC	3R3
CAP	C9	Capacitor	6.8pF	100B	ATC	6R8
CAP	C10	Capacitor	39pF	100B	ATC	390
CAP	C11	Capacitor	39pF	100B	ATC	390

Circuit layout STEVAL-TDR023V1

Table 3. Component part list (continued)

Part type	Component ID	Description	Value	Case size	Manufacturer	Part code
CAP	C12	Capacitor	5.6pF	100B	ATC	5R6
CAP	C13	Capacitor	3.9pF	100B	ATC	3R9
CAP	C14	Capacitor	47pF	100B	ATC	470
TL	TL1, TL7	Transmission Line	W = 2.87 mm L = 6 mm			
TL	TL2	Transmission Line		W	= 4.9 mm L = 5 mm	
TL	TL3, TL4	Transmission Line	W = 6 mm L = 3 mm			
TL	TL5	Transmission Line	W = 4.9 mm L = 2.5 mm			
TL	TL6	Transmission Line	W = 4.9 mm L = 2.5 mm			
Ferrite bead	B1	Ferrite Bead			PANASONIC	EXCELDRC35C
Ferrite bead	B2	Ferrite Bead			PANASONIC	EXCELDRC35C
INDUCTOR	L1	Inductor	43nH		Coilcraft Mini Spring	B10TJ
INDUCTOR	L2	Inductor	5nH Coilcraft Mini Spring A02T		A02TJ	
INDUCTOR	L3	Inductor	5nH Coilcraft Mini Spring A02		A02TJ	
Transistor	PD55025-E	LDMOS		STMicroelectronics PD55		PD55025-E
Resistor	R1	Resistor	15 ohms	1206 TYCO ELECTRONICS		01623440-1
POT	R2	Potentiometer	10 K	0 K BOURNS SLECTRONICS 3214W-1-		3214W-1-103E
Resistor	R3	Resistor	1K	1206 TYCO 0162344		01623440-1
SMA-CONN	RF in	SMA-CONN			Johnson	142-0701-801
SMA-CONN	RF out	SMA-CONN			Johnson	142-0701-801
ZENER	D1	Zener Diode	5.1 V SOD110 PHILIPS BZX284C5V1		BZX284C5V1	
Board	FR-4 THk=	:0.060" 2OZ Cu E	Both Sides			

STEVAL-TDR023V1 Revision history

# 4 Revision history

Table 4. Document revision history

Date	Revision	Changes
11-Oct-2010	1	Initial release.

#### Please Read Carefully:

Information in this document is provided solely in connection with ST products. STMicroelectronics NV and its subsidiaries ("ST") reserve the right to make changes, corrections, modifications or improvements, to this document, and the products and services described herein at any time, without notice.

All ST products are sold pursuant to ST's terms and conditions of sale.

8/8

Purchasers are solely responsible for the choice, selection and use of the ST products and services described herein, and ST assumes no liability whatsoever relating to the choice, selection or use of the ST products and services described herein.

No license, express or implied, by estoppel or otherwise, to any intellectual property rights is granted under this document. If any part of this document refers to any third party products or services it shall not be deemed a license grant by ST for the use of such third party products or services, or any intellectual property contained therein or considered as a warranty covering the use in any manner whatsoever of such third party products or services or any intellectual property contained therein.

UNLESS OTHERWISE SET FORTH IN ST'S TERMS AND CONDITIONS OF SALE ST DISCLAIMS ANY EXPRESS OR IMPLIED WARRANTY WITH RESPECT TO THE USE AND/OR SALE OF ST PRODUCTS INCLUDING WITHOUT LIMITATION IMPLIED WARRANTIES OF MERCHANTABILITY, FITNESS FOR A PARTICULAR PURPOSE (AND THEIR EQUIVALENTS UNDER THE LAWS OF ANY JURISDICTION), OR INFRINGEMENT OF ANY PATENT, COPYRIGHT OR OTHER INTELLECTUAL PROPERTY RIGHT.

UNLESS EXPRESSLY APPROVED IN WRITING BY AN AUTHORIZED ST REPRESENTATIVE, ST PRODUCTS ARE NOT RECOMMENDED, AUTHORIZED OR WARRANTED FOR USE IN MILITARY, AIR CRAFT, SPACE, LIFE SAVING, OR LIFE SUSTAINING APPLICATIONS, NOR IN PRODUCTS OR SYSTEMS WHERE FAILURE OR MALFUNCTION MAY RESULT IN PERSONAL INJURY, DEATH, OR SEVERE PROPERTY OR ENVIRONMENTAL DAMAGE. ST PRODUCTS WHICH ARE NOT SPECIFIED AS "AUTOMOTIVE GRADE" MAY ONLY BE USED IN AUTOMOTIVE APPLICATIONS AT USER'S OWN RISK.

Resale of ST products with provisions different from the statements and/or technical features set forth in this document shall immediately void any warranty granted by ST for the ST product or service described herein and shall not create or extend in any manner whatsoever, any liability of ST.

ST and the ST logo are trademarks or registered trademarks of ST in various countries.

Information in this document supersedes and replaces all information previously supplied.

The ST logo is a registered trademark of STMicroelectronics. All other names are the property of their respective owners.

© 2010 STMicroelectronics - All rights reserved

STMicroelectronics group of companies

Australia - Belgium - Brazil - Canada - China - Czech Republic - Finland - France - Germany - Hong Kong - India - Israel - Italy - Japan -Malaysia - Malta - Morocco - Philippines - Singapore - Spain - Sweden - Switzerland - United Kingdom - United States of America

www.st.com

Doc ID 18048 Rev 1

