GS Series Sealed Ultraminiature Slide Switches

Features/Benefits

- Ultraminiature design saves PCB space
- Sealed construction, process compatible with most PCB wash processes
- Available in thru-hole and surface mount
- Long life contact design
- RoHS compliant

Typical Applications

- Computer peripherals & network products
- Test & measurement equipment
- Telephone & cable modems



Specifications

CONTACT RATING: 0.4 VA max. @ 20 V AC or DC max.

MECHANICAL & ELECTRICAL LIFE: 40,000 make-and-break
cycles at full load.

CONTACT RESISTANCE: Below 50 m Ω typ. initial @ 2–4 V DC, 100 mA.

INSULATION RESISTANCE: $10^9 \Omega$ min.

DIELECTRIC STRENGTH: 500 Vrms min. @ sea level. STORAGE & OPERATING TEMPERATURE: -40°C to 85°C.

SOLDERABILITY: Per MIL-STD-202F method 208D, or EIA RS-186E method 9 (1 hour steam aging).

PACKAGING: Switches available in embossed anti-static tape and reels per EIA 481A. Some models available on embossed anti-static tape and reels per EIA 481-3, consult Customer Service Center.

Materials

HOUSING & BASE: Glass filled 4/6, flame retardant, heat stabilized (UL 94V-0).

ACTUATOR: Polyetherimide PEI (UL 94V-0), with standard internal seal.

SWITCH SUPPORT: Brass, matte-tin plated.

MOVABLE CONTACT: Copper with gold plate over nickel plate. STATIONARY CONTACTS: Copper alloy, with gold plate over nickel plate.

TERMINALS: Copper alloy, with gold plate over nickel plate. TERMINAL SEAL: Epoxy. All terminals insert molded.

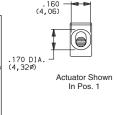
NOTE: All models are RoHS compliant and compatible with all options.

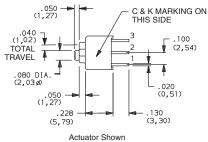
NOTE: Specifications and materials listed above are for switches with standard options. For information on specific and custom switches, consult Customer Service Center.

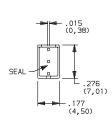
How To Order

Complete part numbers for GS Series Sealed Ultraminiature Slide Switches are shown below and on page I-18.

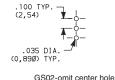
	SWITCH FUNCTION		
	POS.1	POS. 2	
PART NUMBER		ď	SCHEMATIC
GS01MCBE	ON	ON	2 (COMM)
Conn. Terms.	2-1	2-3	1 ● ●3 SPDT
GS02MCBE	OFF	ON	1 3
Conn. Terms.	OPEN	3-1	SPST
GS04MCBE	ON	OFF	1 • 3
Conn. Terms.	1-3	OPEN	SPST







PC MOUNTING







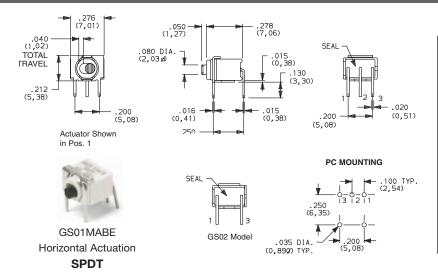
GS01MCBE SPDT



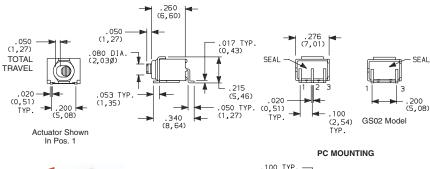
Dimensions are shown: Inches (mm) Specifications and dimensions subject to change

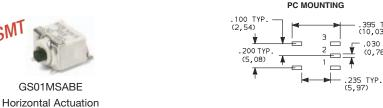


GS Series Sealed Ultraminiature Slide Switches



	SWITCH FUNCTION		
	POS.1	POS. 2	
PART NUMBER	L		SCHEMATIC
GS01MABE	ON	ON	2 (COMM)
Conn. Terms.	2-1	2-3	SPDT
GS02MABE	OFF	ON	1 • 3
Conn. Terms.	OPEN	3-1	SPST
GS04MABE	ON	OFF	1 • 3
Conn. Terms.	1-3	OPEN	SPST

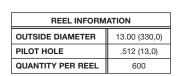




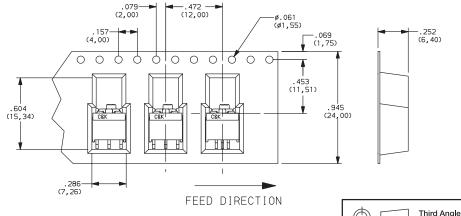
	SWITCH FUNCTION		
	POS.1	POS. 2	
PART NUMBER			SCHEMATIC
GS01MSABE	ON	ON	2 (COMM)
Conn. Terms.	2-1	2-3	1 ● ●3 SPDT
GS02MSABE	OFF	ON	3 • 1
Conn. Terms.	OPEN	3-1	SPST
GS04MSABE	ON	OFF	1 • 3
Conn. Terms.	1-3	OPEN	SPST

TAPE & REEL


FOR PART NUMBERS GS01MSABE, GS02MSABE, GS04MSABE



SPDT



.030 TYP. (0,76)



Specifications and dimensions subject to change

