YM Series 4 Tumbler Miniature Switchlocks

Features/Benefits

- Snap-together assembly allows for pre-wiring of switch
- Wire lead terminations available
- 4 Tumbler lock with positive detent

Typical Applications

- Cable TV connectors
- Automotive accessories
- Computers





Models Available

Specifications

CONTACT RATING: Q contact material: 4 AMPS @ 125 V AC or 28 V DC; 2 AMPS @ 250 V AC (UL/CSA). 4 AMPS @ 125 V AC, 2 AMPS @ 250 V AC, T65, class 1 (VDE). See page M-17 for additional ratings.

ELECTRICAL LIFE: 10,000 make-and-break cycles at full load. CONTACT RESISTANCE: Below 10 m Ω typ. initial @

2-4 V DC, 100 mA.

INSULATION RESISTANCE: $10^9~\Omega$ min.

DIELECTRIC STRENGTH: 1,000 Vrms min. @ sea level.

INDEXING: 90°:2 positions.

Materials

LOCK: Zinc alloy with stainless steel facing. 4 tumbler single bitted lock with integral detent mechanism.

KEYS: Two nickel plated brass keys with code number.

SWITCH HOUSING: 6/6 Nylon (UL 94V-2).

CONTACTS & TERMINALS: Q contact material: Copper, silver plated. See page L-17 for additional contact materials.

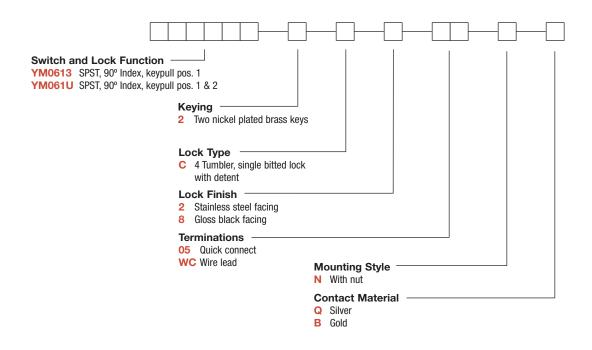
MOUNTING NUT: Brass, bright zinc plated.

NOTE: Any models supplied with Q or B contact material are RoHS compliant.

NOTE: Specifications and materials listed above are for switchlocks with standard options. For information on specific and custom switchlocks, consult Customer Service Center.

Build-A-Switch

To order, simply select desired option from each category and place in the appropriate box. Available options are shown and described on pages L–16 and L–17. For additional options not shown in catalog, consult Customer Service Center.





Dimensions are shown: Inch (mm) Specifications and dimensions subject to change

SWITCH AND LOCK FUNCTION



	SWITCH FUNCTION								
KEY PULL POSITIONS	POS. 2	POS. 1	MODEL NO.	NO. POLES					
Position 1	ON	OFF	YM0613	SP					
Positions 1& 2			YM061U						
SPST 2.458 (62, 43)									
POS.1 Pos.2 1.336 (33,93) (15,04¢) Pos.2 1.336 (12,32) (10,54) Pos.2 1.336 (12,32) (12,32) (10,54)									
5 6g THD.	M12 x 1.2								

All models



with all options when ordered with 'Q' contact material.

LEGEND

= Detent Positions (90°)

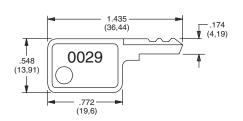
LOCK TYPE

= Key pull possible in these positions

= Stop Positions

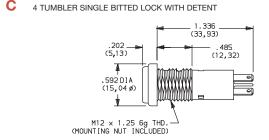
KEYING ----

TWO NICKEL PLATED BRASS KEYS



Key part number: 119091029

NOTE: All orders keyed alike with code number on key. For more than one key code, replacement keys, or other special features, consult Customer Service Center.



LOCK FINISH



STAINLESS STEEL FACING





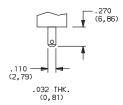




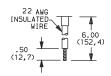
Dimensions are shown: Inch (mm) Specifications and dimensions subject to change



YM Series



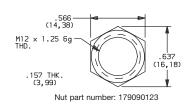
WIRE LEAD

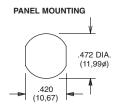


Black wire standard, other colors and lengths available, consult Customer Service Center. UL style 1015.

MOUNTING STYLE

Ν WITH NUT





Panel thickness: .300 (7,62) max.

CONTACT MATERIAL

OPTION CODE	RoHS COMPLIANT*	RoHS COMPATIBLE*	CONTACT AND TERMINAL MATERIAL	RATING	
Q	YES	YES	SILVER 2	POWER	4 AMPS @ 125 V AC or 28 V DC; 2 AMPS @ 250 AC V AC (UL/CSA).
В	YES	YES	GOLD ¹	LOW LEVEL/DRY CIRCUIT	0.4 VA MAX. @ 20 V AC or DC MAX.

^{*} Note: See Technical Data section of this catalog for RoHS compliant and compatible definitions and specifications.

All models c with all options when ordered with 'Q' contact material.

² CONTACTS & TERMINALS: Copper, silver plated (standard with all termination options).

AVAILABLE HARDWARE



Key Code: 0029 PART NO. (ONE KEY) 960B10029

Material: Brass Finish: Nickel plate



Dimensions are shown: Inch (mm) Specifications and dimensions subject to change

¹ CONTACTS & TERMINALS: Copper, with gold plate over nickel plate.