

DM74ALS04B Hex Inverter

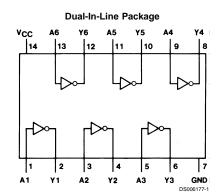
General Description

This device contains six independent gates, each of which performs the logic INVERT function.

Features

- Switching specifications at 50 pF
- Switching specifications guaranteed over full temperature and V_{CC} range
- Advanced oxide-isolated, ion-implanted Schottky TTL process
- Functionally and pin for pin compatible with Schottky and low power Schottky TTL counterpart
- Improved AC performance over Schottky and low power Schottky counterparts

Connection Diagram



Order Number DM74ALS04BM, DM74ALS04BN or DM74ALS04BSJ See Package Number M14A, M14D or N14A

Function Table

$Y = \overline{A}$

Input	Output
Α	Y
L	Н
Н	L

H = High Logic Level L = Low Logic Level **Absolute Maximum Ratings** (Note 1)

Storage Temperature Range -65°C to +150°C

88.0°C/W

118.5°C/W

Supply Voltage 7V Input Voltage 7V Typical θ_{JA} N Package M Package

Operating Free Air Temperature Range DM74ALS

M74ALS 0°C to +70°C

Recommended Operating Conditions

Symbol	Parameter	DM74ALS04B			Units
		Min	Nom	Max	1
V _{cc}	Supply Voltage	4.5	5	5.5	V
V _{IH}	High Level Input Voltage	2			V
V _{IL}	Low Level Input Voltage			0.8	V
I _{OH}	High Level Output Current			-0.4	mA
I _{OL}	Low Level Output Current			8	mA
T _A	Free Air Operating Temperature	0		70	°C

Note 1: The "Absolute Maximum Ratings" are those values beyond which the safety of the device cannot be guaranteed. The device should not be operated at these limits. The parametric values defined in the "Electrical Characteristics" table are not guaranteed at the absolute maximum ratings. The "Recommended Operating Conditions" table will define the conditions for actual device operation.

Electrical Characteristics

over recommended operating free air temperature range. All typical values are measured at V_{CC} = 5V, T_A = 25°C.

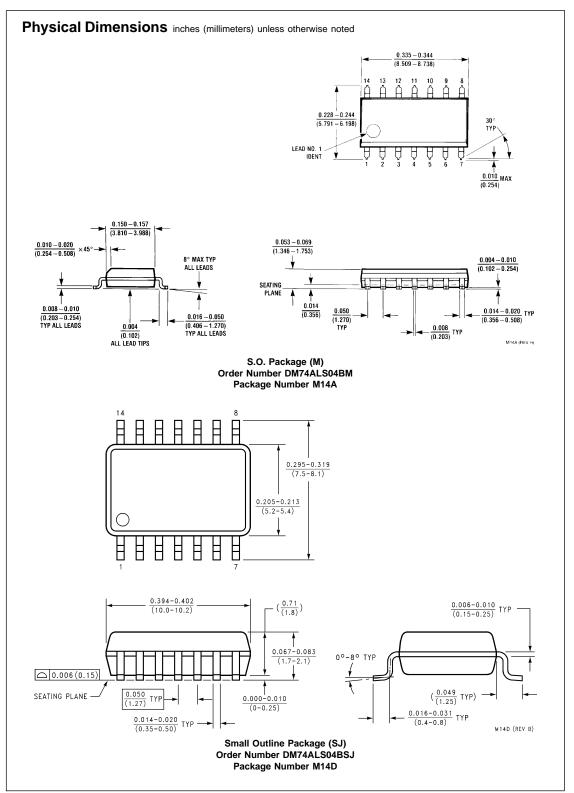
Symbol	Parameter	Conditions		Min	Тур	Max	Units
V _{IK}	Input Clamp Voltage	$V_{CC} = 4.5V, I_{I} = -18 \text{ mA}$				-1.2	V
V _{OH}	High Level Output	$I_{OH} = -0.4 \text{ mA}$		V _{CC} - 2			V
	Voltage	V _{CC} = 4.5V to 5.5V					
V _{OL}	Low Level Output	V _{CC} = 4.5V	74ALS		0.35	0.5	V
	Voltage		I _{OL} = 8 mA				
I _I	Input Current @ Max.	V _{CC} = 5.5V, V _{IH} = 7V				0.1	mA
	Input Voltage						
I _{IH}	High Level Input Current	V _{CC} = 5.5V, V _{IH} = 2.7V				20	μA
I _{IL}	Low Level Input Current	$V_{CC} = 5.5V, V_{IL} = 0.4V$				-0.1	mA
Io	Output Drive Current	V _{CC} = 5.5V	V _O = 2.25V	-30		-112	mA
I _{cc}	Supply Current	V _{CC} = 5.5V	Outputs High		0.65	1.1	mA
			Outputs Low		2.4	4.2	mA

Switching Characteristics

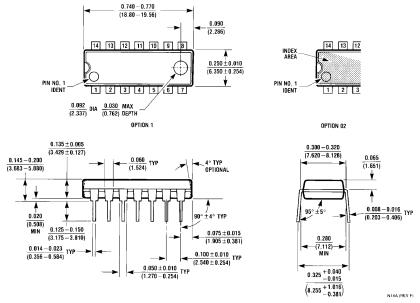
(Note 2) over recommended operating free air temperature range

Symbol	Parameter	Conditions	DM74ALS04B		Units	
			Min	Max	1	
t _{PLH}	Propagation Delay Time	V _{CC} = 4.5V to 5.5V	3	11	ns	
	Low to High Level Output	$R_L = 500\Omega$				
t _{PHL}	Propagation Delay Time	C _L = 50 pF	2	8	ns	
	High to Low Level Output					

Note 2: See Section 1 for test waveforms and output load.



Physical Dimensions inches (millimeters) unless otherwise noted (Continued)



Molded Dual-In-Line Package (N) Order Number DM74ALS04BN Package Number N14A

LIFE SUPPORT POLICY

FAIRCHILD'S PRODUCTS ARE NOT AUTHORIZED FOR USE AS CRITICAL COMPONENTS IN LIFE SUPPORT DE-VICES OR SYSTEMS WITHOUT THE EXPRESS WRITTEN APPROVAL OF THE PRESIDENT OF FAIRCHILD SEMI-CONDUCTOR CORPORATION. As used herein:

- 1. Life support devices or systems are devices or systems which, (a) are intended for surgical implant into the body, or (b) support or sustain life, and (c) whose failure to perform when properly used in accordance with instructions for use provided in the labeling, can be reasonably expected to result in a significant injury to the user.
- 2. A critical component in any component of a life support device or system whose failure to perform can be reasonably expected to cause the failure of the life support device or system, or to affect its safety or effectiveness.

Fairchild Semiconductor Corporation Americas Customer Response Center

Tel: 1-888-522-5372

Fairchild Semiconductor Europe

Fax: +49 (0) 1 80-530 85 86 Email: europe.support@nsc.com
Deutsch Tel: +49 (0) 8 141-35-0
English Tel: +44 (0) 1 793-85-68-56
Italy Tel: +39 (0) 2 57 5631

Ocean Centre, 5 Canton Rd. Tsimshatsui, Kowloon Hong Kong Tel: +852 2737-7200 Fax: +852 2314-0061

Fairchild Semiconductor

Hong Kong Ltd. 13th Floor, Straight Block,

National Semiconductor Japan Ltd. Tel: 81-3-5620-6175

Fax: 81-3-5620-6179

www.fairchildsemi.com