

# A Tallysman *Accutenna* TM TW2710 Magnet Mount Multi-Constellation Antenna

The TW2710 employs Tallysman's unique *Accutenna*™ technology covering the BeiDou B1, Galileo E1, GPS L1, GLONASS L1 and SBAS (WAAS, QZSS, EGNOS & MSAS) frequency band (1557 to 1606 MHz). ). It is especially designed for precision industrial, agricultural and military applications. It provides truly circular response over its entire bandwidth thereby producing superior multipath signal rejection.

The TW2710 has a low axial ratio, excellent phase linear response and a tight phase centre variation, providing the performance normally associated with higher priced antennas.

The TW2710 features a dual-feed wideband patch element, with one LNA per feed, a mid section Combiner and SAW filter, and a final output gain stage.

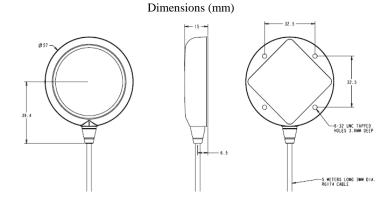
The TW2710 is housed in a compact, industrial-grade weather-proof, magnet mount enclosure, and is available with a variety of connectors and cable lengths.

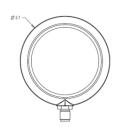
The antenna can be ordered without the magnet. In such cases, the magnet is replaced with a plastic plug to provide a smooth under surface

# **Applications**

- High Accuracy & Mission Critical GNSS
- Precision Agriculture, Mining & Construction
- Military & Security
- Avionics
- Law Enforcement & Public Safety
- Fleet Management & Asset Tracking

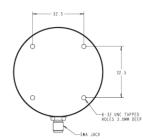








Dimensions (mm)



#### **Features**

- Covers B1 / E1 /L1 / G1 Frequencies
- Great axial ratio: 1 typ., 3 dB max
- Low noise LNA: ≤1 dB
- High rejection SAW filter
- LNA gain: 28 dB typ.
- Low current: 15 mA typ.
- Wide voltage input range: 2.5 to 16 VDC

#### **Benefits**

- Excellent multipath rejection
- Increased system accuracy
- Excellent signal to noise ratio
- Great out of band signal rejection
- Ideal for harsh environments
- RoHS compliant



# TW2710 Magnet Mount Multi-Constellation Antenna

**Specifications** Vcc = 3V, over full bandwidth, T=25°C

Antenna

Architecture Dual, Quadrature Feeds

2 dB Bandwidth 49 MHz Antenna Gain (with 100mm ground plane) 4.75 dBic

Axial Ratio at Zenith over full bandwidth <2 dB typ, ≤3 dB max

**Electrical** 

Architecture One LNA per feed line, mid section SAW filter

Filtered LNA Frequency Bandwidth 1557 to 1606 MHz

Polarization RHCP LNA Gain 28 dB min.

Gain flatness +/- 2 dB, 1557 to 1606 MHz

 Out-of-Band Rejection
 <1500 MHz</td>
 >40 dB

 <1540 MHz</td>
 >20 dB

 >1640 MHz
 >45 dB

 VSWR (at LNA output)
 <1.5:1</td>

VSWR (at LNA output) <1.5:1Noise Figure  $\le 1 \text{ dB typ.}$ 

Supply Voltage Range (over coaxial cable) +2.5 to 16 VDC nominal (12VDC recommended maximum)

Supply Current 15 mA typ., 22mA max. (@85°C)

ESD Circuit Protection 15 KV air discharge

**Mechanicals & Environmental** 

Mechanical Size 57 mm dia. x 15 mm H

Connectors Please refer to Ordering Information, below

Cable RG174
Operating Temp. Range -40°C to +85°C

Enclosure Radome: ASA Plastic, Base: Zamak white metal

Weight 110

Attachment Method Magnet or permanent (pre-tapped 4 x 6-32 UNC)

Environmental IP67 and RoHS compliant Shock Vertical axis: 50G, other axes: 30G

Vibration 3 axis, sweep = 15 min, 10 to 200 Hz sweep: 3G

# **Ordering Information**

TW2710 – Multi-Constellation antenna, 33-2710-xx-yyyy Where xx = connector type and yyyy = cable length in mm

Please refer to the Ordering Guide ( <a href="http://www.tallysman.com/wp-content/uploads/Current-Ordering-Guide.pdf">http://www.tallysman.com/wp-content/uploads/Current-Ordering-Guide.pdf</a>) for the current and complete list of available connectors.

### **Tallysman Wireless Inc**

106 Schneider Road, Unit 3 Ottawa ON K2K 1Y2 Canada

Tel 613 591 3131 Fax 613 591 3121 sales@tallvsman.com

The information provided herein is intended as a guide only and is subject to change without notice. This document is not to be regarded as a guarantee of performance. Tallysman Wireless Inc. hereby disclaims any or all warranties and liabilities of any kind. © 2011 Tallysman Wireless Inc. All rights reserved.