Features

Unregulated

Converters

- Power Sharing
- high 5.2kVDC/1minute Isolation
- Efficiency up to 85%
- Wide Operating Temperature Range from -40°C to +90°C
- UL 60950 (Pending)



RxxP22005D

2 Watt
SIP7 for
SIC Application









Description

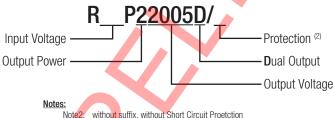
The RxxP22005D series features DC/DC converters which are especially designed for SiC mosfet drivers. The modules are available with input voltages of 5, 12, 15, or 24VDC with two asymmetric outputs of +20VDC and -5VDC. A special feature of this converter is output power sharing: the RxxP22005D can be used with equal power (asymmetrical current) or equal current (asymmetrical power) loads. The modules offer 3kVDC or 4kVDC isolation. The operating temperature range of -40C to +100°C (with derating) meets harsh environmental requirements.

Selection Guid	de				
Part Number	Input Voltage (VDC)	Output Voltage (VDC)	Output Current (mA)	Efficiency typ. typ. (%)	max. Capacitive Load (1) (µF)
R05P22005D	5	20/-5	50/-200 +/-80	82 83	47/680
R12P22005D	12	20/-5	50/-200 +/-80	82	47/680
R15P22005D	15	20/-5	50/-200 +/-80	83 84	47/680
R24P22005D	24	20/-5	50/-200 +/-80	84 85	47/680

Notes:

Note1: Max. capacitive load is tested at nominal input voltage and full load.

Model Numbering



Note2: without suffix, without Short Circuit Proetction add suffix "/P" for continuous short circuit protection

Examples: R05P22005D

R12P22005D/P

5Vin, 20/-5Vout, without SCP function
 12Vin, 20/-5Vout, with continuous SCP function

Specifications (measured at TA= 25°C, nominal Input and full load after warm-up time unless otherwise noted)

BASIC CHARACTERISTICS				
Condition	Min.	Тур.	Max.	
	-10%		+10%	
	20kHz	55kHz		
		0%		
		100mVp-p	200mVp-p	
	Condition	-10%	-10% 20kHz 55kHz 0%	

Notes:

Note3: Ripple and Noise is measured with a 20MHz badnwidth and a 0.1µF ceramic capacitor.

continued on next page

www.recom-power.com REV.: 0/2016 ECO-1



Series

Specifications (measured at T_A= 25°C, nominal Input and full load after warm-up time unless otherwise noted)



REGULATIONS		
Parameter	Condition	Values
Output Voltage Accuracy		± 5% max
Line Voltage Regulation	low line to high line, full load and 1%Vi	in ±1.2% typ .
Load Voltage Regulation	10% to 100% load	±6% typ. / ±10% max
Tolerance Envelope 5Vo +10% +10%	+10% +5%	20Vout +5%
10 50 Load (0 100 10	50 100 Load (%)

PROTECTIONS			
Parameter	Condition	Value	
Short Circuit Protection (SCP)	only with "/P" suffix	continuous, automatic recovery	
Isolation Voltage	I/P to O/P	5.2kVDC / 1 minute	
Isolation Capacitance		10pF max.	
Isolation Resistance		15GΩ min.	



Series

Specifications (measured at T_A= 25°C, nominal Input and full load after warm-up time unless otherwise noted)

0 L -40

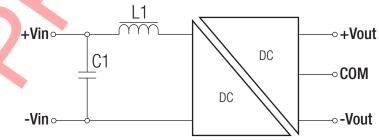
-20

ENVIRONMENTAL			
Parameter	Condition	Value	
Operating Temperature Range	free air convection, with derating	-40°C to +95°C	
Operating Humidity	non-condensing	5% - 95% RH max.	
Vibration		MIL-STD-202G	
MTBF	according to MIL-HDBK-217F +25°C +90°C	2079 x 10 ³ hours 723.5 x 10 ³ hours	
Derating Graph (@ nominal Vin at chamber and free air convection) 100 (%) 80 60			

Ambient Temperature (°C)

Safe Operating Area

SAFETY AND CERTIFICATIONS **Certificate Type** Report / File Number Standard **UL General Safety** UL-60950-1 (Pending) CAN/CSA General Safety C22.2 No. 60950 **EMI Compliance** Standard / Criterion Condition EN55022, Class B EMI with external components (see filter suggestions) **EMC Filtering - Suggestions for Class B**




Input Voltage	C1	L1
5VDC	10μF	4.7μH
12VDC	4.7μF	22µH
15VDC	4.7μF	22μΗ
24VDC	2.2µF	47μΗ

www.recom-power.com REV.: 0/2016 ECO-3



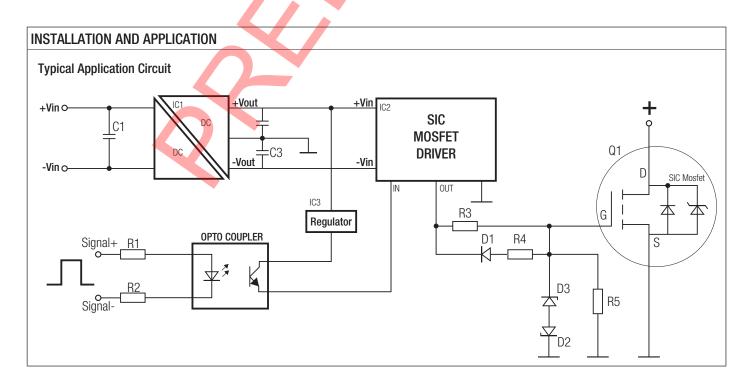
Series

Specifications (measured at TA= 25°C, nominal Input and full load after warm-up time unless otherwise noted)



Top View

2.54





Series

Specifications (measured at T_A= 25°C, nominal Input and full load after warm-up time unless otherwise noted)

PACKAGING INFORMATION			
Packaging Dimension (LxWxH)	Tube	520.0 x 22.3 x 12.0mm	
Packaging Quantity	Tube	25pcs	
Storage Temperature Range		-55°C to +125°C	
Storage Humidity		5% to 95% RH	



The product information and specifications are subject to change without prior notice. RECOM products are not authorized for use in safety-critical applications (such as life support) without RECOM's explicit written consent. A safety-critical application is defined as an application where a failure of a RECOM product may reasonably be expected to endanger or cause loss of life, inflict bodily harm or damage property. The buyer shall indemnify and hold harmless RECOM, its affiliated companies and its representatives against any damage claims in connection with the unauthorized use of RECOM products in such safety-critical applications.

www.recom-power.com REV.: 0/2016 ECO-5