muRata Capacitor Data Sheet

GRM1555C1H820JA01#

Recommended In Production General 125 Reflow RoHS REACH

< List of part numbers with package codes >

GRM1555C1H820JA01D , GRM1555C1H820JA01W , GRM1555C1H820JA01J

Shape

L size	1.0 ±0.05mm
W size	0.5 ±0.05mm
T size	0.5 ±0.05mm
External terminal width e	0.15 to 0.35mm
Distance between external terminals g	0.3mm min.
Size code in inch(mm)	0402 (1005)

PackagingSpecificationsMinimum quantityD180mm Paper taping10000J330mm Paper taping50000W180mm Paper taping (W8P1*)
* Width : 8mm, Pocket pitch : 1mm20000

"#" indicates a package specification code.

References

Mass (typ.)	
1 piece	1.6mg
180mm Reel	118g

Specifications

Capacitance	82pF ±5%
Rated voltage	50Vdc
Temperature characteristics (complied standard)	COG(EIA)
Temperature coefficient	0 ± 30ppm/
Temperature range of temperature characteristics	25 to 125
Operating temperature range	-55 to 125

🔔 Attention

1. This datasheet is downloaded from the website of Murata Manufacturing Co., Ltd. Therefore, it 's specifications are subject to change or our products in it may be discontinued without advance notice. Please check with our sales representatives or product engineers before ordering.

2. This datasheet has only typical specifications because there is no space for detailed specifications.

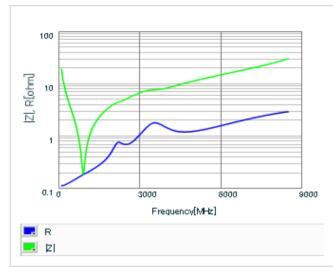
Therefore, please review our product specifications or consult the approval sheet for product specifications before ordering.

muRata Murata Manufacturing Co., Ltd.

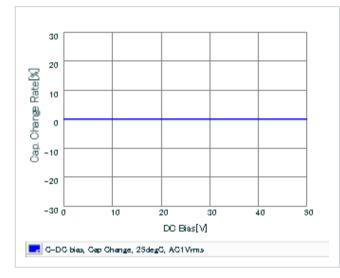
URL : http://www.murata.com/

Last updated: 2015/12/04

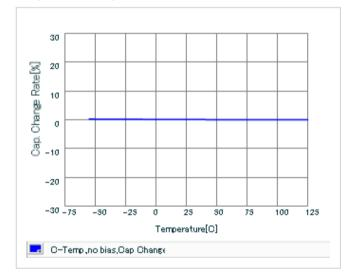
Frequency characteristics (ESR, Impedance)



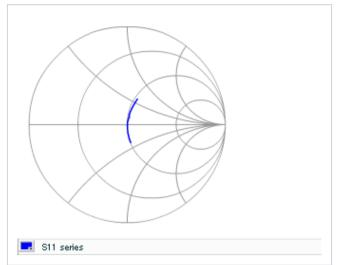


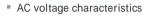


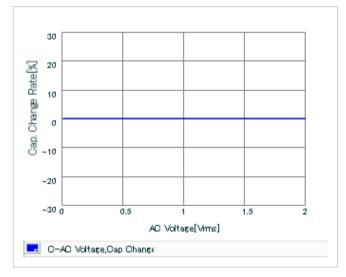
Capacitance - temperature characteristics



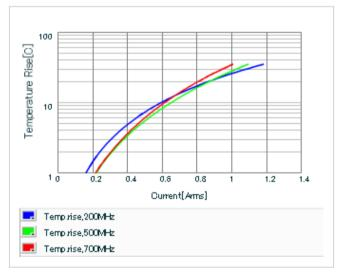








Calorific property by ripple current



This PDF data has only typical specifications because there is no space for detailed specifications.

Therefore, please reviewour product specifications or consult the approval sheet for product specifications before ordering.



muRata Murata Manufacturing Co., Ltd. Last updated: 2015/12/04