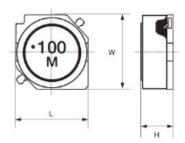
## **Spec Sheet**

# SMD Power Inductors (NS series)

## NS10145T2R2NNA



#### Features

- Item Summary
  2.2uH±30%, 6.64A, 10.1x10.1x4.5mm
- Lifecycle Stage
   Mass Production
- Standard packaging quantity (minimum)
   Taping Embossed 2000pcs(500pcs\*4reel)


#### Products characteristics table

Inductance	2.2 uH ± 30 %
Case Size (mm)	10.1x10.1
Rated Current (max)	6.64 A
Saturation Current (max)	8.91 A
Temperature Rise Current (max)	6.64 A
DC Resistance (typ)	8.5 mΩ
DC Resistance (max)	10.2 mΩ
LQ Measuring Frequency	100 kHz
Self Resonant Frequency (min)	43.9 MHz
Operating Temp. Range	-40 to +125 °C (Including-self-generated heat)
RoHS2 Compliance	Yes
REACH Compliance	Yes
Soldering	Reflow

#### External Dimensions

Dimension L	10.1 ±0.3 mm
Dimension W	10.1 ±0.3 mm
Dimension H	4.5 ±0.35 mm


## Recommended Land Patterns



2016.01.25

## SMD Power Inductors (NS series)

## NS10145T2R2NNA



Dimension unit: mm unit: inch

Length: 10.1 +/- 0.3 (0.398 +/- 0.012)

Width: 10.1 +/- 0.3 (0.398 +/- 0.012)

Height: 4.5 +/- 0.35 (0.177 +/- 0.014)

Inductance: 2.2 uH (test freq at 0.1MHz)
DC Resistance: 0.0085 / 0.0102 ohm (typ/max)

Saturation Current: 8.91 A (max) Temp. rise Current: 6.64 A (max)

Saturation current typical: 30% reduction from initial L value.

Temp rise Current typical: Temperature will rise by 40 deg C

