## Unidirectional And Bidirectional Transient Voltage Suppressor





### Features:

- · Low leakage
- · Uni and Bi-Directional unit
- · Excellent clamping capability
- Plastic material has UL recognition 94V-0
- Fast response time

### **Mechanical Data:**

Case : Molded Plastic

Polarity : Uni-Directional -type number and cathode band

Bi-Directional-type number only

Weight : 0.4 grams
Reverse Voltage : 6.8 to 600Volts
Power Dissipation : 600 Watts

### **Maximum Ratings and Electrical Characteristics:**

Rating at 25°C ambient temperature unless otherwise specified.

Single phase, half wave, 60Hz, resistive or inductive load.

For capacitive load, derate current by 20%

Characteristics	Symbol	Value	Unit
Peak Power Dissipation at T <sub>A</sub> = 25°C TP = 1ms (Note 1)	Ррк	Min. 600	Watts
Peak Forward Surge Current 8.3ms Single Half Sine-Wave Super Imposed on Rated Load (JEDEC Method)	lfsm	100	Amps
Steady State Power Dissipation at T <sub>L</sub> = 75°C Lead Lengths 0.375"(9.5mm),See Fig. 4	PM(AV)	5	Watts
Maximum Instantaneous Forward Voltage at 50A for Uni-Directional Devices only (Note 2)	VF	See Note 3	Volts
Operating Temperature Range	TJ	-55 to +150	°C
Storage Temperature Range	Tstg	-55 to +175	°C

#### Notes:

- 1. Non-repetitive current pulse ,per Fig. 5 and derated above  $T_A = 25^{\circ}C$  per Fig. 1.
- 2. 8.3ms single half-wave duty cycle=4 pulses per minutes maximum (uni-directional units only).
- 3. V<sub>F</sub> = 3.5V on P6KE6.8 thru P6KE200A devices.

Part N	umber	Reverse Standoff Voltage	Breakdown Voltage BV Lolts@lt			Max. Reverse Leakage	Max. Clamping Voltage	Max. Peak Pulse	Max. Voltage Temp. Variation
(UNI)	(BI)	VR(V)	Min.(V)	Max.(V)	It(mA)	IR(μA)	Vc(V)	Ipp(A)	mV/°C
-	P6KE12CA	10.2	11.4	12.6	1	5	16.7	36	0.078
P6KE13A	-	11.1	12.4	13.7	1	5	18.2	33	0.081
P6KE150A	-	128	143	158	1	5	207	2.9	0.108

www.element14.com www.farnell.com www.newark.com



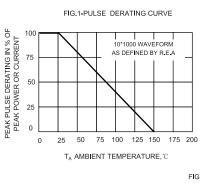
# Unidirectional And Bidirectional Transient Voltage Suppressor

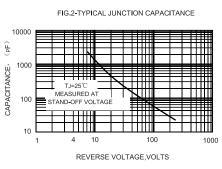


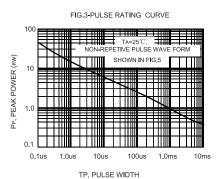
Part N	umber	Reverse Standoff Voltage	Breakdown Voltage BV Lolts@lt		Max. Reverse Leakage	Max. Clamping Voltage	Max. Peak Pulse	Max. Voltage Temp. Variation	
(UNI)	(BI)	VR(V)	Min.(V)	Max.(V)	It(mA)	IR(μA)	Vc(V)	Ipp(A)	mV/°C
-	P6KE15CA	12.8	14.3	15.8	1	5	21.2	28	0.084
P6KE16A	P6KE16CA	13.6	15.2	16.8	1	5	22.5	27	0.086
P6KE180A	P6KE180CA	154	171	189	1	5	246	2.4	0.108
P6KE18A	P6KE18CA	15.3	17.1	18.9	1	5	25.2	24	0.088
P6KE20A	-	17.1	19	21	1	5	27.7	22	0.09
P6KE22A	-	18.8	20.9	23.1	1	5	30.6	20	0.092
-	P6KE24CA	20.5	22.8	25.2	1	5	33.2	18	0.094
P6KE30A	P6KE30CA	25.6	28.5	31.5	1	5	41.4	14.4	0.097
P6KE33A	-	28.2	31.4	34.7	1	5	45.7	13.2	0.098
-	P6KE36CA	30.8	34.2	37.8	1	5	49.9	12	0.099
P6KE39A	P6KE39CA	33.3	37.1	41	1	5	53.9	11.2	0.1
P6KE62A	-	53	58.9	65.1	1	5	85	7.1	0.104
P6KE7.5A	-	6.4	7.13	7.88	10	500	11.3	53	0.061
-	P6KE8.2CA	7.02	7.79	8.61	10	200	12.1	50	0.065
-	P6KE9.1CA	7.78	8.65	9.55	1	50	13.4	45	0.068
-	P6KE200CA	171	190	210	1	5	274	2.2	0.108

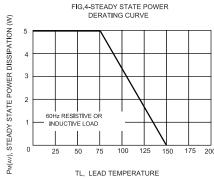
**Notes**: Suffix 'C' denotes bidirectional device . Suffix 'A' denotes 5% tolerance device .no suffix denotes 10% tolerance device 1. For bidirectional devices having VR of 10Volts and under ,the IR limit is doubled

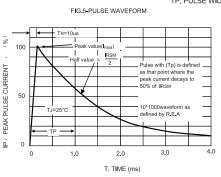
### **Ratings and Characteristic Curves**











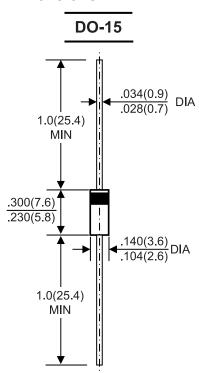
www.element14.com www.farnell.com www.newark.com



# Unidirectional And Bidirectional Transient Voltage Suppressor



#### **Dimensions:**



Dimensions: Inches (Millimetres)

### **Part Number Table**

Description	Part Number			
	P6KE12CA			
	P6KE13A			
	P6KE150A			
	P6KE15CA			
	P6KE16A			
	P6KE16CA			
	P6KE180A			
	P6KE180CA			
	P6KE18A			
	P6KE18CA			
	P6KE20A			
Unidirectional And Bidirectional Transient Voltage Suppressors	P6KE22A			
Transient Voltage Suppressors	P6KE24CA			
	P6KE30A			
	P6KE30CA			
	P6KE33A			
	P6KE36CA			
	P6KE39A			
	P6KE39CA			
	P6KE62A			
	P6KE7.5A			
	P6KE8.2CA			
	P6KE9.1CA			

Important Notice: This data sheet and its contents (the "Information") belong to the members of the Premier Farnell group of companies (the "Group") or are licensed to it. No licence is granted for the use of it other than for information purposes in connection with the products to which it relates. No licence of any intellectual property rights is granted. The Information is subject to change without notice and replaces all data sheets previously supplied. The Information supplied is believed to be accurate but the Group assumes no responsibility for its accuracy or completeness, any error in or omission from it or for any use made of it. Users of this data sheet should check for themselves the Information and the suitability of the products for their purpose and not make any assumptions based on information included or omitted. Liability for loss or damage resulting from any reliance on the Information or use of it (including liability resulting from negligence or where the Group was aware of the possibility of such loss or damage arising) is excluded. This will not operate to limit or restrict the Group's liability for death or personal injury resulting from its negligence. Multicomp is the registered trademark of the Group. © Premier Farnell plc 2012.



