



Note: This datasheet may be out of date. Please download the latest datasheet of PRG21BC1R0MM1RK from the official website of Murata

Manufacturing Co., Ltd.

http://www.murata.com/en-us/products/productdetail?partno=PRG21BC1R0MM1RK

PRG21BC1R0MM1RK





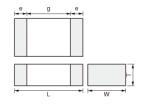




Appearance & Shape







Part Number	Dimensions (mm)				
rait Nulliber	L	W	Т	е	g
PRG15_RC	1.0±0.05	0.5±0.05	0.5±0.05	0.15 to 0.35	-
PRG18_RB	1.6±0.15	0.8±0.15	0.8±0.15	0.1 to 0.6	-
PRG21_RA	2.0±0.2	1.25±0.2	0.9±0.2	0.2 min.	0.5 min.
PRG21_RK	2.0±0.2	1.25±0.2	1.25±0.2	0.2 min.	0.5 min.



Features

1.Rapid operation to protect the circuit in an overcurrent condition abnormality such as a short circuit.

By removing the overcurrent condition, these products automatically return to the initial condition and can be used repeatedly.

- 2. Suitable for countermeasure to short circuit test in safety standard
- 3. Stable resistance after operation due to ceramic PTC
- 4.Similar size (0603 size) is possible due to the large capacity for electric power.
- 5.Possible to use these products as current limiting resistors with overcurrent protection functions
- 6.SMD type is helpful for miniaturizing circuits because of its small size and light weight
- 7.Lead is not contained in the terminations





Consumer Grade



Packaging Information

Packaging	Specifications	Minimum Order Quantity	
RK	180mm Embossed Tape	3000	

1 of 3

Attention

1. This datasheet is downloaded from the website of Murata Manufacturing Co., Ltd. Therefore, it's specifications are subject to change or our products in it may be discontinued without advance notice. Please check with our sales representatives or product engineers before ordering.

2. This datasheet has only typical specifications because there is no space for detailed specifications.

Therefore, please review our product specifications or consult the approval sheet for product specifications before ordering



URL: http://www.murata.com/

Last updated :2017/02/09

Note: This datasheet may be out of date.

 $\underline{ Please \ download \ the \ latest \ data sheet \ of \ PRG21BC1R0MM1RK \ from \ the \ official \ website \ of \ Murata}$

Manufacturing Co., Ltd. http://www.murata.com/en-us/products/productdetail?partno=PRG21BC1R0MM1RK

PRG21BC1R0MM1RK



Max. Voltage	16V
Hold Current	138mA
Measure Condition of Hold Current	(at +85°C)
Hold Current (2)	330mA
Measure Condition of Hold Current (2)	(at +25°C)
Trip Current	740mA
Measure Condition of Trip Current	(at +25°C)
Trip Current(2)	880mA
Measure Condition of Trip Current(2)	(at -20°C)
Max. Current	20000mA
Resistance (25°C)	1Ω
Resistance Value Tolerance (at 25°C)	±20%
Operating Temperature Range	-20°C to 85°C
Size Code (in mm)	2.0x1.25mm
Size Code (in inch)	0.8x0.5inch
Shape	SMD
Mass	0.014g

2 of 3

Attention

1. This datasheet is downloaded from the website of Murata Manufacturing Co., Ltd. Therefore, it's specifications are subject to change or our products in it may be discontinued without advance notice. Please check with our sales representatives or product engineers before ordering. 2.This datasheet has only typical specifications because there is no space for detailed specifications.

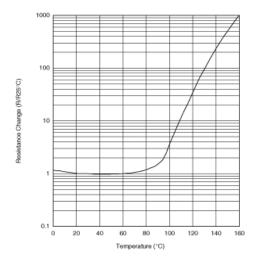
Therefore, please review our product specifications or consult the approval sheet for product specifications before ordering

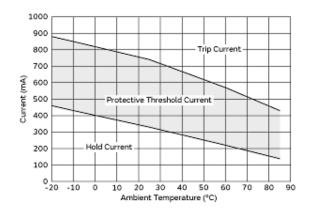


URL: http://www.murata.com/

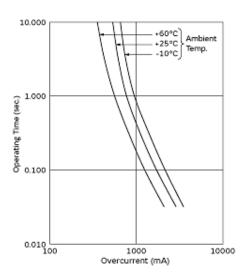
PRG21BC1R0MM1RK







Resistance-Temperature Charac.



Protective Threshold Current Range

Operating Time (Typical Curve)

3 of 3

Attention

1. This datasheet is downloaded from the website of Murata Manufacturing Co., Ltd. Therefore, it's specifications are subject to change or our products in it may be discontinued without advance notice. Please check with our sales representatives or product engineers before ordering.

2. This datasheet has only typical specifications because there is no space for detailed specifications.

Therefore, please review our product specifications or consult the approval sheet for product specifications before ordering

