

**QUICK REFERENCE DATA** 

Sensor type Output type

Dimensions

Market appliance

Vishay Spectrol

## <sup>7</sup>/<sub>8</sub>" (22.2 mm) Ten Turn Wirewound **Precision Potentiometer with a Plastic Shaft**



02
֡

ROTATIONAL, multi turn wirewound

Output by turrets

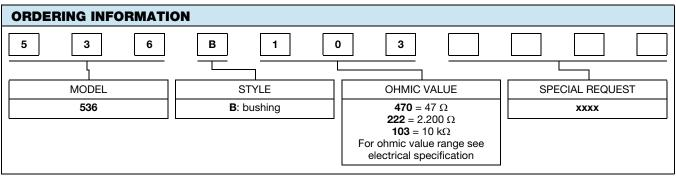
Industrial <sup>7</sup>/<sub>8</sub>" (22.2 mm)

#### **FEATURES**

- 10 star
- Plastic
- Rugged integrated construction
- 0.25 % linearity
- Material categorization: for definitions of compliance please see www.vishav.com/doc?99912

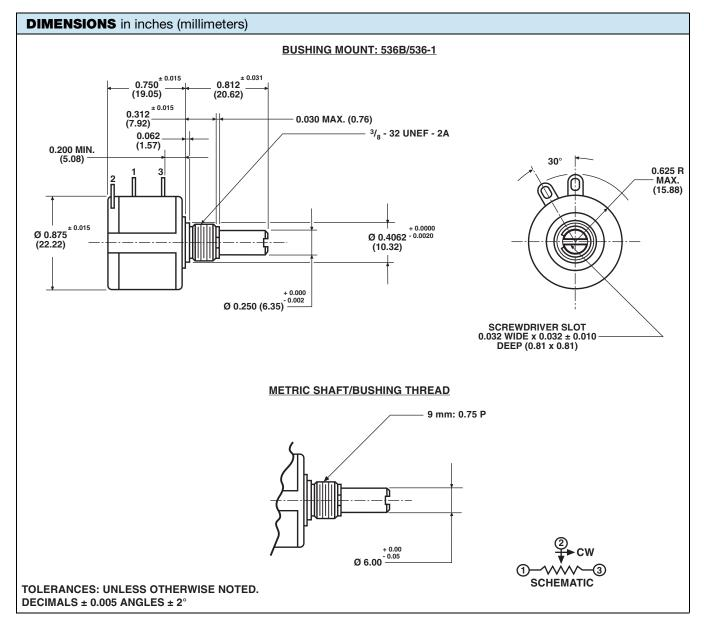
neg	(Pb)
ndard resistance values	PO
shaft	RoHS
	COMPLIANT

PARAMETER	
Total resistance	Range 100 $\Omega$ to 100 k $\Omega$ , tolerance ± 5 %
Linearity (independent)	± 0.25 %
Noise	100 Ω ENR maximum
Electrical angle	3600° +10° - 0°
Power rating	2.0 W at 70 °C derated to zero at 125 °C
Insulation resistance	1000 MΩ minimum, 500 V <sub>DC</sub>
Dielectric strength	1000 V <sub>RMS</sub> , 60 Hz
Absolute minimum resistance	Not to exceed 0.10 % of total resistance or 1 $\Omega$ , whichever is greater
Temperature coefficient	20 ppm/°C (wire only)
End voltage	0.25 % of total applied voltage maximum



PART NUMBER DESCRIPTION (for information only)			
536-	1-	103	xxxx
MODEL	STYLE	OHMIC VALUE	SPECIAL
	<b>B</b> : 1		





MECHANICAL SPECIFICATIONS			
PARAMETER			
Rotation	3600°	+10° -0°	
Torque (maximums)	STARTING         RUNNING           0.5 oz in (36.00 g - cm)         0.4 oz in (28.80 g - cm)		
Mechanical runouts Shaft (TIR) Pilot dia. (TIR) Lateral runout (TIR) Shaft end play Shaft radial play	0.005" (0.13 cm) 0.003" (0.08 cm) 0.005" (0.13 cm) 0.010" (0.25 cm) 0.005" (0.13 cm)		
Weight (maximum)	0.75 oz. (21.26 g)		
Stop strength	75 oz in (static) (5.4 kg - cm)		



www.vishay.com

# Vishay Spectrol

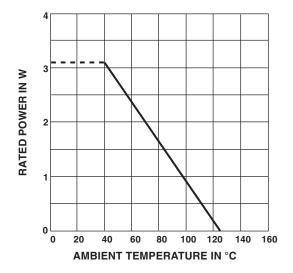
MATERIAL SPECIFICATIONS		
Front lid	Stainless steel and nickel plated brass bushing	
Housing	Thermoplastic nylon glass filled	
Rear lid	Thermo-glass filled	
Shaft	Thermo-glass filled	
Terminals	Brass plated for solderability	
Mounting hardware Lockwasher internal tooth: Panel nut:	Steel nickel plated Brass, nickel plated	

ENVIRONMENTAL SPECIFICATIONS		
Vibration	15 g thru 2000 Hz	
Shock	50 <i>g</i>	
Rotational life	1 million shaft revolutions	
Load life	900 h	
Operating temperature range	-55 °C to +125 °C	

#### Note

 Nothing stated herein shall be construed as a guarantee of quality or durability.

#### **POWER RATING CHART**



RESISTA	RESISTANCE ELEMENT DATA			
STANDARD RESISTANCE VALUES (Ω)	RESOLUTION (%)	OHMS PER TURN	MAXIMUM CURRENT AT 70 °C AMBIENT (mA)	MAXIMUM VOLTAGE ACROSS COIL (V)
100	0.060	0.0603	141.0	14.1
200	0.037	0.0746	100.0	20.0
500	0.031	0.1520	63.2	31.6
1K	0.025	0.2459	44.7	44.7
2K	0.021	0.4113	31.6	63.2
5K	0.016	0.8206	20.0	100.0
10K	0.017	1.7230	14.1	141.0
20K	0.015	3.0160	10.0	200.0
50K	0.009	4.6690	6.32	316.0
100K	0.007	7.4560	4.47	447.0

MARKING	
Unit identification	Units shall be marked with Vishay Spectrol name and model no, resistance, resistance tolerance, linearity, terminal identification and date code.  Example of a marking for a standard part: 536-1-1-502



### **Legal Disclaimer Notice**

Vishay

### **Disclaimer**

ALL PRODUCT, PRODUCT SPECIFICATIONS AND DATA ARE SUBJECT TO CHANGE WITHOUT NOTICE TO IMPROVE RELIABILITY, FUNCTION OR DESIGN OR OTHERWISE.

Vishay Intertechnology, Inc., its affiliates, agents, and employees, and all persons acting on its or their behalf (collectively, "Vishay"), disclaim any and all liability for any errors, inaccuracies or incompleteness contained in any datasheet or in any other disclosure relating to any product.

Vishay makes no warranty, representation or guarantee regarding the suitability of the products for any particular purpose or the continuing production of any product. To the maximum extent permitted by applicable law, Vishay disclaims (i) any and all liability arising out of the application or use of any product, (ii) any and all liability, including without limitation special, consequential or incidental damages, and (iii) any and all implied warranties, including warranties of fitness for particular purpose, non-infringement and merchantability.

Statements regarding the suitability of products for certain types of applications are based on Vishay's knowledge of typical requirements that are often placed on Vishay products in generic applications. Such statements are not binding statements about the suitability of products for a particular application. It is the customer's responsibility to validate that a particular product with the properties described in the product specification is suitable for use in a particular application. Parameters provided in datasheets and / or specifications may vary in different applications and performance may vary over time. All operating parameters, including typical parameters, must be validated for each customer application by the customer's technical experts. Product specifications do not expand or otherwise modify Vishay's terms and conditions of purchase, including but not limited to the warranty expressed therein.

Except as expressly indicated in writing, Vishay products are not designed for use in medical, life-saving, or life-sustaining applications or for any other application in which the failure of the Vishay product could result in personal injury or death. Customers using or selling Vishay products not expressly indicated for use in such applications do so at their own risk. Please contact authorized Vishay personnel to obtain written terms and conditions regarding products designed for such applications.

No license, express or implied, by estoppel or otherwise, to any intellectual property rights is granted by this document or by any conduct of Vishay. Product names and markings noted herein may be trademarks of their respective owners.

Revision: 13-Jun-16 1 Document Number: 91000