Tektronix[®]

TekSmartLab[™] TBX3000A, TSL3000B Datasheet





TekSmartLab is the industry's first network-based instrument management solution for teaching labs, enabling a more efficient lab experience. With the TekSmartLab, instructors, students, and lab managers all benefit from improved connectivity, workflow, and automation.

Key features

- · Easy to setup with industrial reliability
- Intuitive instructor course exercise organization
- Centralized monitoring and remote assistance
- Online editing and submission of test reports
- Automatic instrument asset information recording

Key benefits

- Lab managers can efficiently manage lab instruments:
 - Setup configurations of large fleets of instruments with one click
 - o Capture instrument asset information automatically
- Instructors can manage teaching work flow more efficiently:
 - Instrument configuration can be saved and distributed to all the instruments when required
 - Monitor and control the lab instruments remotely to assist the students
 - Define report templates and have them load automatically when students are using smart devices
- Students can interact with their lessons seamlessly:
 - Retrieve and save test results wirelessly via smart devices
 - Edit and submit test reports electronically
 - Download materials that are on the lab server (lab procedures, videos, and more)

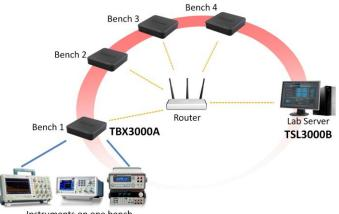
Applications

Basic teaching laboratory

TekSmartLab network diagram

In traditional teaching labs, connecting instruments to a network can be challenging, building an internal network through cables is tedious, and many lab instruments do not have a LAN port.

Tektronix TekSmartLab is different: On each bench, the TBX3000A connects and controls instruments through USB cables, and communicates with the TSL3000B software on the lab server via the wireless network. The TBX3000A has a LAN port (standard), and can support a WI-FI connection when equipped with a compatible USB-WIFI dongle.



Instruments on one bench

On the lab server, the TSL3000B communicates with the TBX3000A on each bench. The TSL3000B gives instructors centralized control of large fleets of instruments and gives students the ability to retrieve test results, and edit test reports online.

Easy to setup with industrial reliability

TekSmartLab can be easily setup via WI-FI without laying LAN cables. Without any configuration, instruments are recognized automatically by the system when they are connected to the system.

For the labs which have already equipped with Tektronix and Keithley instruments, instructors can smoothly update their labs to TekSmartLab as most of the Tektronix and Keithley teaching lab instruments are supported, even some instruments that have been phased out in the last five years (see *Specifications*).

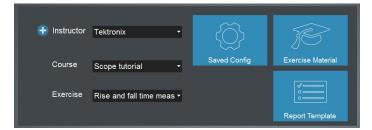
Instead of controlling all the instruments by lab server directly, the TBX3000A on each bench controls the instruments connected to it. Using the TekSmartLab is an efficient and stable way to work. The TBX3000A, which is based on the Tektronix oscilloscope platform, works seamlessly with Tektronix and Keithley instruments, assuring the industrial reliability of the entire system.

Course and exercise based applications

TekSmartLab uses an instructor - course - exercise oriented hierarchy, an organization familiar to instructors at most universities: Instructors have different courses, and within each course there are different exercises. New exercises are easily created using the instructor name and course name, and easily selected with the same information.



Applications, like saved configuration, exercise material sharing, and report templates, for instance, are linked to specific exercises.



Centralized configuration

Instructors can setup the configurations of the instruments and distribute them to over 100 instruments with a single click. Instrument configuration changes can be made and delivered anytime; for example, the Autoset function can be disabled to encourage students to learn how to manually adjust an oscilloscope to display the correct waveform.



Instrument configuration can also be saved into a specific exercise and recalled when the exercise is selected.



When the TBS1000B-EDU series oscilloscopes are connected to the system, the courseware contents, as well as instrument firmware, can be updated remotely, a manual update for each instrument via USB thumb drives before.

Centralized monitoring and remote assistance

With TekSmartLab, the physical bench layout and lab layout is easily emulated: The number and type of the instruments on the bench can be setup, and the location of each bench within the lab can be customized.





Instructors can easily monitor the status of all instruments during the experiment: Green signifies that the instrument is working, gray signifies no connection, and red signifies an error. An instructor can check on or help a specific bench by clicking the corresponding bench icon.



Clicking a bench icon displays the readouts and key configuration settings for the instruments on that bench.



Retrieving and saving test reports online

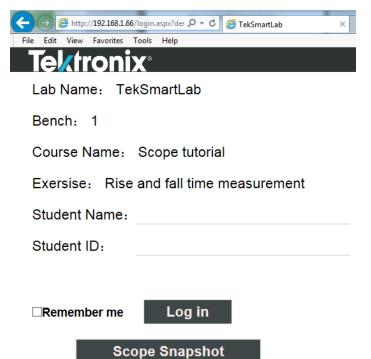
In a traditional teaching lab, when students need to save test results they typically take snapshots of oscilloscopes and download those to a USB thumb drive or, more often, use a mobile device to take the picture. The result is that the quality of test results is not consistent and test results are difficult to archive for future access.

TekSmartLab provides a more intelligent approach for editing and submitting test reports online: The TSL3000B server software creates a web page available in the local network for each bench. Each web page can be conveniently accessed by bench-specific IP address.

With TSL3000B, instructors can change the IP address to QR (quick response) codes, and place it permanently as a printed sticker on each bench.



Students can login in to the web page using their mobile device to scan the QR code or by inputting the IP address in the web browser of their laptops. Once logged in, students can easily edit and submit test reports online.



When students create a new test report, the report template, created by instructor and saved on the server, is loaded automatically.



When students edit their test reports, test results, like snapshots of the oscilloscope retrieved wirelessly, can be inserted at any time.



The test report can be downloaded locally or archived on the lab server for future access.

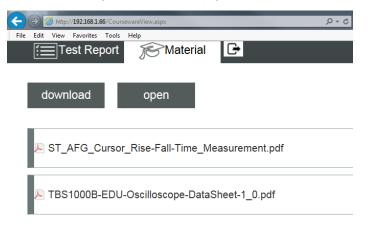
	Start Instructor Exercise	Domisilar, April	Cou	States and States and States and	ler, April 21, 2016	
	Student Na	ime	Stud	dent ID		Query
Date	instructor	Course Name	Exercise	Bench No.	Student Name	Student ID
2016-04-21 10:28.47	Tektronu	Scope tutonal	Rise and fail time measure	em 1	Tom	C123456
		Scope tutorial	Rise and fall time measure			
2015-04-21 10:29 40	Teidronix	Scope futortal	Rise and fail time measure	sra 3.		
				in 4		
			Rise and fail time measure			
		Scope tutorial	Rise and fail time measure		Mike Edwald	
						0223212
2016-04-21 10 28 47	Tektronix	Scope lutorial	Rise and fall time measure	enti 8	Tina Tang	C123225
2016-04-21 10 29:09		Scope Infortal	Rise and fall time measure	HTL A	Gary Wee	
	Tektronix	Scope futorial	Rese and fail time measure	sm. 10	Chelsa Tang	
			Rise and fall time measure		Marry Ying	
					Patrick Ma	
		Scope tutorial	Rise and tail time measure			
		Scope tutorial	Rise and fall time measure		Richeal CHEN	
			Rise and fall time measure		Jacky Wang	
					Tony Wu	
					Detail Exp	at Export Report Files

Sharing exercise material online

TekSmartLab integrates FTP into the distribution of materials, allowing instructors to easily share any type of exercise materials, whether they are PowerPoint, Word, or even video, to students efficiently.

< Back					- 8 X
		Exercise Mater	ial		
	artroduction TekSmartLab server can work as an FTP serve you i date to download if from the web page of their device index etc.	can add the material here so that the st s. The material can be in the format of	udents are ppt, word,		
	Name	Date	Туре	500	
	ST_AFG_Cursor_Rise-Fall-Time_Measurement.pdf	4/20/2016 11:28 40 AM	paf	76414 Bytes	
	TBS10008-EDU-Oscilloscope-DataSheet-1_0.pdf	8/27/2014 11:29:44 AM	paf	777537 Bytes	
l					ļ
					3
				Add Dokte	

Once instructors load exercise materials onto the lab server, students can download them though the lab server web page onto their smart devices.



Automatic instrument asset information recording

In conventional teaching labs, the asset manager manually checks and records information such as instrument model numbers, serial numbers, and locations. Detailed information like the length of usage can only be estimated by experience or by keeping usage logs.

The TekSmartLab solution automatically records and displays asset information, including time in use. Just one click archives the asset and usage information. TekSmartLab dramatically increases asset management accuracy compared to previous methods and makes managing lab assets much more efficient.

		Asset Mana	agement		
	2016-04-11	• Stop	2016-04-2		
Bench N	a	Model	Number		Query
Start	Stap	Dench No.	Model Number	Serial Number	Utility Time(min) +
2016-04-20 09:56:48					
2016-04-19 16 09 17	2016-04-19 16:13:31		TDS 2024C	C018469	
2016-04-19 16:09 17	2016-04-19 16:14:41				
2016-04-20 09:21:57	2015-04-20 09:45:14			C040454	
2916-04-19 09.47.48	2016-04-19 14:36:56			C046804	
			AFG1022		
2016-04-19 14:56:26					
2016-04-19 16:13:19					
2016-04-19 14:56:26	2016-04-20 17 31 25		MODEL 2100		
				C080469	
			AFG9022C	C046580	
	2016-04-20 09-46-14		TBS 12928		
2016-64-19 16:13:20	2016-04-20 09:46:14		TBS 12028-EDU		
	2015-04-20 09 65 14				
			AFG3021B		

Sample TekSmartLab configuration

The following shows a sample setup of a TekSmartLab system with 15 benches and 60 instruments connected through WI-FI.

ltem	Quantity	Supplier	Comments
TSL3000B	1	Tektronix	One per lab, installed on lab server.
TBX3000A	15	Tektronix	One per bench.
Instruments	60	Tektronix	Supported Tektronix or Keithley instruments, one oscilloscope, one arbitrary function generator, one digital multimeter, and one power supply per bench. Option 2231A-001 required for the power supply 2231A-30-3.
USB WIFI dongle	15	Provided by customer	Compatible USB-WIFI dongle, like TP- LINK WN823N. Installed on TBX3000A.
WIFI router 1	1	Provided by customer	TP-LINK TL-ER604W or other WIFI Router that can meet WI-FI networking requirements.
Lab server	1	Provided by customer	Refer to system requirements.

To use WI-FI on systems with more than 15 benches, it is recommended to setup the WI-FI network by wired router and access points instead of a WIFI router.

Specifications

All specifications are guaranteed unless noted otherwise. All specifications apply to all models unless noted otherwise.

TBX3000A characteristics

General characteristics					
Max instruments connected	6, by USB cables				
Compatible USB-WIFI dongle	TP-LINK TL-WN823N, Netgear WNA1000M, WNA3100M				
LAN Port	1				
LED	6 - Instrument status indicators				
	1 – Wi-Fi connection status indic	cator			
	1 – System status indicator				
Environmental characteristics					
Temperature	Operating. 0 °C to 40 °C				
	Non-operating20 °C to +60 °	C			
Humidity	Operating. (Low) 0 °C to 40 °C, 10% to 90% relative humidity				
Altitude	Non-operating. (High) 40 °C to Operating. Up to 3,000 m (10,0		(Low) 0 °C to 40 °C, 5% to 90% relative humidity.		
	Non-operating. Up to 15,240 m (50,000 ft.)				
Regulatory compliance					
EMC compliance	EN61326, Class A.				
Power consumption	Maximum 15 W				
Physical characteristics	Dimension	mm	in		
	Height	31	1.22		
	Width	127	5.0		
	Depth	127	5.0		
	Weight	kg	lb		
	Net	0.24	0.53		
	Shipping	1.07	2.36		

Maximum benches supported	100
Maximum instruments supported	600 (six instruments per bench)
Bench layout emulation	Select bench layout template (from 1 to 6 instruments), select instrument type
Laboratory layout emulation	Add, Delete, Bench Number
Large fleet configuration	By exercise, by instrument type

TekSmartLab TBX3000A TSL3000B

Supported instruments	
Oscilloscopes	Tektronix TBS1000B-EDU series
	Tektronix TDS2000C series
	Tektronix DPO/MSO2000B series (oscilloscope function only)
	Tektronix MDO3000 series (oscilloscope function and spectrum analyzer function only)
Arbitrary function generators	Tektronix AFG1000 series
	Tektronix AFG2021
	Tektronix AFG3000C series
Digital multimeters	Keithley DMM2110
	Keithley DMM2100
	Tektronix DMM4000 series
Power supplies	Keithley 2230G(J)-30-1
	Keithley 2220G(J)-30-1
	Keithley 2220(J)-30-1
	Keithley 2230(J)-30-1
	Keithley 2231A-30-3 (requires Option 2231A-001)
Discontinued instruments	Tektronix TDS1000B series
	Tektronix TDS1000C-SC series
	Tektronix TDS1000C-EDU series
	Tektronix TBS1000
	Tektronix DPO/MSO2000
	Tektronix AFG3021B
	Tektronix AFG3022B
	Tektronix AFG3011
	Tektronix AFG3101
	Tektronix AFG3102
	Tektronix AFG3251
	Tektronix AFG3252

Datasheet

Test report edit functions	Create a new report, edit text, insert oscilloscope snapshot, insert instrument setting, submit report, download report			
Created test report format	HTML			
Test report template format	docx			
Web browser access	Support			
QR code generation	Support			
Test report online editing and submitting function				
	Output ON/OFF			
Power supply functions	Set/Check setting voltage/current Check output voltage/current (resolution 3 decimal digits)			
Dower oursely functions				
	Check measurement result			
Digital Multimeter functions	Set/Check measurement function: DCI, DCV, ACI, ACV, Ohm (2-wires) Set/Check Auto/Manual range			
Digital Multimator functions				
	Output ON/OFF			
	Set/Check modulating type: AM, FM, PM, Sweep, Burst			
(AFG) functions	Set/Check carrier frequency, amplitude, pulse width (for Pulse only)			
Arbitrary Function Generator	Set/Check carrier waveform (support Sine, Pulse, Ramp, Square waveforms)			
	Spectrogram ON/OFF			
	Manual/Peak markers ON/OFF			
	Waveform update			
	Set/Check RBW mode, RBW value, window			
(MDO3000 series only)	Set/Check reference level			
Spectrum Analyzer funtions	Set/Check start/stop frequency, center frequency, span			
	Courseware contents and firmware remote update (support for the TBS1000B-EDU series only)			
	Autoset			
	Autoset Enable/Disable			
	Waveform update (analog channel only)			
	Check/Save snapshot			
	Set/Check measurement (Frequency, Period, Rise time, Fall Time, Positive Pulse Width, Negative Pulse Width, Peak to Peak, Amplitude, Maximum, Minimum, High, Low, Positive Overshot, Negative Overshot, Mean, RMS)			
	Set/Check cursors (support time and amplitude mode only)			
	Set/Check trigger level (support Edge trigger only)			
	Set/Check horizontal/vertical resolution and scale			
	Set/Check input attenuation			
	Set/Check input coupling (AC, DC, Ground)			
	Digital channel ON/OFF (MSO2000 and MDO3000 with digital channel option only)			
Oscilloscope functions	Analog channel ON/OFF			
•				

System requirements	
Operating system	Win 7 Professional, Enterprise or Ultimate
CPU	Dual core 2.3 GHz or above
RAM	4 GB DDR3 or above
Hard disk	200 GB (minimum)
Screen resolution	1366 x 768 or above
Web service	IIS6.0 or above (supplied with system)
Database	SQL Server 2014 Express (free download from the Microsoft website)
WI-FI networking requirements (for labs with 15 benches)	802.11n, 2.4 GHz, 300 Mbps data transfer rate
Signal level	>= -50 dBm
Signal to noise	>= 35 dB
Max clients accessed	>=31 (15 clients are TBX3000A, 15 clients are students' mobile devices, and one client for the lab server)

Ordering information

TekSmartLab™

TBX3000A	TekSmartLab [™] hardware
TSL3000B	TekSmartLab [™] software

TBX3000A power plug options

A0	North America
A1	Universal EURO
A2	United Kingdom
A3	Australia
A4	240v North America
A5	Switzerland
A6	Japan
A10	China
A11	India
A12	Brazil
A99	No Power Cord or AC Adapter

TBX3000A service options

R5

Repair Service 5 years

TBX3000A warranty

Warranty

3 years



Tektronix is registered to ISO 9001 and ISO 14001 by SRI Quality System Registrar.

Datasheet

ASEAN / Australasia (65) 6356 3900 Belgium 00800 2255 4835* Central East Europe and the Baltics +41 52 675 3777 Finland +41 52 675 3777 Hong Kong 400 820 5835 Japan 81 (3) 6714 3010 Middle East, Asia, and North Africa +41 52 675 3777 People's Republic of China 400 820 5835 Republic of Korea +822 6917 5084, 822 6917 5080 Spain 00800 2255 4835* Taiwan 886 (2) 2656 6688 Austria 00800 2255 4835* Brazii +55 (11) 3759 7627 Central Europe & Greece +41 52 675 3777 France 00800 2255 4835* India 000 800 650 1835 Luxembourg +41 52 675 3777 The Netherlands 00800 2255 4835* Poland +41 52 675 3777 Russia & CIS +7 (495) 6647564 Sweden 00800 2255 4835* United Kingdom & Ireland 00800 2255 4835* Balkans, Israel, South Africa and other ISE Countries +41 52 675 3777 Canada 1 800 833 9200 Denmark +45 80 88 1401 Germany 00800 2255 4835* Italy 00800 2255 4835* Mexico, Central/South America & Caribbean 52 (55) 56 04 50 90 Norway 800 16098 Portugal 80 08 12370 South Africa +41 52 675 3777 Switzerland 00800 2255 4835* USA 1 800 833 9200

* European toll-free number. If not accessible, call: +41 52 675 3777

For Further Information. Tektronix maintains a comprehensive, constantly expanding collection of application notes, technical briefs and other resources to help engineers working on the cutting edge of technology. Please visit www.tek.com.

Copyright [©] Tektronix, Inc. All rights reserved. Tektronix products are covered by U.S. and foreign patents, issued and pending. Information in this publication supersedes that in all previously published material. Specification and price change privileges reserved. TEKTRONIX and TEK are registered trademarks of Tektronix, Inc. All other trade names referenced are the service marks, trademarks, or registered trademarks of their respective companies.

06 May 2016 61W-60019-2

ES)

www.tek.com

Tektronix[®]