

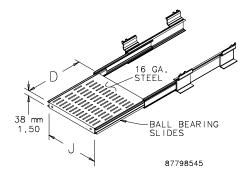
RACK MOUNT PULL-OUT SHELF

The Rack Mount Pull-Out Shelf allows easy access to shelf-mounted devices. Shelf is 16-gauge steel with 12-gauge steel supports. The entire assembly is finished with RAL 7035 textured light-gray polyester powder paint. The shelf mounts to the front surface of front and back rack angles.

When mounted directly to a frame, load rating is 150 lb. (68 kg) with four rack angle mountings and 75 lb. (34 kg) with front rack angle mounting.

Rack accessories that are shorter than the enclosure depth can be mounted to rack angles or frame accessory brackets attached to grid straps. Order these items separately.

BULLETIN: P20



	D	J	Shelf Extension	
Catalog Number	mm/in.	mm/in.	mm/in.	Fits Rack Width
P19SHP68	661	403	670	19 in.
	26.02	15.87	26.50	
P19SHP810	761	403	770	19 in.
	29 96	15.87	30.00	

TOOL-LESS SHELF



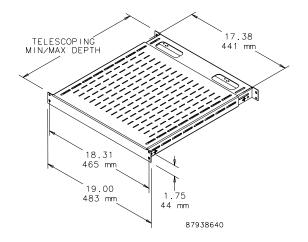
An easy-to-install tool-less vented 19-in. shelf. Mounts onto rack angles that have EIA-spaced square holes (.375 in.). Shelf slides open and provides a variable-sized, continuous surface for equipment. Back of shelf has oval cutouts for power and data cables. Accessory hole patterns at back of shelf fit small and large D-rings to help manage cable. Made of steel with a 150 lb. (68 kg) static load rating. Available with RAL 9005 black or RAL 7035 gray polyester powder coat finish.

Note: For square-hole rack angles only!

BULLETIN: DACCY

Catalog Number	Description	Finish	Minimum Depth mm/in.	Maximum Depth mm/in.	Rack Angle Type
D19FVT69G	Shelf, vented, 19 in. tool-less	Gray	495 19.50	851 33.50	Square hole only
D19FVT912G	Shelf, vented, 19 in. tool-less	Gray	792 31 20	1151 45.30	Square hole only

Minimum and maximum depth measured from rack angle to rack angle.





RACK-MOUNT FIXED SHELF

APPLICATION

The Rack Mount Frame Shelf mounts to the front and rear rack angles to provide a stationary surface for equipment.

SPECIFICATIONS

- Mounts to front and rear rack angles
- Ventilation slots in shelf surface
- 14-gauge (1.75mm) steel shelf with 12-gauge (2.5mm) supports
- Adjustable to fit a multi-depth enclosures or rack angle placements.
- Mounting hardware included

FINISH

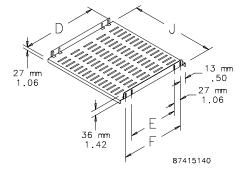
- Polyester powder paint; RAL 7035 textured light gray standard
 Custom colors available

LOAD RATING

150 lb (68 kg)

BULLETIN: P20

	D	E	F	J	Fits Rack
Catalog Number	mm/in.	mm/in.	mm/in.	mm/in.	Width
P19SH5	349	265	318	477	19 in.
	13.74	10.43	12.54	18.78	
P19SH6	449	365	418	477	19 in.
	17.68	14.36	16.47	18.78	
P19SH8	649	565	618	477	19 in.
	25.55	22.4	24.35	18.78	
P19SH9	749	665	718	477	19 in.
	20 /0	2/ 17	20.20	10.70	



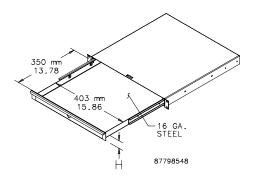
RACK-ANGLE MOUNTED DRAWER



Steel drawer for 19-in. rack-angle mounting. Mounts to the front surface of the rack angles. Integral steel box contains the drawer and protects surrounding internal equipment. Extends 13 in. (330 mm) on ball bearing slides. Front includes handle and key lock. Finish is RAL 7035 textured light-gray polyester powder paint. Mounting hardware is included.

BULLETIN: P20

Catalog Number	H (mm)	H (in.)	Fits Rack Width	Rack Units
P19DR1US	43	1.69	19 in.	1
P19DR2US	88	3.47	19 in.	2
P19DR3US	132	5.20	19 in.	3

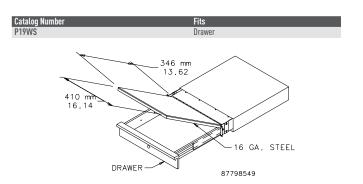


WRITING SURFACE



A 16-gauge steel cover mounts on top of the drawer to serve as a writing surface and drawer cover. Finish is RAL 7035 textured lightgray polyester powder paint.

BULLETIN: P20





FRAME ACCESSORY BRACKETS



APPLICATION

Frame Accessory Brackets mount directly to the PROLINE G2 frame and are used in place of rack angles to mount rack accessories such as shelves and pull-out shelves.

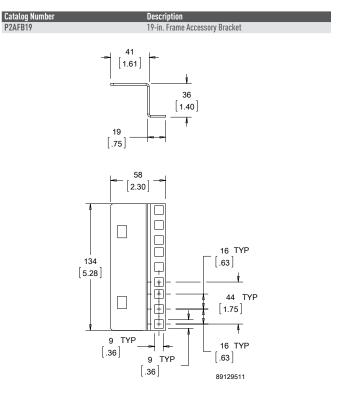
SPECIFICATIONS

- Furnished in sets of four
- 14-gauge (1.75 mm) steel
- Mounting hardware included

FINISH

Plated

BULLETIN: P40



GUIDES

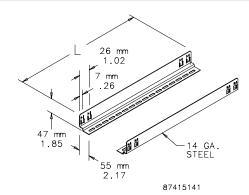


Equipment Guides help support rack-mounted equipment during installation. Guides mount between two pairs of rack angles. Slotted holes are provided for vertical or lateral adjustment. Furnished in pairs. Guides have plated finish. Mounting hardware included.

Rack accessories that are shorter than the enclosure depth can be mounted to rack angles using Adjustable Rack-Mount Rails or Grid Straps. Order these items separately.

BULLETIN: P40

Catalog Number	L mm/in.	Frame Depth mm/in.
P2RG4	218 8.58	400 15.75
P2RG5	319 12.56	500 19.68
P2RG6	420 16.54	600 23.62
P2RG8	621 24.45	800 31.49
P2RG10	823 32.40	1000 39.37



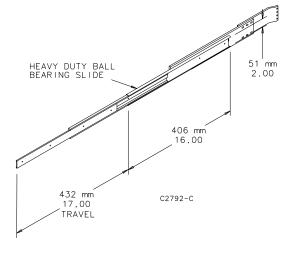


SLIDES



Heavy-duty ball bearing, plated, three-section Slides are 16-in. [406-mm] long and allow 17-in. [423-mm] extension. They are attached to supports that mount between two pairs of rack-mounting angles that have accessory mounting legs. Mounting hardware is furnished. Equipment 16.75-in. [425-mm] wide can be mounted between Slide assemblies installed on 19-in. rack angles. A pair of Slides can support up to 160 lb. [73 kg] at the extended position when load is distributed evenly along the 16-in. [406-mm] Slide length. Requires Rack Angle Adapter Bracket to fit PROLINE. Needs to be used with the Rack Angle Adapter Bracket (PBRAA, PBRAA19 or PBRAA24).

BULLETIN: P20



Catalog Number	Quantity
A16SL2U	2