Product datasheet Characteristics

XX518A3PAM12

ultrasonic sensor cylindrical M18 - Sn 0.5 m - NO - M12 connector



Main

Main		
Range of product	OsiSense XX	
Sensor type	Ultrasonic sensor	
Series name	General purpose	
Sensor name	XX5	
Sensor design	Cylindrical M18	
Detection system	Diffuse	
[Sn] nominal sensing distance	0.5 m adjustable with remote teach push-button	
Material	Plastic	
Type of output signal	Discrete	
Discrete output function	1 NO	
Wiring technique	3-wire	
Discrete output type	PNP	
[Us] rated supply voltage	1224 V DC with reverse polarity protection	
Electrical connection	Male connector M12 4 pins	
[Sd] sensing range	0.0510.508 m	
Beam angle	6 °	
IP degree of protection	IP67 conforming to IEC 60529	
Complementary		
Enclosure material	Valox	
Front material	Ероху	
Thread type	M18 x 1	
Supply voltage limits	1028 V DC	
[Sa] assured operating distance	0.0510.508 m (teach mode)	
Maximum differential travel	2.5 mm	
Blind zone	051 mm	
Transmission frequency	300 kHz	

Complementary

Enclosure material	Valox	
Front material	Ероху	
Thread type	M18 x 1	· · · · · · · · · · · · · · · · · · ·
Supply voltage limits	1028 V DC	
[Sa] assured operating distance	0.0510.508 m (teach mode)	
Maximum differential travel	2.5 mm	
Blind zone	051 mm	
Transmission frequency	300 kHz	



Repeat accuracy	1.27 %
Deviation angle from 90° of object to be detected	-77 °
Minimum size of detected object	Cylinder diameter 2.5 mm 0.15 m
Status LED	1 LED (green) for supply on 1 LED (yellow) for output state
Current consumption	40 mA
Maximum switching current	100 mA with overload and short-circuit protection
Voltage drop	< 1 V
Switching frequency	<= 40 Hz
Delay first up	100 ms
Delay response	10 ms
Delay recovery	10 ms
Marking	CE
Threaded length	43 mm
Height	18 mm
Width	18 mm
Depth	79 mm
Product weight	0.033 kg

Environment

Standards	IEC 60947-5-2
Ambient air temperature for operation	-2065 °C
Ambient air temperature for storage	-4080 °C
Vibration resistance	+/-1 mm conforming to IEC 60068-2-6 1055 Hz
Shock resistance	30 gn in all 3 axes for 11 ms conforming to IEC 60068-2-27
Resistance to electrostatic discharge	8 kV level 4 conforming to IEC 61000-4-2
Resistance to electromagnetic fields	10 V/m level 3 conforming to IEC 61000-4-3
Resistance to fast transients	1 kV level 3 conforming to IEC 61000-4-4

Offer Sustainability

Sustainable offer status	Not Green Premium product
RoHS (date code: YYWW)	Compliant - since 1140 - Schneider Electric declaration of conformity
REACh	Reference contains SVHC above the threshold - Go to CaP for more details

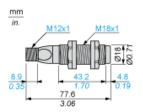
Contractual warranty

Warranty period

18 months

XX518A3PAM12

Dimensions



XX518A3PAM12

Minimum Mounting Distances

Side by side



e: respect the distances indicated on the detection curves

Face to face

-000---000-

e >4 x Sn

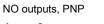
Product datasheet

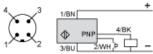
XX518A3PAM12

Connections and Schema

Wiring Diagram

3-Wire Type



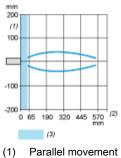


(1) (2) (3) (+) Teach input (WH) (-) (4) Output BN Brown WH White BU Blue BK Black

Product datasheet Performance Curves

XX518A3PAM12

Curves



- (2) Distance
- Blind zone for diffuse sensors. (3)