Product datasheet Characteristics

XPEM310

single foot switch - IP66 - with cover - metallic - blue - 1 NC + 1 NO



Main

Mani		
Range of product	Harmony XPE	
Product or component type	Foot switch	,
Material	Metal	
Foot switch type	Single foot switch	-
Device short name	XPEM	
Provided equipment	Cover	-
Trigger mechanism	Without trigger mechanism	
Contacts operation	1 step	
Contacts type and composition	1 NC + 1 NO	
Colour	Blue	

Complementary

Positive opening	With conforming to EN/IEC 60947-5-1 appendix K	
Connections - terminals	Screw clamp terminal : <= 1 x 2.5 mm² with or without cable end Screw clamp terminal : <= 2 x 1.5 mm² with or without cable end	:
Cable entry	2 entries tapped for Pg 16 cable gland	
Mechanical durability	15000000 cycles	
[le] rated operational current	3 A, 240 V, AC-15, A300 0.27 A, 250 V, DC-13, Q300 conforming to EN/IEC 60947-5-1 appendix A	
[Ui] rated insulation voltage	300 V conforming to CSA C22.2 No 14 500 V, degree of pollution: 3 conforming to EN/IEC 60947-1 500 V, degree of pollution: 3 conforming to NF C 20-040 group C 500 V, degree of pollution: 3 conforming to VDE 0110 group C 300 V conforming to UL 508	
[Uimp] rated impulse withstand voltage	6 kV conforming to EN/IEC 60947-1	:
Resistance across terminals	<= 25 MOhm conforming to IEC 60255-7 category 3 <= 25 MOhm conforming to NF C 93-050 method A	
Short circuit protection	10 A by cartridge fuse type gG conforming to EN/IEC 60947-5-1 10 A by cartridge fuse type gG conforming to VDE 0660-200	Ī

Rated operational power in W	10 W DC-13, operating rate: 60 cyc/mn, 5000000 cycles, 24 V, load factor: 0.5 conforming to EN/IEC 60947-5-1 appendix C	
	4 W DC-13, operating rate: 60 cyc/mn, 5000000 cycles, 120 V, load factor: 0.5 conforming to EN/IEC 60947-5-1 appendix C	
	7 W DC-13, operating rate: 60 cyc/mn, 5000000 cycles, 48 V, load factor: 0.5 conforming to EN/IEC 60947-5-1 appendix C	
Product weight	2.4 kg	

Environment

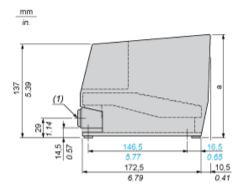
Standards	NF E 09-031
Product certifications	FIMKO CSA
Protective treatment	TC
Ambient air temperature for operation	-2570 °C
Ambient air temperature for storage	-4070 °C
Vibration resistance	15 gn (f = 10500 Hz) conforming to IEC 60068-2-6
Shock resistance	150 gn conforming to NF E 09-031 20 gn conforming to IEC 60068-2-27
Overvoltage category	Class I conforming to EN/IEC 61140 Class I conforming to NF C 20-030
IP degree of protection	IP669 conforming to NF C 20-010 IP66 conforming to IEC 60529

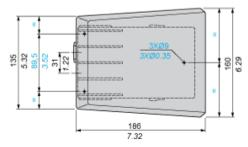
Contractual warranty

Warranty period	18 months

Single Pedal Metal Foot Switch with Protective Cover

Dimensions






(1) 2 tapped entries for n° 16 (Pg 16) cable gland. For ISO M20, use adaptor DE9RA620.

Electrical Durability of Contacts

AC-15 Utilization Category

Operating rate: 3600 operating cycles/hour. Load factor: 0.5.

Inductive circuit:



X Current in A

Y Millions of operating cycles

DC-13 Utilization Category

Refer to the product characteristic "Operational power in W".