Product datasheet Characteristics

XMPA06B2131

pressure sensor XMP - 6 bar - G 1/4 female - 2 NC - without control type



Main

Man		\$
Range of product	OsiSense XM	
Pressure sensor type	Electromechanical pressure sensor	
Pressure sensor name	XMP	
Pressure sensor size	6 bar	
Fluid connection type	G 1/4 (female) conforming to ISO 228	(
Controlled fluid	Air (070 °C) Fresh water (070 °C) Sea water (070 °C)	
Cable entry	2 entries tapped for Pg 13.5 cable gland conforming to NF C 68-300	
Contacts type and composition	2 NC snap action	2. 2.
Product specific application	-	<u> </u>
Pressure switch type of operation	Regulation between 2 thresholds	
Electrical connection	Screw-clamp terminals, clamping capacity: minimum : 2 x 4 mm ²	- - - -
Electrical circuit type	Power circuit	
Scale type	Adjustable differential	
Local display	Without	<u>.</u>
Sale per indivisible quantity	1	<u> </u>

Complementary

		_ თ
Adjustable range of switching point on falling pressure	0.24.8 bar	tended a
Adjustment range high setting	16 bar	lot in
Possible differential minimum at low setting	0.8 bar	tation is r
Possible differential minimum at high setting	1.2 bar	locument
Possible differential maximum at high setting	4.2 bar	er: This d
Destruction pressure	30 bar	claim_

Type of decompression valve	Without
Control type	Without
Terminal block type	4 terminals
Pressure actuator	Diaphragm
Materials in contact with fluid	Canvas covered nitrile Chromated zinc alloy
Enclosure material	PA impregnated with fibreglass
Operating position	Any position
Operating rate	10 cyc/mn
Repeat accuracy	< 3.5 %
[Ui] rated insulation voltage	500 V conforming to EN/IEC 60947-1
[Uimp] rated impulse withstand voltage	6 kV conforming to EN/IEC 60947-1
Resistance across terminals	<= 25 MOhm conforming to IEC 60255-7 category 3 <= 25 MOhm conforming to NF C 93-050 method A
Electrical durability	1000000 cycles (1.5 kW, operating rate: 10 cyc/mn, load factor: 0.4, 400 V AC 3 phases) 500000 cycles (3 kW, operating rate: 10 cyc/mn, load factor: 0.4, 400 V AC 3 phases) 600000 cycles (1.5 kW, operating rate: 10 cyc/mn, load factor: 0.4, 230 V AC 3 phases) 700000 cycles (2.2 kW, operating rate: 10 cyc/mn, load factor: 0.4, 400 V AC 3 phases)
Mechanical durability	1000000 cycles
Setting	Nut
Product weight	0.43 kg
Terminals description ISO n°1	(1-2)NC (3-4)NC
Depth	98 mm
Height	106 mm
Width	57 mm

Environment

Littiioiii		
Product certifications	EAC	
Standards	CE EN/IEC 60947-4-1	
Ambient air temperature for operation	-2570 °C	
Ambient air temperature for storage	-4070 °C	
Vibration resistance	3 gn (f = 10500 Hz) conforming to IEC 60068-2-6	
Shock resistance	50 gn conforming to IEC 60068-2-27	
Class of protection against electric shock	Class I conforming to IEC 60536	
IP degree of protection	IP54 conforming to EN/IEC 60529	

Offer Sustainability

Sustainable offer status	Green Premium product	
RoHS (date code: YYWW)	Compliant - since 0627 - Schneider Electric declaration of conformity	
	Schneider Electric declaration of conformity	
REACh	Reference not containing SVHC above the threshold	
	Reference not containing SVHC above the threshold	
Product end of life instructions	Need no specific recycling operations	
Product end of life instructions	Need no specific recycling operations	

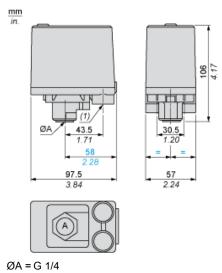
Contractual warranty

	·	
Warranty period	18 mo	enths

XMPA06B2131

Dimensions

Without Decompression Valve

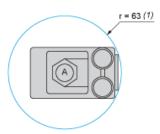


(1) 2 tapped entries for Pg 13.5

Product datasheet Mounting and Clearance

XMPA06B2131

Minimum Mounting Clearance



 $\emptyset A = G1/4$

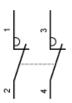
(1) Minimum clearance zone for screwing-on pressure switch at point A

Product datasheet Connections and Schema

XMPA06B2131

Wiring Diagram

Terminal Connections

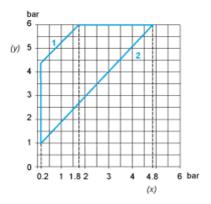


Product datasheet Performance Curves

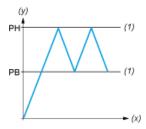
XMPA06B2131

Curves

Operating Curves



- Rising pressure Falling pressure
- (x)
- Maximum differential
- 2: Minimum differential



- Pressure (y)
- Time
- (1) Adjustable value
- PH: High point
- PB: Below point