Product data sheet Characteristics

ZB5AZ103

single contact block with body/fixing collar 2NO screw clamp terminal



Main

IVIAIII			
Range of product	Harmony XB5		
Product or component type	Complete body/contact assembly		
Device short name	ZB5		
Fixing collar material	Plastic		
Sale per indivisible quantity	1		
Contacts type and composition	2 NO	:	
Contacts operation	Slow-break		
Contact block type	Single		
Connections - terminals	Screw clamp terminals <= 2 x 1.5 mm² with cable end EN 60947-1 Screw clamp terminals >= 1 x 0.22 mm² without cable end EN 60947-1	:	

Complementary

1		
CAD overall width	30 mm	
CAD overall height	42 mm	
CAD overall depth	32 mm	
Terminals description ISO n°1	(13-14)NO	
Device composition	Body Fixing collar	
Contacts usage	Standard contacts	
Positive opening	Without positive opening	
Operating travel	2.6 mm (NO changing electrical state) 4.3 mm (total travel)	
Mechanical durability	5000000 cycles	
Tightening torque	0.81.2 N.m conforming to EN 60947-1	
Shape of screw head	Cross head compatible with Philips no 1 screwdriver Cross head compatible with pozidriv No 1 screwdriver Slotted head compatible with flat Ø 4 mm screwdriver Slotted head compatible with flat Ø 5.5 mm screwdriver	
Contacts material	Silver alloy (Ag/Ni)	

Short circuit protection	10 A cartridge fuse type gG conforming to EN/IEC 60947-5-1		
[lth] conventional free air thermal current	10 A conforming to EN/IEC 60947-5-1		
[Ui] rated insulation voltage	600 V (degree of pollution: 3) conforming to EN 60947-1		
[Uimp] rated impulse withstand voltage	6 kV conforming to EN 60947-1		
[le] rated operational current	3 A at 240 V, AC-15, A600 conforming to EN/IEC 60947-5-1 6 A at 120 V, AC-15, A600 conforming to EN/IEC 60947-5-1 0.1 A at 600 V, DC-13, Q600 conforming to EN/IEC 60947-5-1 0.27 A at 250 V, DC-13, Q600 conforming to EN/IEC 60947-5-1 0.55 A at 125 V, DC-13, Q600 conforming to EN/IEC 60947-5-1 1.2 A at 600 V, AC-15, A600 conforming to EN/IEC 60947-5-1		
Electrical durability	1000000 cycles, AC-15, 2 A at 230 V, operating rate: 3600 cyc/h, load factor: 0.5 conforming to EN/ IEC 60947-5-1 appendix C 1000000 cycles, AC-15, 3 A at 120 V, operating rate: 3600 cyc/h, load factor: 0.5 conforming to EN/ IEC 60947-5-1 appendix C 1000000 cycles, AC-15, 4 A at 24 V, operating rate: 3600 cyc/h, load factor: 0.5 conforming to EN/ IEC 60947-5-1 appendix C 1000000 cycles, DC-13, 0.2 A at 110 V, operating rate: 3600 cyc/h, load factor: 0.5 conforming to EN/IEC 60947-5-1 appendix C 1000000 cycles, DC-13, 0.5 A at 24 V, operating rate: 3600 cyc/h, load factor: 0.5 conforming to EN/ IEC 60947-5-1 appendix C		
Electrical reliability IEC 60947-5-4	Λ < 10exp(-6) at 5 V, 1 mA in clean environment conforming to EN/IEC 60947-5-4 Λ < 10exp(-8) at 17 V, 5 mA in clean environment conforming to EN/IEC 60947-5-4		

Environment

Protective treatment	TH		
Ambient air temperature for storage	-4070 °C		
Ambient air temperature for operation	-2570 °C		
IP degree of protection	IP20 conforming to IEC 60529		
Standards	EN/IEC 60947-5-4 JIS C 4520 EN/IEC 60947-1 CSA C22.2 No 14 UL 508 EN/IEC 60947-5-1		
Product certifications	DNV LROS (Lloyds register of shipping) BV RINA CSA UL GL		
Vibration resistance	5 gn (f = 2500 Hz) conforming to IEC 60068-2-6		
Shock resistance	30 gn (duration = 18 ms) for half sine wave acceleration conforming to IEC 60068-2-27 50 gn (duration = 11 ms) for half sine wave acceleration conforming to IEC 60068-2-27		

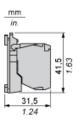
Contractual warranty

Contractadi Warranty	
Warranty period	18 months

Product data sheet Dimensions Drawings

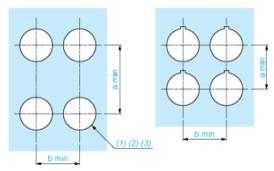
ZB5AZ103

Dimensions



Panel Cut-out for Pushbuttons, Switches and Pilot Lights (Finished Holes, Ready for Installation)

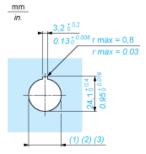
Connection by Screw Clamp Terminals or Plug-in Connectors or on Printed Circuit Board



- Diameter on finished panel or support (1)
- For selector switches and Emergency stop buttons, use of an anti-rotation plate type ZB5AZ902 is recommended. \varnothing 22.5 mm recommended (\varnothing 22.3 $_0$ $^{+0.4}$) / \varnothing 0.89 in. recommended (\varnothing 0.88 in. $_0$ $^{+0.016}$)

Connections	a in mm	a in in.	b in mm	b in in.
By screw clamp terminals or plug-in connector	40	1.57	30	1.18
By Faston connectors	45	1.77	32	1.26
On printed circuit board	30	1.18	30	1.18

Detail of Lug Recess



- Diameter on finished panel or support
- For selector switches and Emergency stop buttons, use of an anti-rotation plate type ZB5AZ902 is recommended. \emptyset 22.5 mm recommended (\emptyset 22.3 $_0$ ^{+0.4}) / \emptyset 0.89 in. recommended (\emptyset 0.88 in. $_0$ ^{+0.016})