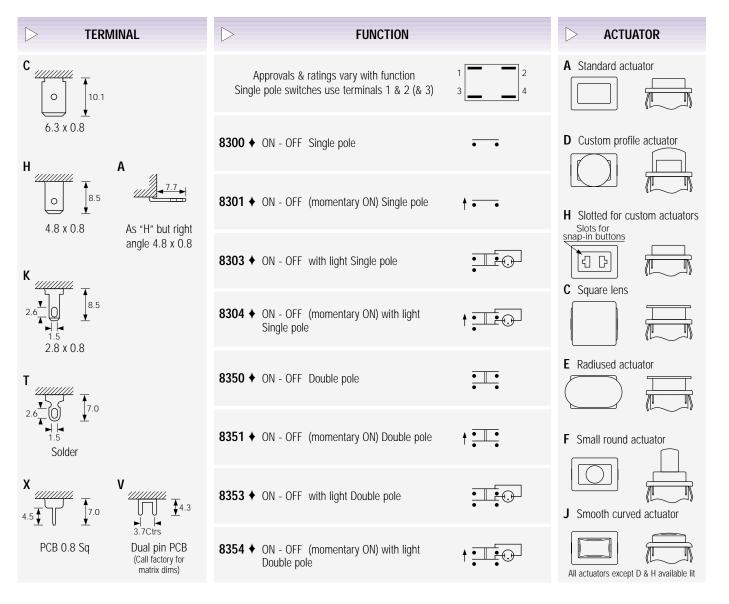
# 8300 Push Button Switches 16A 250Vac



TERMINAL FUNCTION ACTUATOR BODY PRINT, COLOUR, ETC





| ⊳ BODY |
|--------|
|--------|

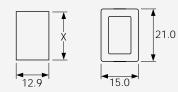
Panel cut-out Flange Cut-outs must be punched in the direction of insertion

 ${\boldsymbol{B}}$  Standard body

**D** As B body but with PCB support peg

E Softline style body with radiused bezel

 ${\pmb F}$  As E body but with PCB support peg



Dimensions for snap-in fixing

| Panel<br>thickness | Dimension X |
|--------------------|-------------|
| 0.75-1.24          | 19.1/19.2   |
| 1.25-1.99          | 19.3/19.4   |
| 2.00-3.00          | 19.7/19.8   |
|                    |             |

## OPTIONS

#### Finish

 $\triangleright$ 

Matt finish standard except on J and D actuators which are gloss

#### Colour

Call factory for custom colours A full range is available for large orders

#### Legend printing

Select from the examples or call factory for custom legends

#### Special buttons

Some of the many options are shown Call the factory for the full range

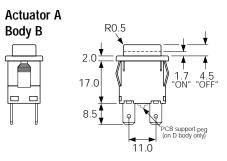
## L167 Protective cover

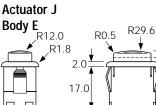
(designed to IP65)

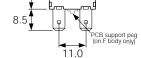


Snaps on to switch bodies fitted with "A" or "J" style actuators but reduces panel thickness by 0.8mm

### DIMENSIONS (mm)







Spacing between centre of terminals 1 & 3 or 2 & 4 is 10.0mm

#### Examples of printing





EN1153

EN1152