

Contents

Description	Page
EAC Series CurrentWatch Current Sensors	
Standards and Certifications	V8-T7-27
Product Selection	V8-T7-27
Accessories	V8-T7-28
Technical Data and Specifications	V8-T7-28
Wiring Diagrams	V8-T7-29
Dimensions	V8-T7-29

EAC Series CurrentWatch Current Sensors

Product Description

The CurrentWatch EAC Series from Eaton's Electrical Sector combines a current transformer and signal conditioner into a single package. The EAC Series has jumper-selected current input ranges and industry standard outputs: 4–20 mA, 0–5 Vdc or 0–10 Vdc. This family of sensors is designed for application on "linear" or sinu-soidal AC loads. Available in split-core or solid-core housings.

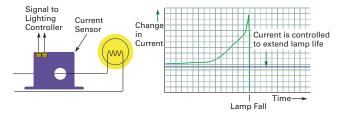
For typical applications of the CurrentWatch EAC Series, see listing on this page.

Application Description

Typical Applications

- Automation
 Equipment—Analog
 current reading for remote
 monitoring and software
 alarms
- Data Loggers—Selfpowered sensor helps conserve data logger batteries
- Panel Meters—Simple connection displays power consumption

Example Application— Preventative Maintenance of a Critical Lighting System



Features

- Highly Accurate
 —Factory matched and calibrated single-piece sensor is more accurate than traditional two-piece, field-installed solutions
- Average Responding— "Average Responding" algorithm gives an RMS output on pure sine waves, perfect for constant speed (linear) loads
- Jumper Selectable Ranges—The ability to change input ranges reduces inventory and eliminates zero and span
- Isolation—Output is magnetically isolated from the input for safety and elimination of insertion loss (voltage drop)
- UL, cUL and CE Approved—Accepted worldwide

For the most current information on this product, visit our Web site: www.eaton.com

For Customer Service in the U.S. call 1-877-ETN CARE (386-2273), in Canada call 1-800-268-3578. For Application Assistance in the U.S. and Canada call 1-800-426-9184.

Standards and Certifications ①

- UL Listed
- cUL Listed
- CE Certified
- UL 508 Industrial Control Equipment (USA and Canada)







DANGER

THIS SENSOR IS NOT A **SAFETY DEVICE AND IS NOT** INTENDED TO BE USED AS A SAFETY DEVICE. This sensor is designed only to detect and read certain data in an electronic manner and perform no use apart from that, specifically no safetyrelated use. This sensor product does not include self-checking redundant circuitry, and the failure of this sensor product could cause either an energized or de-energized output condition, which could result in death, serious bodily injury, or property damage.

Product Selection

EAC Series CurrentWatch Current Sensors

Top Terminal Current Sensors

lop lemma oune				
Power Supply	Aperture Size	Output Signal	Current Range	Catalog Number
Solid-Core Housings				
Self-powered (no external power needed)	0.74 in (19 mm)	0–5 Vdc	10, 20 or 50A	EAC105SC
			100, 150 or 200A	EAC205SC
		0–10 Vdc	10, 20 or 50A	EAC110SC
			100, 150 or 200A	EAC210SC
24 Vdc loop-powered		4–20 mA	2 or 5A	EAC0420SC
			10, 20 or 50A	EAC1420SC
			100, 150 or 200A	EAC2420SC
Split-Core Housings —	Self-Powered and 24 Vdc			
Self-powered		0–5 Vdc	10, 20 or 50A	EAC105SP
(no external power needed)			100, 150 or 200A	EAC205SP
		0–10 Vdc	10, 20 or 50A	EAC110SP
			100, 150 or 200A	EAC210SP
24 Vdc loop-powered		4–20 mA	2 or 5A	EAC0420SP
			10, 20 or 50A	EAC1420SP
			100, 150 or 200A	EAC2420SP
Split-Core Housings –	120 Vac and 24 Vac/dc			
120 Vac	0.85 in (21.6 mm)	4–20 mA	2 or 5A	EACP0420120SP
			10, 20 or 50A	EACP1420120SP
			100, 150 or 200A	EACP2420120SP
24 Vac/dc		4–20 mA	2 or 5A	EACP042024USP
			10, 20 or 50A	EACP142024USP
			100, 150 or 200A	EACP242024USP

Notes

- ① EACP models not listed.
- ② Not UL listed.

CurrentWatch EAC Series

Accessories

DIN Rail Mounting Kit **EAC Series CurrentWatch Current Sensors**

 Description
 Catalog Number

 DIN rail mounting kit [⊙]
 EDINKIT

Technical Data and Specifications

EAC Series CurrentWatch Current Sensors

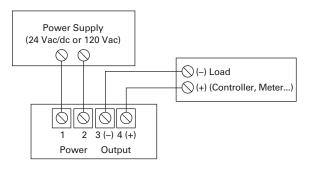
Description	Models with 0–5 Vdc Output Specification	Models with 0–10 Vdc Output Specification	Models with 4–20 mA Output Specification	EACP Series Only Specification
Power supply	Self-powered—no power supply needed	Self-powered—no power supply needed	12–40 Vdc loop-powered	Models ending -OSP: 120 Vac Models ending -USP: 24 Vac/dc (40V maximum)
Output signal	0-5 Vdc	0-10 Vdc	4–20 mA	4–20 mA
Output limit	8.2 Vdc	15 Vdc	23 mA	22.4 mA
Accuracy	1.0% FS	1.0% FS	1.0% FS	1% FS
Response time	100 ms	100 ms	300 ms	100 ms
Frequency range	50–60 Hz	50-60 Hz	20–100 Hz	40–100 Hz
Loading	1M ohm minimum rated accuracy 100 kohms, add 1.3% error	1M ohm minimum rated accuracy 100 kohms, add 1.3% error	See power supply above	50 kohms minimum 500 kohms maximum
Isolation voltage	UL listed to 1270 Vac (tested to 5kV)	UL listed to 1270 Vac (tested to 5kV)	UL listed to 1270 Vac (tested to 5kV)	UL listed to 1270 Vac (tested to 5kV)
Input ranges	Field selectable ranges from 0–200A ^③	Field selectable ranges from 0–200A ^③	Field selectable ranges from 0–200A ^③	0–200A jumper selectable
Sensing aperture	Solid-core: 0.74 in (19 mm) dia. Split-core: 0.85 in (21.6 mm) sq.	Solid-core: 0.74 in (19 mm) dia. Split-core: 0.85 in (21.6 mm) sq.	Solid-core: 0.74 in (19 mm) dia. Split-core: 0.85 in (21.6 mm) sq.	0.85 in (21.6 mm)
Housing	UL94 V0 flammability rated			
Environmental	Operating temperature: -4° to 122°F (-20° to 50°C) Humidity: 0-95% RH, non-condensing	Operating temperature: –4° to 122°F (–20° to 50°C) Humidity: 0–95% RH, non-condensing	Operating temperature: —4° to 122°F (—20° to 50°C) Humidity: 0—95% RH, non-condensing	Operating temperature: -4° to 122°F (-20° to 50°C) Humidity: 0-95% RH, non-condensing

Notes

- ① Sensor pictured for reference and not included in kit.
- ② Does not apply to EACP series.
- 3 Additional custom ranges available from factory.

Wiring Diagrams

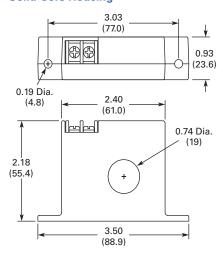
EACP Models



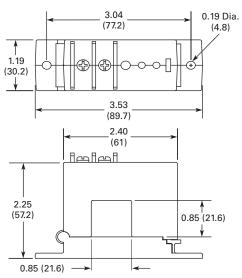
Dimensions

Approximate Dimensions in Inches (mm)

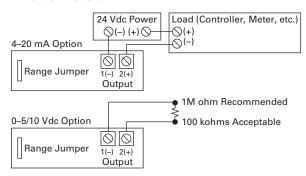
Solid-Core Housing



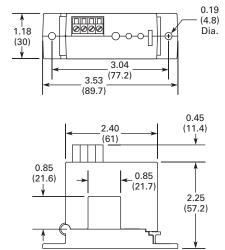
All Other Models



All Other Models 10



EACP Series



Note

① Pressure plate screw terminals. 12-22 AWG solid or stranded. Field adjustable setpoint.