RM22UA33MR

Overvoltage and undervoltage control relay 15V... 500Vac/dc, 2 C/O





Main

Range of product	Zelio Control	
Product or component type	Modular measurement and control relays	
Relay type	Voltage control relay	
Network number of phases	1 phase	
Supply circuit type	DC	
Relay name	RM22UA	
Relay monitored parameters	Overvoltage or undervoltage detection Undervoltage and overvoltage in window mode	
Time delay type	Adjustable 0.130 s, +/- 10 % of the full scale value on crossing the threshold Tt	
Switching capacity in VA	2000 VA	
Measurement range	15500 V voltage AC/DC 50/60 Hz	

Complementary

Complementary		
Reset time	<= 1500 ms at maximum voltage	
Maximum switching voltage	250 V AC	
Minimum switching current	10 mA at 5 V DC	
Maximum switching current	8 A AC	
[Us] rated supply voltage	24240 V AC/DC, 50/60 Hz	
Supply voltage limits	20.4264 V AC/DC	
Power consumption in VA	3.5 VA AC	
Power consumption in W	1.5 W DC	
Supply frequency	4070 Hz +/- 10 %	
Resistance across terminals	150 kOhm at E2-M terminals 300 kOhm at E1-M terminals 500 kOhm at E3-M terminals	
Output contacts	2 C/O	
Nominal output current	8 A	
Hysteresis	3 % fixed of full scale for window mode 550 % adjustable of threshold setting for overvoltage or undervoltage detection	
Run-up delay at power-up	<= 600 ms	
Measuring cycle	100 ms measurement cycle as true rms value	
Repeat accuracy	+/- 0.5 % input and measurement circuit +/- 2 % time delay	
Measurement error	< 1 % over the whole range with voltage variation 0.05 %/°C with temperature variation	
Response time	<= 500 ms	
Overvoltage category	III conforming to IEC 60664-1	
Insulation resistance	> 100 MOhm at 500 V DC conforming to IEC 60255-27	
Insulation	Between supply and measurement	
Mounting position	Any position	
Connections - terminals	Screw terminals 2 x 0.52 x 2.5 mm² - AWG 20AWG 14, solid cable without cable end Screw terminals 2 x 0.22 x 1.5 mm² - AWG 24AWG 16, flexible cable with cable end Screw terminals 1 x 0.51 x 3.3 mm² - AWG 20AWG 12, solid cable without cable end Screw terminals 1 x 0.21 x 2.5 mm² - AWG 24AWG 14, flexible cable with cable end	

Tightening torque	0.61 N.m conforming to IEC 60947-1
Housing material	Self-extinguishing plastic
Status LED	LED yellow for relay ON LED green for power ON
Mounting support	35 mm DIN rail conforming to EN/IEC 60715
Electrical durability	100000 cycles
Mechanical durability	10000000 cycles
Utilisation category	AC-15 conforming to IEC 60947-5-1 DC-13 conforming to IEC 60947-5-1 AC-1 conforming to IEC 60947-4-1 DC-1 conforming to IEC 60947-4-1
Safety reliability data	MTTFd = 308.2 years B10d = 290000
Contacts material	Cadmium free
Width	22.5 mm
Product weight	0.11 kg

Environment

immunity to microbreaks	10 ms	
electromagnetic compatibility	Emission standard for industrial environments conforming to EN/IEC 61000-6-4 Emission standard for residential, commercial and light-industrial environments conforming to EN/IEC 61000-6-3 Immunity for industrial environments conforming to EN/IEC 61000-6-2 Conducted and radiated emissions class B conforming to CISPR 22 Immunity for residential, commercial and light-industrial environments conforming to EN/IEC 61000-6-1 Electrostatic discharge 6 kV level 3 contact discharge conforming to IEC 61000-4-2 Electrostatic discharge 8 kV level 3 air discharge conforming to IEC 61000-4-2 Radiated radio-frequency electromagnetic field immunity test 10 V/m level 3 conforming to IEC 61000-4-3 Electrical fast transient/burst immunity test 4 kV level 4 direct conforming to IEC 61000-4-4 Electrical fast transient/burst immunity test 2 kV level 4 capacitive coupling conforming to IEC 61000-4-4 Surge immunity test 4 kV level 4 common mode conforming to IEC 61000-4-5 Surge immunity test 2 kV level 4 differential mode conforming to IEC 61000-4-5 Conducted and radiated emissions class B group 1 conforming to CISPR 11	
standards	EN/IEC 60255-1	
product certifications	CCC CE CSA GL UL RCM EAC China RoHS	
ambient air temperature for storage	-4070 °C	
ambient air temperature for operation	-2050 °C at 60 Hz -2060 °C at 50 Hz AC/DC	
relative humidity	9397 % at 2555 °C conforming to IEC 60068-2-30	
vibration resistance	0.075 mm (f = 1058.1 Hz) (not in operation) conforming to IEC 60068-2-6 1 gn (f = 1058.1 Hz) (not in operation) conforming to IEC 60068-2-6 0.035 mm (f = 58.1150 Hz) (in operation) conforming to IEC 60068-2-6 0.5 gn (f = 58.1150 Hz) (in operation) conforming to IEC 60068-2-6	
shock resistance	15 gn for 11 ms (not in operation) conforming to IEC 60068-2-27 5 gn for 11 ms (in operation) conforming to IEC 60068-2-27	
IP degree of protection	IP20 on terminals conforming to IEC 60529 IP40 on housing conforming to IEC 60529 IP50 on front panel conforming to IEC 60529	
pollution degree	3 conforming to IEC 60664-1	
dielectric test voltage	2.5 kV for 1 min AC 50 Hz conforming to IEC 60255-27	

Offer Sustainability

Sustainable offer status	Green Premium product
RoHS (date code: YYWW)	Compliant - since 1524 - Schneider Electric declaration of conformity
REACh	Reference not containing SVHC above the threshold

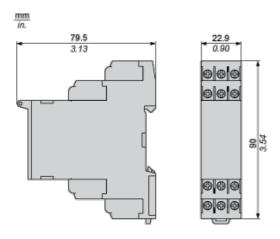


Product environmental profile	Available
Product end of life instructions	Available

Contractual warranty

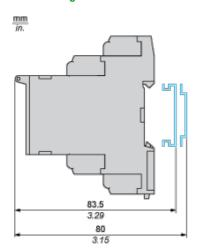
Warranty period	18 months	
-----------------	-----------	--

Dimensions



Mounting and Clearance

Rail Mounting



Voltage Measurement Relay

Wiring Diagram

A1	A2	M
E1	E2	E3
₹ <u<< th=""><th></th><th>2 E</th></u<<>		2 E
12	11	14
22	21	24

A1,A2: Supply voltage

E1,E2,E3,M: Voltages to be measured
11-14,12: 1st C/O contact of output relay
21-24,22: 2nd C/O contact of output relay

Function Diagrams

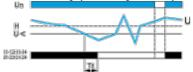
Undervoltage Control



Without memory ("No Memory" mode)

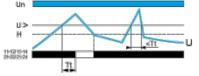


With memory ("Memory" mode)




Overvoltage Control

Without memory ("No Memory" mode)



With memory ("Memory" mode)



Legend

Tt Time delay after crossing of threshold

Un Nominal supply voltage

U Monitored supply voltage

H Hysteresis

U> Overvoltage threshold

U< Undervoltage threshold

11-12/11-14, 21-22/21-24 Output relay connections

Relay status: black color = energized.

NOTE: In "Memory" mode, the relay opens when crossing of the threshold is detected and then stays in that position. The power supply voltage must be switched off to reset the product.