


ON Semiconductor®

BC846 / BC847 / BC848 / BC850 NPN Epitaxial Silicon Transistor

Features

- Switching and Amplifier Applications
- Suitable for Automatic Insertion in Thick and Thin-film Circuits
- Low Noise: BC850
- Complement to BC856, BC857, BC858, BC859, and BC860



Ordering Information⁽¹⁾

Part Number	Marking	Package	Packing Method
BC846AMTF	8AA	SOT-23 3L	Tape and Reel
BC846BMTF	8AB	SOT-23 3L	Tape and Reel
BC846CMTF	8AC	SOT-23 3L	Tape and Reel
BC847AMTF	8BA	SOT-23 3L	Tape and Reel
BC847BMTF	8BB	SOT-23 3L	Tape and Reel
BC847CMTF	8BC	SOT-23 3L	Tape and Reel
BC848BMTF	8CB	SOT-23 3L	Tape and Reel
BC848CMTF	8CC	SOT-23 3L	Tape and Reel
BC850AMTF	8EA	SOT-23 3L	Tape and Reel
BC850CMTF	8EC	SOT-23 3L	Tape and Reel

Note:

1. Affix "-A,-B,-C" means h_{FE} classification. Affix "-M" means SOT-23 package. Affix "-TF" means the tape and reel type packing.

Absolute Maximum Ratings

Stresses exceeding the absolute maximum ratings may damage the device. The device may not function or be operable above the recommended operating conditions and stressing the parts to these levels is not recommended. In addition, extended exposure to stresses above the recommended operating conditions may affect device reliability. The absolute maximum ratings are stress ratings only. Values are at $T_A = 25^{\circ}$ C unless otherwise noted.

Symbol	Paran	Value	Unit	
		BC846	80	
V _{CBO}	Collector-Base Voltage	BC847 / BC850	50	V
		BC848	30	
		BC846	65	
V _{CEO}	Collector-Emitter Voltage	BC847 / BC850	45	V
		BC848	30	
V	Emitter-Base Voltage	BC846 / BC847	6	V
V _{EBO}		BC848 / BC850	5	v
Ι _C	Collector Current (DC)		100	mA
TJ	Junction Temperature		150	°C
T _{STG}	Storage Temperature Range		-65 to +150	°C

Thermal Characteristics⁽²⁾

Values are at $T_A = 25^{\circ}C$ unless otherwise noted.

Symbol	Parameter	Value	Unit
Р	Power Dissipation	310	mW
P _D	Derate Above 25°C	2.48	mW/°C
R_{\thetaJA}	Thermal Resistance, Junction-to-Ambient	403	°C/W

Note:

2. PCB size: FR-4, 76 mm x 114 mm x 1.57 mm (3.0 inch x 4.5 inch x 0.062 inch) with minimum land pattern size.

BC846 / BC847 / BC848 / BC850 — NPN Epitaxial Silicon Transistor

Electrical Characteristics⁽³⁾

Values are at $T_A = 25^{\circ}C$ unless otherwise noted.

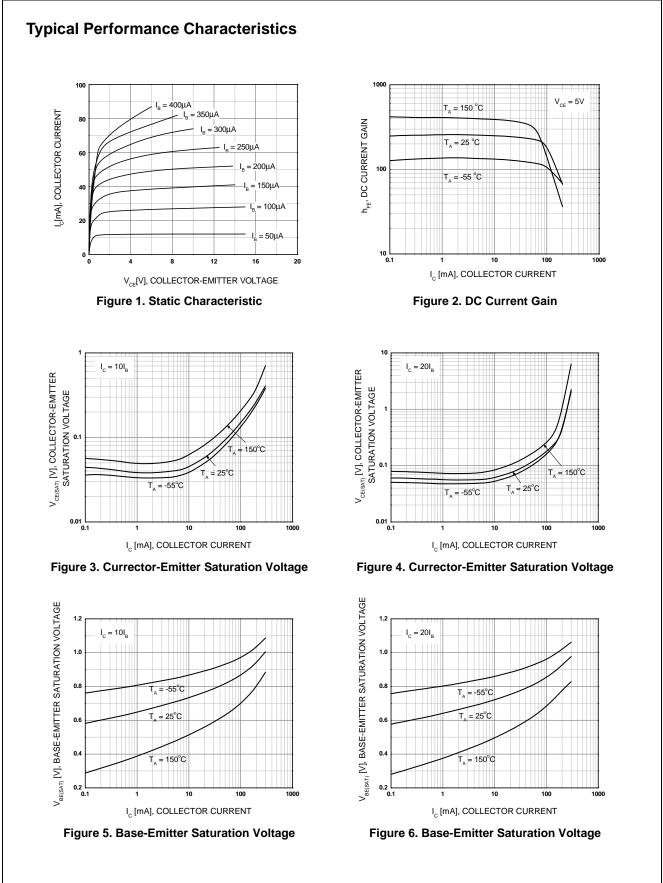
Symbol	Parameter		Conditions	Min.	Тур.	Max.	Unit
I _{CBO}	Collector Cut-Off Current		$V_{CB} = 30 \text{ V}, \text{ I}_{E} = 0$			15	nA
h _{FE}	DC Current Gain		$V_{CE} = 5 \text{ V}, I_{C} = 2 \text{ mA}$	110		800	
V (act) Collect		r-Emitter Saturation	I _C = 10 mA, I _B = 0.5 mA		90	250	m\/
V _{CE} (sat)	Voltage		I _C = 100 mA, I _B = 5 mA		200	600	mV
		r Road Saturation Voltage	I _C = 10 mA, I _B = 0.5 mA		700		m)/
V _{BE} (sat)	Collecto	r-Base Saturation Voltage	I _C = 100 mA, I _B = 5 mA		900		mV
	aittar On Valtaga	$V_{CE} = 5 \text{ V}, I_{C} = 2 \text{ mA}$	580	660	700	m\/	
V _{BE} (on)	Dase-EI	nitter On Voltage	$V_{CE} = 5 \text{ V}, I_{C} = 10 \text{ mA}$			720	— mV
f _T	Current Gain Bandwidth Product		V _{CE} = 5 V, I _C = 10 mA, f = 100 MHz		300		MHz
C _{ob}	Output Capacitance		V _{CB} = 10 V, I _E = 0, f = 1 MHz		3.5	6.0	pF
C _{ib}	Input Capacitance		$V_{EB} = 0.5 \text{ V}, I_{C} = 0, f = 1 \text{ MHz}$		9		pF
	Noise Figure	BC846 / BC847 / BC848	$V_{CE} = 5 \text{ V}, \text{ I}_{C} = 200 \mu\text{A},$ $R_{G} = 2 \text{k}\Omega, \text{ f} = 1 \text{kHz}$		2.0	10.0	dB
NF		BC850			1.2	4.0	
		BC850	$V_{CE} = 5$ V, I _C = 200 μA, R _G = 2 kΩ, f = 30 to 15000 Hz		1.4	3.0	

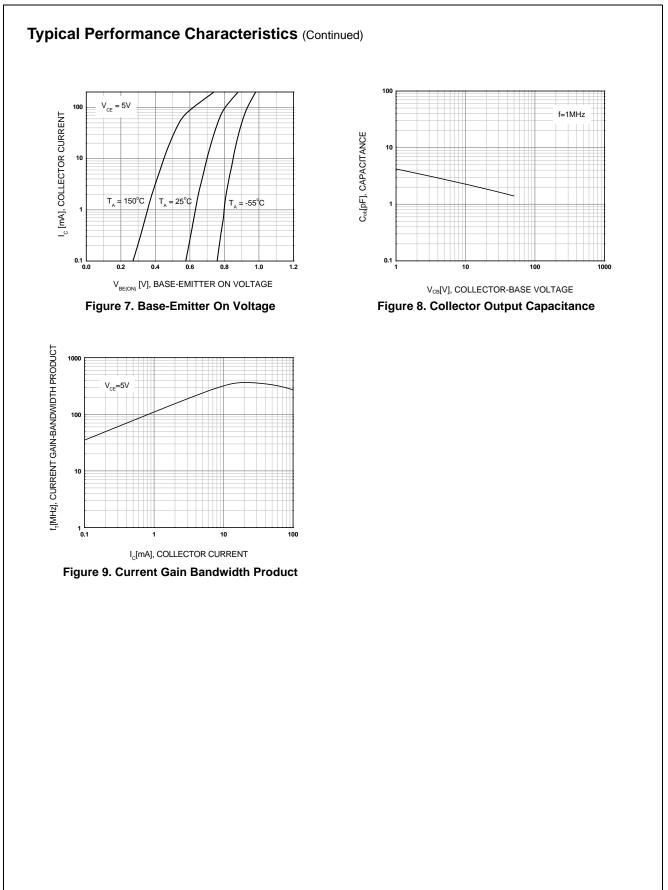
Note:

3. Pulse test: pulse width \leq 300 $\mu s,$ duty cycle \leq 2%

h_{FE} Classification

Classification	Α	В	C
h _{FE}	110 ~ 220	200 ~ 450	420 ~ 800





ON Semiconductor and are trademarks of Semiconductor Components Industries, LLC dba ON Semiconductor or its subsidiaries in the United States and/or other countries. ON Semiconductor owns the rights to a number of patents, trademarks, copyrights, trade secrets, and other intellectual property. A listing of ON Semiconductor's product/patent coverage may be accessed at <u>www.onsemi.com/site/pdf/Patent-Marking.pdf</u>. ON Semiconductor reserves the right to make changes without further notice to any products herein. ON Semiconductor makes no warranty, representation or guarantee regarding the suitability of its products for any particular purpose, nor does ON Semiconductor assume any liability arising out of the application or use of any product or circuit, and specifically disclaims any and all liability, including without limitation special, consequential or incidental damages. Buyer is responsible for its products and applications using ON Semiconductor products, including compliance with all laws, regulations and safety requirements or standards, regardless of any support or applications information provided by ON Semiconductor "Typical" parameters which may be provided in ON Semiconductor data sheets and/or specifications can and do vary in different applications and actual performance may vary over time. All operating parameters, including "Typicals" must be validated for each customer application by customer's technical experts. ON Semiconductor does not convey any license under its patent rights of others. ON Semiconductor products are not designed, intended, or authorized for use as a critical component in life support systems or any FDA Class 3 medical devices or medical devices with a same or similar classification in a foreign jurisdiction or any devices intended for implantation in the human body. Should Buyer purchase or use ON Semiconductor haves, damages, and expenses, and reasonable attorney fees arising out of, directly or indirectly, any claim of personal injury or death associated with such uninten

PUBLICATION ORDERING INFORMATION

LITERATURE FULFILLMENT:

Literature Distribution Center for ON Semiconductor 19521 E. 32nd Pkwy, Aurora, Colorado 80011 USA Phone: 303-675-2175 or 800-344-3860 Toll Free USA/Canada Fax: 303-675-2176 or 800-344-3867 Toll Free USA/Canada Email: orderlit@onsemi.com N. American Technical Support: 800–282–9855 Toll Free USA/Canada Europe, Middle East and Africa Technical Support: Phone: 421 33 790 2910

Japan Customer Focus Center Phone: 81–3–5817–1050 ON Semiconductor Website: www.onsemi.com

Order Literature: http://www.onsemi.com/orderlit

For additional information, please contact your local Sales Representative