Product data sheet Characteristics

SR3B261FU

modular smart relay Zelio Logic - 26 I O - 100..240 V AC - clock - display



Zelio Logic

Range of product

Product or component type	Modular smart relay	
		9
Complementary		9
Local display	With	<u>.</u>
Number or control scheme lines	0500 with FBD programming 0240 with ladder programming	-
Cycle time	690 ms	
Backup time	10 years at 25 °C	
Clock drift	6 s/month at 25 °C 12 min/year at 055 °C	
Checks	Program memory on each power up	
[Us] rated supply voltage	100240 V	
Supply voltage limits	85264 V	
Supply frequency	50/60 Hz	5
Supply current	100 mA at 100 V (without extension) 50 mA at 240 V (without extension) 60 mA at 240 V (with extensions) 80 mA at 100 V (with extensions)	,
Power consumption in VA	12 VA without extension 17 VA with extensions	
Isolation voltage	1780 V	
Protection type	Against inversion of terminals (control instructions not executed)	
Discrete input number	16	
Discrete input voltage	100240 V AC	
Discrete input current	0.6 mA	
Discrete input frequency	5763 Hz 4753 Hz	
Voltage state 1 guaranteed	>= 79 V for discrete input	
Voltage state 0 guaranteed	<= 40 V for discrete input	
Current state 1 guaranteed	>= 0.17 mA for discrete input	7

Input impedance

Current state 0 guaranteed

<= 0.5 mA for discrete input

350 kOhm (discrete input)

Output voltage limits 24250 V AC 530 V DC (relay output) Contacts type and composition NO for relay output Output thermal current 5 A for 2 outputs (relay output) Electrical durability 500000 cycles AC-12 at 230 V, 1.5 A for relay output conforming to EN/IEC 60947-5-1 500000 cycles AC-15 at 230 V, 0.9 A for relay output conforming to EN/IEC 60947-5-1 500000 cycles DC-12 at 24 V, 1.5 A for relay output conforming to EN/IEC 60947-5-1 500000 cycles DC-13 at 24 V, 0.6 A for relay output conforming to EN/IEC 60947-5-1 500000 cycles DC-13 at 24 V, 0.6 A for relay output conforming to EN/IEC 60947-5-1 500000 cycles DC-13 at 24 V, 0.6 A for relay output conforming to EN/IEC 60947-5-1 500000 cycles DC-13 at 24 V, 0.6 A for relay output conforming to EN/IEC 60947-5-1 500000 cycles DC-13 at 24 V, 0.6 A for relay output conforming to EN/IEC 60947-5-1 500000 cycles (relay output) Operating rate in Hz 0.1 Hz (at le) for relay output Mechanical durability 10000000 cycles (relay output) (I/Ump) rated impulse withstand voltage 4 KV conforming to EN/IEC 60947-1 and EN/IEC 60664-1 Clock With Response time 10 ms (from state 0 to state 1) for relay output 5 ms (from state 1 to state 0) for discrete input 50 ms with ladder programming (from state 1 to state 0) for discrete input 50 ms with ladder programming (from state 1 to state 0) for discrete input 50255 ms with FBD programming (from state 1 to state 0) for discrete input 50255 ms with FBD programming (grown state 1 to state 0) for discrete input 50255 ms with FBD programming (grown state 1 to state 0) for discrete input 50255 ms with FBD programming (grown state 1 to state 0) for discrete input 50255 ms wi	Number of outputs	10 relay output(s)
Output thermal current \$ A for 2 outputs (relay output) 8 A for 8 outputs (relay output) \$ 00000 cycles AC-12 at 230 V, 1.5 A for relay output conforming to EN/IEC 60947-5-1 500000 cycles AC-15 at 230 V, 0.9 A for relay output conforming to EN/IEC 60947-5-1 500000 cycles DC-13 at 24 V, 0.9 A for relay output conforming to EN/IEC 60947-5-1 500000 cycles DC-13 at 24 V, 0.6 A for relay output conforming to EN/IEC 60947-5-1 500000 cycles DC-13 at 24 V, 0.6 A for relay output conforming to EN/IEC 60947-5-1 500000 cycles DC-13 at 24 V, 0.6 A for relay output conforming to EN/IEC 60947-5-1 Switching capacity in mA >= 10 mA at 12 V (relay output) Operating rate in Hz 0.1 Hz (at le) for relay output 10 Hz (no load) for relay output I/Uimp] rated impulse withstand voltage 4 kV conforming to EN/IEC 60947-1 and EN/IEC 60664-1 Clock With Response time 10 ms (from state 0 to state 1) for relay output 5 ms (from state 1 to state 0) for relay output 5 ms with ladder programming (from state 0 to state 1) for discrete input 5 ms with ladder programming (from state 1 to state 0) for discrete input 5 ms with ladder programming (from state 1 to state 0) for discrete input 5 ms with FBD programming (from state 1 to state 0) for discrete input 5 ms with FBD programming (from state 1 to state 0) for discrete input 5 ms crew terminals, clamping capacity: 1 x 0.21 x 2.5 mm² AWG 25AWG 14 semi-solid Screw terminals, clamping capacity: 1 x 0.21 x 2.5 mm² AWG 25AWG 14 semi-solid Screw terminals, clamping capacity: 2 x 0.22 x 1.5 mm² AWG 24AWG 16 solid Screw terminals, clamping capacity: 2 x 0.22 x 1.5 mm² AWG 24AWG 16 solid Screw terminals, clamping capacity: 2 x 0.22 x 1.5 mm² AWG 24AWG 16 flexible with cable end Tightening torque 0.5 N.m Overvoltage category Ill conforming to EN/IEC 60664-1	Output voltage limits	- ····
Electrical durability 500000 cycles AC-12 at 230 V, 1.5 A for relay output conforming to EN/IEC 60947-5-1 500000 cycles AC-15 at 230 V, 0.9 A for relay output conforming to EN/IEC 60947-5-1 500000 cycles DC-12 at 24 V, 1.5 A for relay output conforming to EN/IEC 60947-5-1 500000 cycles DC-13 at 24 V, 0.6 A for relay output conforming to EN/IEC 60947-5-1 500000 cycles DC-13 at 24 V, 0.6 A for relay output conforming to EN/IEC 60947-5-1 500000 cycles DC-13 at 24 V, 0.6 A for relay output conforming to EN/IEC 60947-5-1 Switching capacity in mA >= 10 mA at 12 V (relay output) Operating rate in Hz 0.1 Hz (at le) for relay output 10 Hz (no load) for relay output 10 Hz (no load) for relay output Mechanical durability 10000000 cycles (relay output) (IJimp] rated impulse withstand voltage 4 kV conforming to EN/IEC 60947-1 and EN/IEC 60664-1 Clock With Response time 10 ms (from state 0 to state 1) for relay output 5 ms (from state 1 to state 0) for relay output 50 ms with ladder programming (from state 1 to state 0) for discrete input 50 ms with ladder programming (from state 1 to state 0) for discrete input 50 m.255 ms with FBD programming (from state 0 to state 1) for discrete input 50 m.255 ms with FBD programming (from state 1 to state 0) for discrete input 50 m.255 ms with FBD programming (from state 1 to state 0) for discrete input 50 m.255 ms with FBD programming (from state 1 to state 0) for discrete input 50 ms with ladder programming (from state 1 to state 0) for discrete input 50 ms with ladder programming (from state 1 to state 0) for discrete input 50 ms with ladder programming (from state 1 to state 0) for discrete input 50 ms with ladder grogramming (from state 2 to state 0) for discrete input 50 ms with ladder grogramming (from state 2 to state 0) for discrete input 50 ms with ladder grogramming (from state 2 to state 0) for discrete input 50 ms with ladder grogramming (from state 2 to state 0) for discrete input 50 ms with ladder grogramming (from state 2 to state 0) for discrete input 50 ms	Contacts type and composition	NO for relay output
S00000 cycles AC-15 at 230 V, 0.9 A for relay output conforming to EN/IEC 60947-5-1 500000 cycles DC-12 at 24 V, 1.5 A for relay output conforming to EN/IEC 60947-5-1 500000 cycles DC-13 at 24 V, 0.6 A for relay output conforming to EN/IEC 60947-5-1 Switching capacity in mA	Output thermal current	
Operating rate in Hz O.1 Hz (at le) for relay output 10 Hz (no load) for relay output 10 Hz (no load) for relay output) I(Uimp] rated impulse withstand voltage 4 kV conforming to EN/IEC 60947-1 and EN/IEC 60664-1 Clock With Response time 10 ms (from state 0 to state 1) for relay output 5 ms (from state 1 to state 0) for relay output 50 ms with ladder programming (from state 0 to state 1) for discrete input 50 ms with ladder programming (from state 0 to state 1) for discrete input 50255 ms with FBD programming (from state 0 to state 1) for discrete input 50255 ms with FBD programming (from state 1 to state 0) for discrete input 50255 ms with FBD programming (from state 1 to state 0) for discrete input 50255 ms with FBD programming (from state 1 to state 0) for discrete input 50255 ms with FBD programming (from state 1 to state 0) for discrete input 50255 ms with FBD programming (from state 1 to state 0) for discrete input 50255 ms with FBD programming (from state 1 to state 0) for discrete input 50255 ms with FBD programming (from state 1 to state 0) for discrete input 50255 ms with FBD programming (from state 1 to state 0) for discrete input 50255 ms with FBD programming (from state 1 to state 0) for discrete input 50255 ms with FBD programming (from state 1 to state 0) for discrete input 50255 ms with FBD programming (from state 1 to state 0) for discrete input 50255 ms with FBD programming (from state 1 to state 0) for discrete input 50255 ms with FBD programming (from state 1 to state 0) for discrete input 50255 ms with FBD programming (from state 1 to state 0) for discrete input 50255 ms with FBD programming (from state 1 to state 0) for discrete input 50255 ms with FBD programming (from state 0 to state 1) for discrete input 50255 ms with FBD programming (from state 0 to state 1) for discrete input 50255 ms with FBD programming (from state 0 to state 1) for discrete input 50255 ms with FBD programming (from state 0 to state 1) for discret	Electrical durability	500000 cycles AC-15 at 230 V, 0.9 A for relay output conforming to EN/IEC 60947-5-1 500000 cycles DC-12 at 24 V, 1.5 A for relay output conforming to EN/IEC 60947-5-1
Mechanical durability 10000000 cycles (relay output) [Uimp] rated impulse withstand voltage 4 kV conforming to EN/IEC 60947-1 and EN/IEC 60664-1 Clock With Response time 10 ms (from state 0 to state 1) for relay output 5 ms (from state 1 to state 0) for relay output 50 ms with ladder programming (from state 0 to state 1) for discrete input 50 ms with ladder programming (from state 1 to state 0) for discrete input 50 ms with FBD programming (from state 1 to state 0) for discrete input 50255 ms with FBD programming (from state 1 to state 0) for discrete input 50255 ms with FBD programming (from state 1 to state 0) for discrete input 50255 ms with FBD programming (from state 1 to state 0) for discrete input 50255 ms with FBD programming (from state 1 to state 0) for discrete input 50255 ms with FBD programming (from state 1 to state 0) for discrete input 50255 ms with FBD programming (from state 1 to state 0) for discrete input 50255 ms with FBD programming (from state 1 to state 0) for discrete input 50255 ms with FBD programming (from state 1 to state 0) for discrete input 50255 ms with FBD programming (from state 1 to state 0) for discrete input 50255 ms (from state 1) for discrete input 50255 ms (from state	Switching capacity in mA	>= 10 mA at 12 V (relay output)
[Uimp] rated impulse withstand voltage 4 kV conforming to EN/IEC 60947-1 and EN/IEC 60664-1 Clock With Response time 10 ms (from state 0 to state 1) for relay output 5 ms (from state 1 to state 0) for relay output 50 ms with ladder programming (from state 0 to state 1) for discrete input 50 ms with ladder programming (from state 1 to state 0) for discrete input 50255 ms with FBD programming (from state 1 to state 0) for discrete input 50255 ms with FBD programming (from state 1 to state 0) for discrete input 50255 ms with FBD programming (from state 1 to state 0) for discrete input 50255 ms with FBD programming (from state 1 to state 0) for discrete input 50255 ms with FBD programming (appacity: 1 x 0.21 x 2.5 mm² AWG 25AWG 14 semi-solid Screw terminals, clamping capacity: 1 x 0.21 x 2.5 mm² AWG 25AWG 14 semi-solid Screw terminals, clamping capacity: 1 x 0.21 x 2.5 mm² AWG 24AWG 14 flexible with cable end Screw terminals, clamping capacity: 2 x 0.22 x 1.5 mm² AWG 24AWG 16 solid Screw terminals, clamping capacity: 2 x 0.252 x 0.75 mm² AWG 24AWG 18 flexible with cable end Screw terminals, clamping capacity: 2 x 0.252 x 0.75 mm² AWG 24AWG 18 flexible with cable end Screw terminals, clamping capacity: 2 x 0.252 x 0.75 mm² AWG 24AWG 18 flexible with cable end Screw terminals, clamping capacity: 2 x 0.252 x 0.75 mm² AWG 24AWG 18 flexible with cable end Screw terminals, clamping capacity: 2 x 0.252 x 0.75 mm² AWG 24AWG 18 flexible with cable end Screw terminals, clamping capacity: 2 x 0.252 x 0.75 mm² AWG 24AWG 18 flexible with cable end Screw terminals, clamping capacity: 2 x 0.252 x 0.75 mm² AWG 24AWG 18 flexible with cable end Screw terminals, clamping capacity: 2 x 0.252 x 0.75 mm² AWG 24AWG 18 flexible with cable end Screw terminals, clamping capacity: 2 x 0.252 x 0.75 mm² AWG 24AWG 18 flexible with cable end Screw terminals, clamping capacity: 2 x 0.252 x 0.75 mm² AWG 24AWG 18 flexible with cable end Screw termin	Operating rate in Hz	` ' ' ' '
Clock With Response time 10 ms (from state 0 to state 1) for relay output 5 ms (from state 1 to state 0) for relay output 50 ms with ladder programming (from state 1 to state 0) for discrete input 50 ms with ladder programming (from state 1 to state 0) for discrete input 50 ms with FBD programming (from state 1 to state 1) for discrete input 50255 ms with FBD programming (from state 1) for discrete input 50255 ms with FBD programming (from state 0) for discrete input 50255 ms with FBD programming (from state 1) for discrete input 50255 ms with FBD programming (from state 1) for discrete input 50255 ms with FBD programming (from state 1) for discrete input 50255 ms with FBD programming (from state 1) for discrete input 50255 ms with FBD programming (from state 1) for discrete input 50255 ms with FBD programming (from state 1) for discrete input 50255 ms with FBD programming (from state 2) to state 1) for discrete input 50255 ms with FBD programming (from state 2) to state 1) for discrete input 50255 ms with FBD programming (from state 2) to state 1) for discrete input 50255 ms with FBD programming (from state 2) to state 2) for discrete input 50255 ms with FBD programming (from state 2) to state 2) for discrete input 50255 ms with FBD programming (from state 2) to state 2) for discrete input 50255 ms with FBD programming (from state 2) to state 2) for discrete input 50255 ms with FBD programming (from state 2) to state 2) for discrete input 50255 ms with FBD programming (from state 2) to state 2) for discrete input 50255 ms with FBD programming (from state 2) to state 2) for discrete input 50255 ms with FBD programming (from state 2) to state 2) for discrete input 50255 ms with FBD programming (from state 2) to state 2) for discrete input 50255 ms with FBD programming (from state 2) to state 2) for discrete input 50250 ms with FBD programming (from state 2) to state 2) for discrete input 50255 ms with FBD programming (from state 2) to state	Mechanical durability	10000000 cycles (relay output)
Response time 10 ms (from state 0 to state 1) for relay output 5 ms (from state 1 to state 0) for relay output 50 ms with ladder programming (from state 0 to state 1) for discrete input 50 ms with ladder programming (from state 0 to state 1) for discrete input 50255 ms with FBD programming (from state 0 to state 1) for discrete input 50255 ms with FBD programming (from state 1 to state 0) for discrete input 50255 ms with FBD programming (from state 1 to state 0) for discrete input Connections - terminals Screw terminals, clamping capacity: 1 x 0.21 x 2.5 mm² AWG 25AWG 14 semi-solid Screw terminals, clamping capacity: 1 x 0.251 x 2.5 mm² AWG 25AWG 14 flexible with cable end Screw terminals, clamping capacity: 2 x 0.252 x 1.5 mm² AWG 24AWG 16 solid Screw terminals, clamping capacity: 2 x 0.252 x 0.75 mm² AWG 24AWG 18 flexible with cable end Tightening torque 0.5 N.m Overvoltage category Ill conforming to EN/IEC 60664-1	[Uimp] rated impulse withstand voltage	4 kV conforming to EN/IEC 60947-1 and EN/IEC 60664-1
5 ms (from state 1 to state 0) for relay output 50 ms with ladder programming (from state 0 to state 1) for discrete input 50 ms with ladder programming (from state 1 to state 0) for discrete input 50255 ms with FBD programming (from state 1 to state 0) for discrete input 50255 ms with FBD programming (from state 1 to state 0) for discrete input 50255 ms with FBD programming (from state 1 to state 0) for discrete input Connections - terminals Screw terminals, clamping capacity: 1 x 0.21 x 2.5 mm² AWG 25AWG 14 semi-solid Screw terminals, clamping capacity: 1 x 0.251 x 2.5 mm² AWG 24AWG 14 flexible with cable end Screw terminals, clamping capacity: 2 x 0.252 x 1.5 mm² AWG 24AWG 16 solid Screw terminals, clamping capacity: 2 x 0.252 x 0.75 mm² AWG 24AWG 18 flexible with cable end Tightening torque 0.5 N.m Overvoltage category Ill conforming to EN/IEC 60664-1	Clock	With
Screw terminals, clamping capacity: 1 x 0.21 x 2.5 mm² AWG 25AWG 14 solid Screw terminals, clamping capacity: 1 x 0.251 x 2.5 mm² AWG 24AWG 14 flexible with cable end Screw terminals, clamping capacity: 2 x 0.22 x 1.5 mm² AWG 24AWG 16 solid Screw terminals, clamping capacity: 2 x 0.252 x 0.75 mm² AWG 24AWG 18 flexible with cable end Tightening torque 0.5 N.m Overvoltage category III conforming to EN/IEC 60664-1	Response time	5 ms (from state 1 to state 0) for relay output 50 ms with ladder programming (from state 0 to state 1) for discrete input 50 ms with ladder programming (from state 1 to state 0) for discrete input 50255 ms with FBD programming (from state 0 to state 1) for discrete input
Overvoltage category III conforming to EN/IEC 60664-1	Connections - terminals	Screw terminals, clamping capacity: 1 x 0.21 x 2.5 mm² AWG 25AWG 14 solid Screw terminals, clamping capacity: 1 x 0.251 x 2.5 mm² AWG 24AWG 14 flexible with cable end Screw terminals, clamping capacity: 2 x 0.22 x 1.5 mm² AWG 24AWG 16 solid Screw terminals, clamping capacity: 2 x 0.252 x 0.75 mm² AWG 24AWG 18 flexible with cable
	Tightening torque	0.5 N.m
Product weight 0.4 kg	Overvoltage category	III conforming to EN/IEC 60664-1
	Product weight	0.4 kg

Environment

Immunity to microbreaks	<= 10 ms
Product certifications	C-Tick UL GL GOST CSA
Standards	EN/IEC 61000-4-6 level 3 EN/IEC 61000-4-3 EN/IEC 61000-4-2 level 3 EN/IEC 61000-4-4 level 3 EN/IEC 60068-2-27 Ea EN/IEC 60068-2-6 Fc EN/IEC 61000-4-11 EN/IEC 61000-4-12 EN/IEC 61000-4-5
IP degree of protection	IP20 (terminal block) conforming to IEC 60529 IP40 (front panel) conforming to IEC 60529
Environmental characteristic	EMC directive conforming to EN/IEC 61000-6-2 EMC directive conforming to EN/IEC 61000-6-3 EMC directive conforming to EN/IEC 61000-6-4 EMC directive conforming to EN/IEC 61131-2 zone B Low voltage directive conforming to EN/IEC 61131-2
Disturbance radiated/conducted	Class B conforming to EN 55022-11 group 1
Pollution degree	2 conforming to EN/IEC 61131-2
Ambient air temperature for operation	-2040 °C in non-ventilated enclosure conforming to IEC 60068-2-1 and IEC 60068-2-2 -2055 °C conforming to IEC 60068-2-1 and IEC 60068-2-2
Ambient air temperature for storage	-4070 °C
Operating altitude	2000 m
Altitude transport	<= 3048 m
Relative humidity	95 % without condensation or dripping water

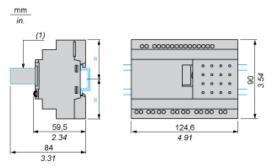
Contractual warranty

Warranty period

18 months

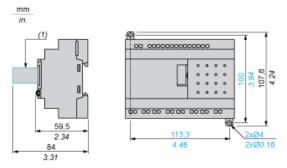
Compact and Modular Smart Relays

Mounting on 35 mm/1.38 in. DIN Rail



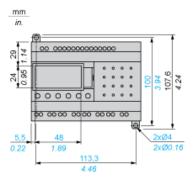
(1) With SR2USB01 or SR2BTC01

Screw Fixing (Retractable Lugs)



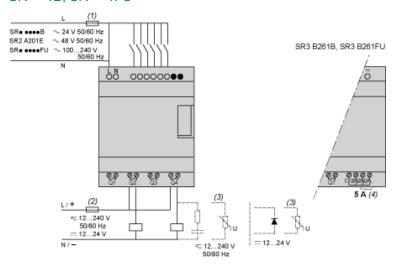
(1) With SR2USB01 or SR2BTC01

Position of Display



Connection of Smart Relays on AC Supply

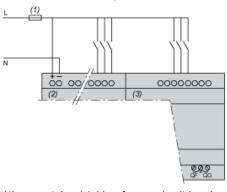
SR --- 1B, SR --- 1FU



- (1) 1 A quick-blow fuse or circuit-breaker.
- (2) Fuse or circuit-breaker.
- (3) Inductive load.
- (4) Q9 and QA: 5 A (max. current in terminal C: 10 A).

With Discrete I/O Extension Module

SR3B•••B + SR3XT•••B, SR3B•••FU + SR3XT•••FU



(1) 1 A quick-blow fuse or circuit-breaker.

NOTE: QF and QG: 5 A for SR3XT141.

Product data sheet **Performance Curves**

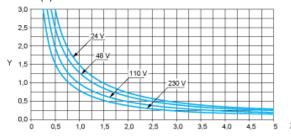
SR3B261FU

Compact and Modular Smart Relays

Electrical Durability of Relay Outputs

(in millions of operating cycles, conforming to IEC/EN 60947-5-1)

AC-12 (1)

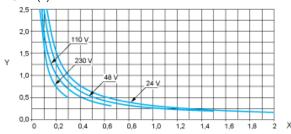


Current (A)

X: Y: Millions of operating cycles

(1) AC-12: switching resistive loads and opto-coupler isolated solid-state loads, cos ≥ 0.9.

AC-14 (1)

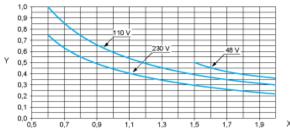


X: Current (A)

Y: Millions of operating cycles

(1) AC-14: switching small electromagnetic loads ≤ 72 VA, make: cos = 0.3, break: cos = 0.3.

AC-15 (1)



Current (A)

X: Y: Millions of operating cycles

(1) AC-15: switching electromagnetic loads ≥ 72 VA, make: cos = 0.7, break: cos = 0.4.