Note: This datasheet may be out of date.

Please download the latest datasheet of LDB212G4005C-001 from the official website of Murata Manufacturing

Co., Ltd.

https://www.murata.com/en-eu/products/productdetail?partno=LDB212G4005C-001

LDB212G4005C-001





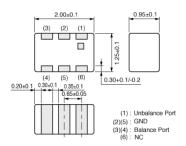




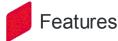


Appearance & Shape





^{*} Terminal of "NC" should be connected the floating land.



Chip type SMD baluns constructed with copper conductor and ceramic material.

Ideal for high-frequency applications.

Small-size and low-loss baluns can be customized for the balance impedance of 50ohm to 200ohm.

- 1. Available in the 2300MHz to 2500MHz frequency range.
- 2. Impedance at balanced terminals is 50ohm.
- 3. Small, Low-profiled SMD.
- 4. Low loss.
- 5. Available in tape and reel packing for automatic mounting.



Packaging Information

Packaging	Specifications	Minimum Order Quantity
-	180mm Embossed Tape	4000

1 of 3

Attention

1. This datasheet is downloaded from the website of Murata Manufacturing Co., Ltd. Therefore, it's specifications are subject to change or our products in it may be discontinued without advance notice. Please check with no ur sales representatives or product engineers before ordering.

2. This datasheet has early being passifications because there is no expense for datafacturing the product of the product of

2. This datasheet has only typical specifications because there is no space for detailed specifications.

Therefore, please review our product specifications or consult the approval sheet for product specifications before ordering



^{*} All the technical data and information contained herein are subject to change without prior notice. (in mm



Note: This datasheet may be out of date

 $\underline{ Please \ download \ the \ latest \ data sheet \ of \ LDB212G4005C-001 \ from \ the \ official \ website \ of \ Murata \ Manufacturing } }$ Co., Ltd. https://www.murata.com/en-eu/products/productdetail?partno=LDB212G4005C-001

LDB212G4005C-001



Applications	WLAN BT	
Center Frequency	2400.00MHz	
Frequency Range	2300.00MHz to 2500.00MHz	
Insertion Loss I)	0.8dB max. (at 25°C)	
Insertion Loss II)	0.9dB max. (-40 to +85°C)	
Unbalance Impedance (Nom.)	50Ω	
Balance Impedance (Differential) (Nom.)	50Ω	
Unbalance Port VSWR	2.0 max. (Balance Port:at 50ohm)	
Power Capacity	0.5W	
Operating Temperature Range	-40°C to 85°C	
L x W (size)	2.00x1.25mm	
Thickness(max.)	1.05mm	

2 of 3

Attention

1. This datasheet is downloaded from the website of Murata Manufacturing Co., Ltd. Therefore, it's specifications are subject to change or our products in it may be discontinued without advance notice. Please check with our sales representatives or product engineers before ordering. 2.This datasheet has only typical specifications because there is no space for detailed specifications.

Therefore, please review our product specifications or consult the approval sheet for product specifications before ordering



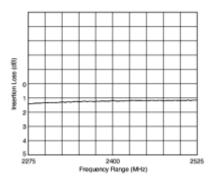
URL: https://www.murata.com/

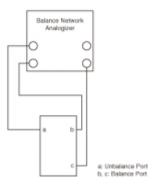
Co., Ltd.

https://www.murata.com/en-eu/products/productdetail?partno=LDB212G4005C-001

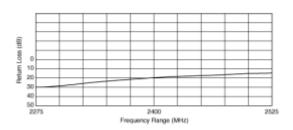
LDB212G4005C-001



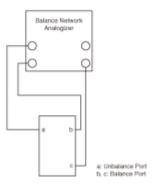




Insertion Loss Characteristics



Measurement Circuit of Insertion Loss



Characteristics of Unbalance Port VSWR

Measurement Circuit of Unbalance Port VSWR

3 of 3

Attention

1. This datasheet is downloaded from the website of Murata Manufacturing Co., Ltd. Therefore, it's specifications are subject to change or our products in it may be discontinued without advance notice. Please check with our sales representatives or product engineers before ordering.

2. This datasheet has only typical specifications because there is no space for detailed specifications.

Therefore, please review our product specifications or consult the approval sheet for product specifications before ordering.



URL: https://www.murata.com/

Last updated : 2018/08/21