Chip Beads (2506031007H0)



Part Number: 2506031007H0

MULTI- LAYER CHIP BEAD

Part Number System: Example 2512063017Y1

25	1206	301	7	Υ	1
Chip Bead		Impedance Code	Packaging Code	Material Code	Current Code 0 < 1.0A
Code		300 Ω	6= Bulk Packed	Y = Standard Signal Speed	1 ≥ 1.0A < 2.0A
			Taped and Reeled 7" Reel Taped and Reeled 13" Reel	Z = High Signal Speed H = GHz Speed	3 ≥3.0A <4.0A ETC

Fair- Rite offers a broad selection of cost effective multi- layer chip beads to suppress conducted EMI signals. Chip beads can be used in an array of devices such as cellular phones, computers, laptops, pagers, etc. The small package sizes accommodate automated placements and allow for a dense packaging of circuit boards.

Chip Beads are available in standard, high and GHz signal speeds.

Packaging Options:

- All multi- layer chip beads are supplied taped and reeled, if required bulk packed chip beads can be provided.

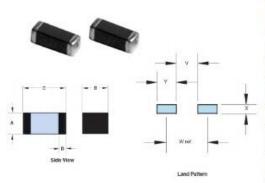
The suggested land patterns are in accordance to the latest revision of IPC-7351.

Weight: 0.006 (g)

Package Size: 0603 (1608)

D.		1 4 1	í	1 11 1	-	1 .	
Dim	mm	mm tol	non	ninal inch	1ľ	nch misc	
A	0.8	±0.15	0.0	31			
В	0.8	±0.15	0.0	31			
С	1.6	±0.15	0.0	63			
D	0.4	±0.20	0.0	16			
Land	Pattern	S					
V		W		X	Y		Z
0.60		1.70		1.00	1.1		
(0.024)	! ")	(0.067")		(0.039")	0.0)43")	_

Reel Information						
Tape Width	Pitch	Parts 7"	Parts 13"	Parts 14"		
mm	mm	Reel	Reel	Reel		
8	4	4000	10000			



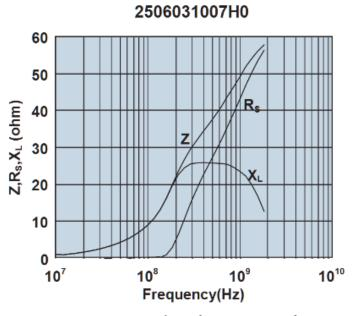
							Land P	atterns			Reel Int	formation
Pkg. Size	A	В	С	D	WŁ (g)	٧	W (ref)	×	Υ	Tape Width mm	Pitch mm	Parti 7" Roei
0402 (1005)	0.5±0.05 0.020	0.5±0.05 0.020	1.0±0.05 0.040	0.25±0.15 0.010	0.002	0.40 0.016	1.30 0.051	0.70 0.028	0.90 0.035	8	4	10000
0603 (1608)	0.8±0.15 0.031	0.8±0.15 0.031	1.6±0.15 0.063	0.4±0.2 0.016	0.006	0.60 0.024	1.70 0.067	1.00	1.10 0.043	8	4	4000
0805 (2012)	0.9±0.2 0.035	1.25±0.2 0.049	2.0±0.2 0.079	0.5±0.3 0.020	0.01	0.60 0.024	1.90 0.075	1.50 0.059	1.30 0.051	8	4	4000
1206 (3216)	1.1±0.2 0.043	1.6±0.2 0.063	3.2±0.2 0.126	0.7±0.3 0.028	0.03	1.20 0.047	2.80 0.110	1.80 0.071	1.60 0.063	8	4	3000
1806 (4516)	1.6±0.2 0.063	1.6±0.2 0.063	4.5±0.2 0.177	0.7±0.3 0.028	0.06	2.00 0.079	3.90 0.154	1.80 0.071	1.90 0.075	12	8	2000
1812 (4532)	1.5±0.2 0.059	3.2±0.2 0.126	4.5±0.2 0.177	0.7±0.3 0.028	0.09	2.00 0.079	3.90 0.154	3.40 0.134	1.90 0.075	12	8	1000

Chart Legend + Test frequency

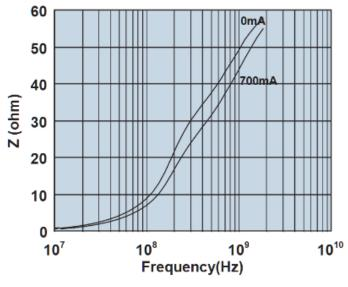
Typical Impe	edance (Ω)
50 MHz	5
100 MHz ⁺	10 ±25%
500 MHz	43
1000 MHz ⁺	-

Electrical Properties				
Max DCR (Ω)	0.1			
Max Current (mA)	900			

The impedance values listed are typical values. The nominal impedance with a \pm -25% tolerance is specified for the \pm marked 100 MHz. Chip beads are measured for impedance on the HP 4291A and fixture HP 16192A. Chip beads are 100% tested for impedance and dc resistance.



Impedance, reactance, and resistance vs. frequency.



Impedance vs. frequency with dc bias.