

## **Features**

- Surface mount packaging for automated assembly
- Small footprint size (1210) and low profile for space-constrained mobile applications
- Ultra-low resistance, quick response
- RoHS compliant\*
- Agency recognition: 🔊 🖴



# MF-USML/X Series - Low Ohmic PTC Resettable Fuses

## **Electrical Characteristics**

Model	V max.	I max.	I <sub>hold</sub>	I <sub>trip</sub>	Resis	stance	Max. Time To Trip		Tripped Power Dissipation	Certifications	
			at 23 °C at 23 °C Ohms		at 23 °C		Watts at 23 °C	cUL	ΤÜV		
	Volts	Amps	Am	nps	R <sub>min</sub>	R₁max	Amps	Seconds	Тур.	E174545	R50391579
MF-USML175/12	12	50	1.75	3.5	0.006	0.050	8.0	0.8	1.0	1	1
MF-USML200/12	12	50	2.0	4.0	0.005	0.040	8.0	5.0	1.0	1	✓
MF-USML260/12	12	50	2.6	5.2	0.004	0.030	8.0	5.0	1.0	1	1
MF-USML300/12	12	50	3.0	6.0	0.003	0.024	15.0	5.0	1.0	1	✓
MF-USML350/12	12	50	3.5	7.0	0.002	0.022	17.0	5.0	1.0	1	/
MF-USML380/12	12	50	3.8	7.6	0.002	0.020	19.0	5.0	1.0	1	✓
MF-USML400/12	12	50	4.0	8.0	0.002	0.018	20.0	5.0	1.0	1	/
MF-USML450/12	12	50	4.5	9.0	0.002	0.014	22.5	2.0	1.0	1	/
MF-USML500/12	12	50	5.0	10.0	0.001	0.012	25.0	2.0	1.2	1	1
MF-USML550/12	12	50	5.5	11.0	0.001	0.010	27.5	2.0	1.2	1	/

### **Environmental Characteristics**

Operating Temperature	40 °C to +85 °C					
Storage Condition						
Before Opening	+40 °C max. / 70 % RH max.					
After Opening	+40 °C max. / 10 % RH max.					
Floor Condition After Opening	Consumption within 4 weeks at floor condition +30 °C max. / 60 % RH max.					
Passive Aging	+85 °C, 1000 hours	±10 % typical resistance change				
Humidity Aging	+85 °C, 85 % R.H. 100 hours	±15 % typical resistance change				
Thermal Shock	+85 °C to -40 °C, 20 times	±30 % typical resistance change				
Solvent Resistance	MIL-STD-202, Method 215	No change (marking still legible)				
Vibration	MIL-STD-883C, Method 2007.1,	No change (R <sub>min</sub> <r<r<sub>1max)</r<r<sub>				
	Condition A	- Thirt Thiax				
Moisture Sensitivity Level (MSL)	See Note					
ESD Classification - HBM	6					

## **Test Procedures and Requirements**

Test	Test Conditions	Accept/Reject Criteria
Visual/Mech	. Verify dimensions and materials	. Per MF physical description
Resistance	. In still air @ 23 °C	$R_{min} \le R \le R_{1max}$
	. At specified current, V <sub>max</sub> , 23 °C	
	. 30 min. at I <sub>hold</sub>	
	. V <sub>max</sub> , I <sub>max</sub> , 100 cycles	
Trip Endurance	. V <sub>max</sub> , 48 hours	. No arcing or burning
Solderability	. 245 °C ±5 °C, 5 seconds	. 95 % min. coverage



## WARNING Cancer and Reproductive Harm - www.P65Warnings.ca.gov

- RoHS Directive 2015/863, Mar 31, 2015 and Annex.
- Bourns considers a product to be "halogen free" if (a) the Bromine (Br) content is 900 ppm or less; (b) the Chlorine (Cl) content is 900 ppm or less; and (c) the total Bromine (Br) and Chlorine (CI) content is 1500 ppm or less.

Specifications are subject to change without notice.

Users should verify actual device performance in their specific applications.

## **Applications**

- Li-ion battery pack protection
- Power delivery port protection
- Higher voltage withstand
- PC motherboards Plug & Play protection
- Mobile phones battery & charging protection
- USB port protection
- Game console port protection

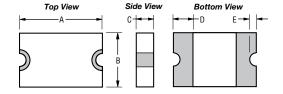
# **MF-USML/X Series – Low Ohmic PTC Resettable Fuses**

## BOURNS

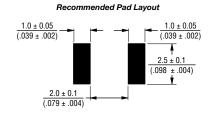
## **Product Dimensions**

Model	Α		В		С		D	E	
wodei	Min.	Max.	Min.	Max.	Min.	Max.	Min.	Min.	Max.
MF-USML175/12									
MF-USML200/12	3.00 (0.12)	3.43 (0.14)	<u>2.35</u> (0.09)	2.80 (0.11)	0.40 (0.016)	0.80 (0.031)	0.25 (0.010)	0.05 (0.002)	0.45 (0.018)
MF-USML260/12									
MF-USML300/12	3.00 (0.12)		2.35 (0.09)	<u>2.80</u> (0.11)	0.60 (0.024)	1.20 (0.047)	0.25 (0.010)	0.05 (0.002)	0.45 (0.018)
MF-USML350/12		3.43 (0.14)							
MF-USML380/12									
MF-USML400/12									
MF-USML450/12									
MF-USML500/12									
MF-USML550/12									

DIMENSIONS:  $\frac{MM}{(INCHES)}$ 



**Terminal material:** ENIG-plated terminals



#### **Packaging Quantity**

MF-USML175/12  $\sim$  MF-USML260/12 = 5000 pcs. per reel MF-USML300/12  $\sim$  MF-USML550/12 = 3500 pcs. per reel

## Thermal Derating Table - Ihold (Amps)

Model	Ambient Operating Temperature									
Model	-40 °C	-20 °C	0 °C	23 °C	40 °C	50 °C	60 °C	70 °C	85 °C	
MF-USML175/12	2.57	2.33	2.07	1.75	1.49	1.34	1.24	1.00	0.88	
MF-USML200/12	2.94	2.65	2.35	2.00	1.70	1.53	1.42	1.14	1.00	
MF-USML260/12	3.82	3.46	3.07	2.60	2.21	1.95	1.85	1.48	1.30	
MF-USML300/12	4.41	3.99	3.54	3.00	2.55	2.30	2.13	1.71	1.50	
MF-USML350/12	5.10	4.65	4.13	3.50	2.98	2.65	2.50	2.00	1.75	
MF-USML380/12	5.59	5.05	4.48	3.80	3.23	2.95	2.70	2.17	1.90	
MF-USML400/12	5.80	5.25	4.70	4.00	3.40	3.10	2.80	2.28	2.00	
MF-USML450/12	6.30	5.65	4.95	4.50	3.83	3.40	2.95	2.50	2.05	
MF-USML500/12	7.00	6.25	5.50	5.00	4.25	3.75	3.25	2.75	2.25	
MF-USML550/12	7.70	6.90	6.05	5.50	4.68	4.15	3.60	3.05	2.40	

Specifications are subject to change without notice.

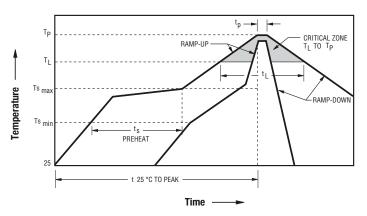
Users should verify actual device performance in their specific applications.

The products described herein and this document are subject to specific legal disclaimers as set forth on the last page of this document, and at <a href="https://www.bourns.com/docs/legal/disclaimer.pdf">www.bourns.com/docs/legal/disclaimer.pdf</a>.

# **MF-USML/X Series – Low Ohmic PTC Resettable Fuses**

## BOURNS


## **Solder Reflow Recommendations**



#### Notes:

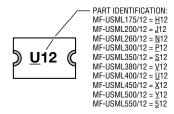
- MF-USML/X models cannot be wave soldered or hand soldered.
  Please contact Bourns for soldering recommendations.
- All temperatures refer to topside of the package, measured on the package body surface.
- If reflow temperatures exceed the recommended profile, devices may not meet the published specifications.
- · Compatible with Pb and Pb-free solder reflow profiles.
- Excess solder may cause a short circuit. Please refer to the Multifuse® Polymer PTC Soldering Recommendation guidelines.

Profile Feature	Pb-Free Assembly					
Average Ramp-Up Rate (Ts <sub>max</sub> to T <sub>p</sub> )	3 °C / second max.					
PREHEAT:						
Temperature Min. (Ts <sub>min</sub> )	150 °C					
Temperature Max. (Ts <sub>max</sub> )	200 °C					
Time (Ts <sub>min</sub> to Ts <sub>max</sub> ) (ts)	60~180 seconds					
TIME MAINTAINED ABOVE:						
Temperature (T <sub>L</sub> )	217 °C					
Time (t <sub>L</sub> )	60~150 seconds					
Peak Temperature (T <sub>p</sub> )	260 °C					
Time within 5 °C of Actual Peak Temperature (t <sub>p</sub> )	20~40 seconds					
Ramp-Down Rate	6 °C / second max.					
Time 25 °C to Peak Temperature	8 minutes max.					



### Typical Part Marking

Represents total content. Layout may vary.

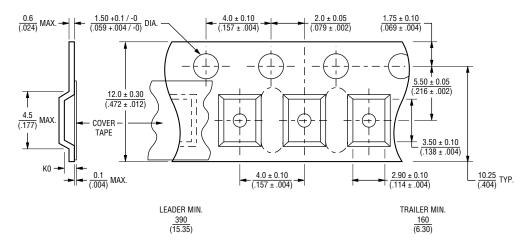


MANUFACTURING DATE CODE IS LOCATED ON PACKING LABEL.

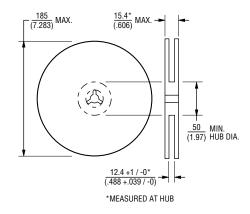
## MF-USML/X SERIES, REV. A, 03/19

## **Packaging Specifications**

MF-USML/X Series per EIA 481



K0  $0.65 \pm 0.10$  ( $0.026 \pm 0.004$ ) MF-USML175/12 ~ MF-USML260/12  $1.10 \pm 0.10$  ( $0.043 \pm 0.004$ ) MF-USML300/12 ~ MF-USML550/12



DIMENSIONS:

MM (INCHES)

# **BOURNS**®

Asia-Pacific: Tel: +886-2 2562-4117 • Email: asiacus@bourns.com

EMEA: Tel: +36 88 885 877 • Email: eurocus@bourns.com

The Americas: Tel: +1-951 781-5500 • Email: americus@bourns.com

www.bourns.com

## **Legal Disclaimer Notice**



This legal disclaimer applies to purchasers and users of Bourns® products manufactured by or on behalf of Bourns, Inc. and its affiliates (collectively, "Bourns").

Unless otherwise expressly indicated in writing, Bourns® products and data sheets relating thereto are subject to change without notice. Users should check for and obtain the latest relevant information and verify that such information is current and complete before placing orders for Bourns® products.

The characteristics and parameters of a Bourns® product set forth in its data sheet are based on laboratory conditions, and statements regarding the suitability of products for certain types of applications are based on Bourns' knowledge of typical requirements in generic applications. The characteristics and parameters of a Bourns® product in a user application may vary from the data sheet characteristics and parameters due to (i) the combination of the Bourns® product with other components in the user's application, or (ii) the environment of the user application itself. The characteristics and parameters of a Bourns® product also can and do vary in different applications and actual performance may vary over time. Users should always verify the actual performance of the Bourns® product in their specific devices and applications, and make their own independent judgments regarding the amount of additional test margin to design into their device or application to compensate for differences between laboratory and real world conditions.

Unless Bourns has explicitly designated an individual Bourns® product as meeting the requirements of a particular industry standard (e.g., ISO/TS 16949) or a particular qualification (e.g., UL listed or recognized), Bourns is not responsible for any failure of an individual Bourns® product to meet the requirements of such industry standard or particular qualification. Users of Bourns® products are responsible for ensuring compliance with safety-related requirements and standards applicable to their devices or applications.

Bourns® products are not recommended, authorized or intended for use in nuclear, lifesaving, life-critical or life-sustaining applications, nor in any other applications where failure or malfunction may result in personal injury, death, or severe property or environmental damage. Unless expressly and specifically approved in writing by two authorized Bourns representatives on a case-by-case basis, use of any Bourns® products in such unauthorized applications might not be safe and thus is at the user's sole risk. Life-critical applications include devices identified by the U.S. Food and Drug Administration as Class III devices and generally equivalent classifications outside of the United States.

Bourns expressly identifies those Bourns® standard products that are suitable for use in automotive applications on such products' data sheets in the section entitled "Applications." Unless expressly and specifically approved in writing by two authorized Bourns representatives on a case-by-case basis, use of any other Bourns® standard products in an automotive application might not be safe and thus is not recommended, authorized or intended and is at the user's sole risk. If Bourns expressly identifies a sub-category of automotive application in the data sheet for its standard products (such as infotainment or lighting), such identification means that Bourns has reviewed its standard product and has determined that if such Bourns® standard product is considered for potential use in automotive applications, it should only be used in such sub-category of automotive applications. Any reference to Bourns® standard product in the data sheet as compliant with the AEC-Q standard or "automotive grade" does not by itself mean that Bourns has approved such product for use in an automotive application.

Bourns® standard products are not tested to comply with United States Federal Aviation Administration standards generally or any other generally equivalent governmental organization standard applicable to products designed or manufactured for use in aircraft or space applications. Bourns expressly identifies Bourns® standard products that are suitable for use in aircraft or space applications on such products' data sheets in the section entitled "Applications." Unless expressly and specifically approved in writing by two authorized Bourns representatives on a case-by-case basis, use of any other Bourns® standard product in an aircraft or space application might not be safe and thus is not recommended, authorized or intended and is at the user's sole risk.

The use and level of testing applicable to Bourns® custom products shall be negotiated on a case-by-case basis by Bourns and the user for which such Bourns® custom products are specially designed. Absent a written agreement between Bourns and the user regarding the use and level of such testing, the above provisions applicable to Bourns® standard products shall also apply to such Bourns® custom products.

Users shall not sell, transfer, export or re-export any Bourns® products or technology for use in activities which involve the design, development, production, use or stockpiling of nuclear, chemical or biological weapons or missiles, nor shall they use Bourns® products or technology in any facility which engages in activities relating to such devices. The foregoing restrictions apply to all uses and applications that violate national or international prohibitions, including embargos or international regulations. Further, Bourns® products and Bourns technology and technical data may not under any circumstance be exported or re-exported to countries subject to international sanctions or embargoes. Bourns® products may not, without prior authorization from Bourns and/or the U.S. Government, be resold, transferred, or re-exported to any party not eligible to receive U.S. commodities, software, and technical data.

To the maximum extent permitted by applicable law, Bourns disclaims (i) any and all liability for special, punitive, consequential, incidental or indirect damages or lost revenues or lost profits, and (ii) any and all implied warranties, including implied warranties of fitness for particular purpose, non-infringement and merchantability.

For your convenience, copies of this Legal Disclaimer Notice with German, Spanish, Japanese, Traditional Chinese and Simplified Chinese bilingual versions are available at:

Web Page: http://www.bourns.com/legal/disclaimers-terms-and-policies

PDF: http://www.bourns.com/docs/Legal/disclaimer.pdf