INDUCTORS

⊗TDK

Inductors for power circuits Wound metal SPM-HZ series (for automotive)



AEC-Q200

SPM6550-HZ type



FEATURES

- O Magnetic shield type wound inductor for power circuits using a metallic magnetic material.
- O Compared to ferrite wound type inductors, it is possible to achieve large current, low Rdc, and compactness.
- O Low inductance variance in high-temperature environments with good DC superimposition characteristics. -40 to 125°C (including self-temperature rise)
- O Metallic magnetic material is used, and the structure has an integrated molded coil, so hum noise is lower than with ferrite core adhesive coils.
- Operating temperature range: -40 to +125 °C (including self-temperature rise)

Compliant with AEC-Q200

APPLICATION

Automotive-related equipment (Car navigation, car audio, electronic power steering, headlights, other)
Application guides: <u>Automotive (xEV)</u>, <u>Car Infotainment</u>

PART NUMBER CONSTRUCTION

SPM	65	550	-	Г	R	33	Ν	Л	H	Z
Series name		limensions ×5.0 mm	Packagi	ing style		tance H)		tance ance	Interna	al code

CHARACTERISTICS SPECIFICATION TABLE

L		Measuring frequency	0		Rated current*		Part No.
					Isat	Itemp	
(µH)	Tolerance	(kHz)	(m Ω)max.	(m Ω)typ.	(A)typ.	(A)typ.	
0.33	±20%	100	2.34	2.12	22.0	26.7	SPM6550T-R33M-HZ
0.47	±20%	100	2.97	2.70	20.5	26.1	SPM6550T-R47M-HZ
0.68	±20%	100	3.74	3.40	16.6	25.2	SPM6550T-R68M-HZ
1.0	±20%	100	4.95	4.50	15.8	17.9	SPM6550T-1R0M-HZ
1.5	±20%	100	6.49	5.90	10.3	17.1	SPM6550T-1R5M-HZ
2.2	±20%	100	10.7	9.70	8.3	14.2	SPM6550T-2R2M-HZ
3.3	±20%	100	17.5	15.9	6.5	10.0	SPM6550T-3R3M-HZ
4.7	±20%	100	24.6	22.3	5.8	8.2	SPM6550T-4R7M-HZ
6.8	±20%	100	38.0	34.5	4.7	6.2	SPM6550T-6R8M-HZ
10.0	±20%	100	60.5	55.0	4.3	4.9	SPM6550T-100M-HZ
15.0	±20%	100	86.4	78.5	3.8	3.6	SPM6550T-150M-HZ
22.0	±20%	100	171.6	156.0	3.0	2.6	<u>SPM6550T-220M-HZ</u>

* Rated current: smaller value of either Isat or Itemp.

Isat: When based on the inductance change rate (20% below the initial value)

Itemp: When based on the temperature increase (temperature increase of 40°C by self heating)

Measurement equipment

Measurement item	Product No.	Manufacturer
L	4284A	Keysight Technologies
DC resistance	AX-111A	ADEX
Rated current Isat	4284A+42841A+42842C	Keysight Technologies

* Equivalent measurement equipment may be used.



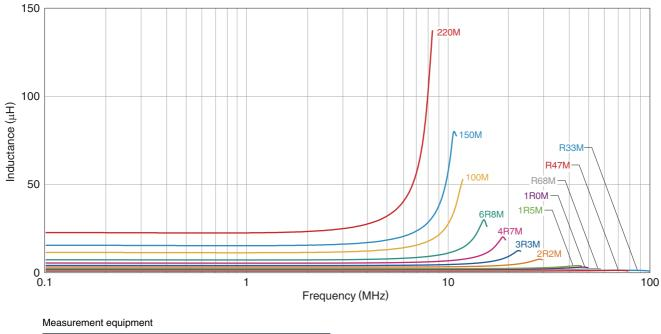
A Please be sure to request delivery specifications that provide further details on the features and specifications of the products for proper and safe use. (1/4) Please note that the contents may change without any prior notice due to reasons such as upgrading.

20190322

INDUCTORS

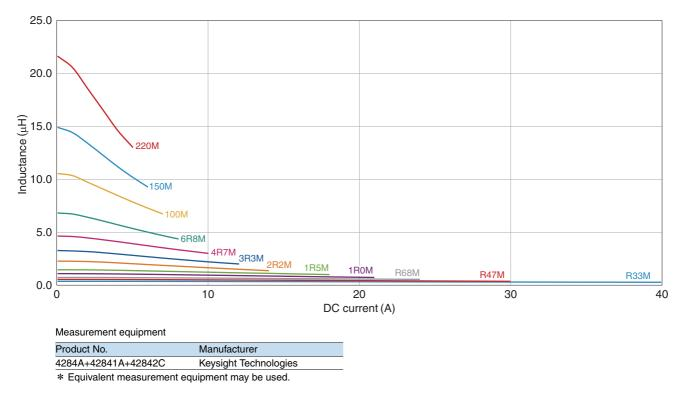
SPM6550-HZ type

L FREQUENCY CHARACTERISTICS



Product No.	Manufacturer		
4294A	Keysight Technologies		
* Equivalent measurement equipment may be used.			

■ INDUCTANCE VS. DC BIAS CHARACTERISTICS



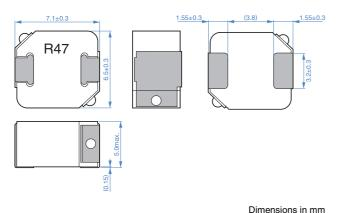
A Please be sure to request delivery specifications that provide further details on the features and specifications of the products for proper and safe use. (2/4) Please note that the contents may change without any prior notice due to reasons such as upgrading.

20190322

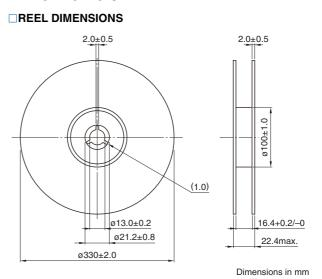
INDUCTORS

SPM6550-HZ type

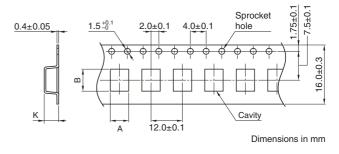
SHAPE & DIMENSIONS



PACKAGING STYLE



TAPE DIMENSIONS



Туре	А	В	К	
SPM6550-HZ	7.4±0.1	7.6±0.1	5.0±0.1	

PACKAGE QUANTITY

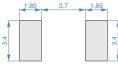
Package quantity	1000 pcs/reel

TEMPERATURE RANGE, INDIVIDUAL WEIGHT

	Operating temperature range*	Storage temperature range**	Individual weight	
	–40 to +125 °C	–40 to +125 °C	1.06 g	
*	Operating temperature range includes self-temperature rise			

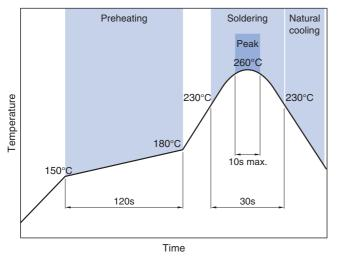
** The storage temperature range is for after the assembly.





Dimensions in mm

RECOMMENDED REFLOW PROFILE



A Please be sure to request delivery specifications that provide further details on the features and specifications of the products for proper and safe use. Please note that the contents may change without any prior notice due to reasons such as upgrading. (3/4)20190322

REMINDERS FOR USING THESE PRODUCTS

Before using these products, be sure to request the delivery specifications.

SAFETY REMINDERS

Please pay sufficient attention to the warnings for safe designing when using this products.

⚠ REMINDERS

The storage period is within 12 months. Be sure to follow the storage conditions (temperature: 5 to 40°C, humidity: 10 to 75% RH or less).

If the storage period elapses, the soldering of the terminal electrodes may deteriorate.

- Soldering corrections after mounting should be within the range of the conditions determined in the specifications.
- If overheated, a short circuit, performance deterioration, or lifespan shortening may occur.
- \bigcirc Do not use products that have received any excessive mechanical shock such as by being dropped.
- When embedding a printed circuit board where a chip is mounted to a set, be sure that residual stress is not given to the chip due to the overall distortion of the printed circuit board and partial distortion such as at screw tightening portions.
- Self heating (temperature increase) occurs when the power is turned ON, so the tolerance should be sufficient for the set thermal design.
- Do not expose the products to magnets or magnetic fields.
- O The performance of the product may deteriorate if coating materials are used, thus please assess the situation beforehand by taking this factor into consideration.
- O not use for a purpose outside of the contents regulated in the delivery specifications.
- The products listed on this catalog are intended for use in general electronic equipment (AV equipment, telecommunications equipment, home appliances, amusement equipment, computer equipment, personal equipment, office equipment, measurement equipment, industrial robots) under a normal operation and use condition.

The products are not designed or warranted to meet the requirements of the applications listed below, whose performance and/or quality require a more stringent level of safety or reliability, or whose failure, malfunction or trouble could cause serious damage to society, person or property.

If you intend to use the products in the applications listed below or if you have special requirements exceeding the range or conditions set forth in the each catalog, please contact us.

- (1) Aerospace/aviation equipment
- (2) Transportation equipment (electric trains, ships, etc.)
- (3) Medical equipment
- (4) Power-generation control equipment
- (5) Atomic energy-related equipment
- (6) Seabed equipment
- (7) Transportation control equipment

- (8) Public information-processing equipment
- (9) Military equipment
- (10) Electric heating apparatus, burning equipment
- (11) Disaster prevention/crime prevention equipment
- (12) Safety equipment
- (13) Other applications that are not considered general-purpose applications

When designing your equipment even for general-purpose applications, you are kindly requested to take into consideration securing protection circuit/device or providing backup circuits in your equipment.

20190322