350mW Surface Mount Zener Diode





Features:

- · Planar Die Construction
- · 350mW Power Dissipation
- Zener Voltages from 2.4V to 51V
- · Ideally Suited For Automated Assembly Processes

Tolerance: C = 5% 3 2 SOT-23 CONNECTION DIAGRAM 3 1 2 NC

Applications:

350mW Surface mount zener diode

Max. Rating @ TA = 25°C unless otherwise specified

Param	Symbol	Limits	Unit	
Forward voltage	@ IF = 10mA	VF	0.9	V
Power dissipation		Po	350	mW
Thermal resistance junction to ambient air		R _{θJA}	357	°C/W
Operating and storage temperature range		Т _{ј,} Тѕтв	-65 to +150	°C

Note: Valid provided that device terminals are kept at ambient temperature.

f = 1kHz.

Electrical Characteristics @ T_A = 25°C unless otherwise specified

Marking	Zener Voltage Range			Max. Zener Impedance		Max. Reverse Current		Typical Temperature			
Code		Vz @ Izт		lzт	Z zт@ I zт	Zzk@l	ZK	lR	V R		cient@ nV/°C
	Nom(V)	Min(V)	Max(V)	mA	9	Ω	mA	μΑ	V	Min.	Max.
Z16	3.9	3.7	4.1	5	90	600	1	3	1	-3.5	0

Newark.com/multicomp-pro Farnell.com/multicomp-pro Element14.com/multicomp-pro

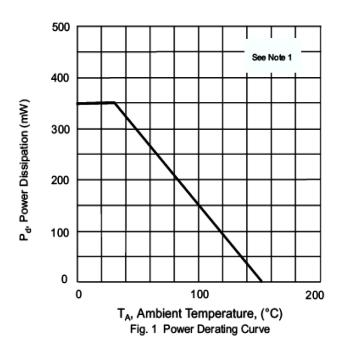


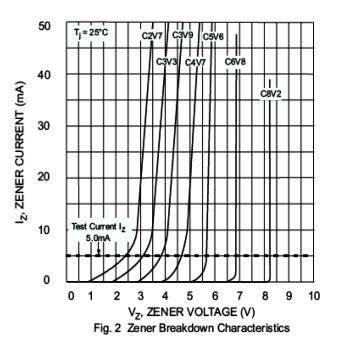
Tested with pulses, 300µs pulse width, period = 5ms.

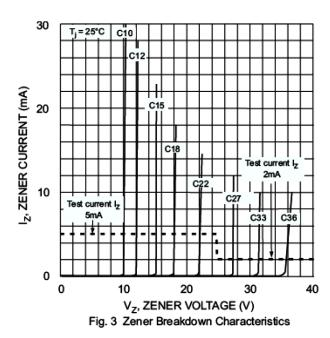
350mW Surface Mount Zener Diode

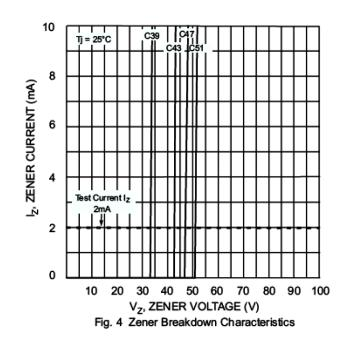


Typical Characteristics @ TA = 25°C unless otherwise specified









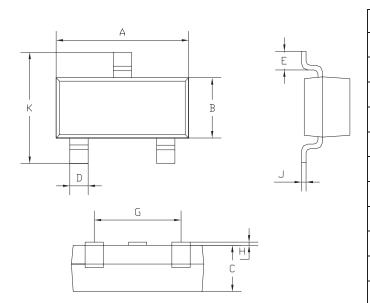
Newark.com/multicomp-pro Farnell.com/multicomp-pro Element14.com/multicomp-pro



350mWSurface Mount Zener Diode

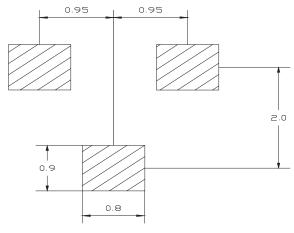


Plastic surface mounted package



SOT-23				
Dim	Min	Max		
Α	2.85	2.95		
В	1.25	1.35		
С	1 Typical			
D	0.37	0.43		
E	0.35	0.48		
G	1.85	1.95		
Н	0.02	0.1		
J	0.1Typical			
K	2.35	2.45		
All Dimensions in mm				

Soldering Footprint



Package Information

Device	Package	Shipping		
BZX84C3V9-7-F	SOT-23	3,000 / Tape & Reel		

Unit: mm

Part Number Table

Description	Part Number		
350mW Surface Mount Zener Diode	BZX84C3V9-7-F		

Important Notice: This data sheet and its contents (the "Information") belong to the members of the AVNET group of companies (the "Group") or are licensed to it. No licence is granted for the use of it other than for information purposes in connection with the products to which it relates. No licence of any intellectual property rights is granted. The Information is subject to change without notice and replaces all data sheets previously supplied. The Information supplied is believed to be accurate but the Group assumes no responsibility for its accuracy or completeness, any error in or omission from it or for any use made of it. Users of this data sheet should check for themselves the Information and the suitability of the products for their purpose and not make any assumptions based on information included or omitted. Liability for loss or damage resulting from any reliance on the Information or use of it (including liability resulting from negligence or where the Group was aware of the possibility of such loss or damage arising) is excluded. This will not operate to limit or restrict the Group's liability for death or personal injury resulting from its negligence. Multicomp Pro is the registered trademark of Premier Farnell Limited 2019.

Newark.com/multicomp-pro Farnell.com/multicomp-pro Element14.com/multicomp-pro

