

Noise suppression filter For audio lines (FM band suppression) **MAF** series









# MAF1005F type













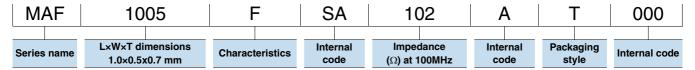
## **FEATURES**

- A compact noise suppression component for audio lines.
- Objections are greatly reduced during insertion with the adoption of low distortion ferrite materials.
- O Suitable for a device with high quality sound required for generation of voice distortion is suppressed.
- O For the high damping special quality, the high effect is shown by a receiver sensitivity measure of an FM band by 66MHz to 108MHz and 108MHz to 400MHz.
- Operating temperature range: -55 to +125°C

#### APPLICATION

- O Sound lines for devices such as smartphones and tablets which FM is put on (earphones, microphones)
- O Sound lines for portable game machines which FM is put on (earphone, microphone)
- O Application guides: Smart phones/tablets

#### PART NUMBER CONSTRUCTION



### **CHARACTERISTICS SPECIFICATION TABLE**

Impedance	DC resistance		Rated current	Part No.	
[100MHz]					
( $\Omega$ )typ.	( $\Omega$ )typ.	( $\Omega$ )max.	(mA)max.		
1000	0.75	0.90	230	MAF1005FSA102AT000	

## Measurement equipment

Measurement item	Product No.	Manufacturer
Impedance	E4991A+16192A	Keysight Technologies
DC resistance	Type-7556	Yokogawa

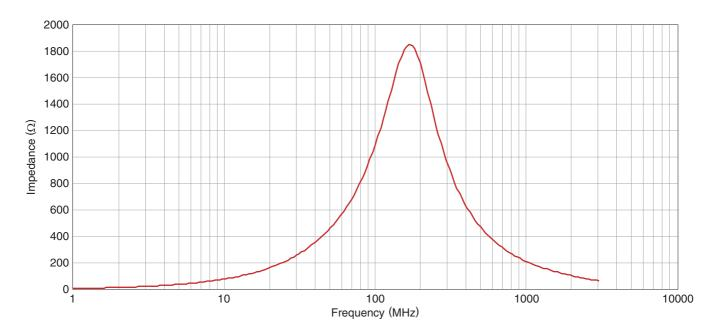
<sup>\*</sup> Equivalent measurement equipment may be used.



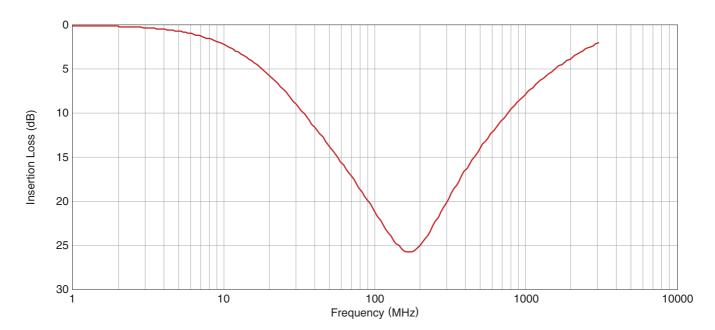


# MAF1005F type

## **Z FREQUENCY CHARACTERISTICS**



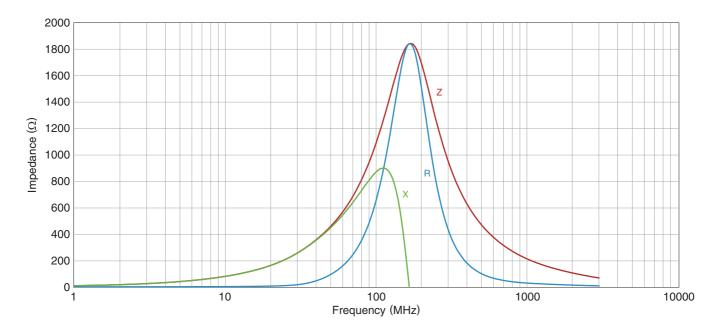
## ■INSERTION LOSS VS. FREQUENCY CHARACTERISTICS





# MAF1005F type

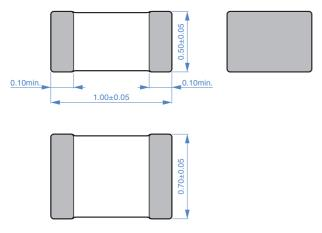
# **Z, X, R VS. FREQUENCY CHARACTERISTICS**





# MAF1005F type

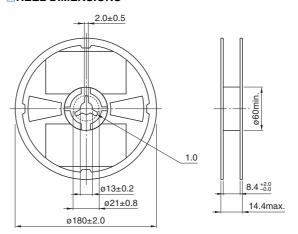
#### **SHAPE & DIMENSIONS**



Dimensions in mm

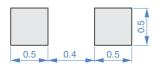
### **■ PACKAGING STYLE**

#### **REEL DIMENSIONS**



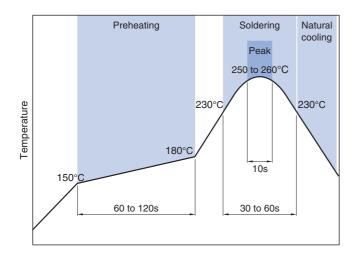
Dimensions in mm

#### ■ RECOMMENDED LAND PATTERN

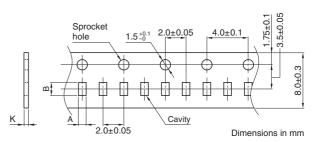


Dimensions in mm

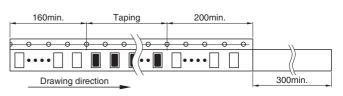
# ■ RECOMMENDED REFLOW PROFILE



#### **TAPE DIMENSIONS**



Туре	Α	В	K
MAF1005F	0.62±0.05	1.12±0.05	1.0 max.



Dimensions in mm

#### **□PACKAGE QUANTITY**

Package quantity	8,000 pcs/reel

## **TEMPERATURE RANGE, INDIVIDUAL WEIGHT**

Operating temperature range	Storage temperature range*	Individual weight
−55 to +125 °C	−55 to +125 °C	1 mg

<sup>\*</sup> The storage temperature range is for after the assembly.

# REMINDERS FOR USING THESE PRODUCTS

Before using these products, be sure to request the delivery specifications.

## **SAFETY REMINDERS**

Please pay sufficient attention to the warnings for safe designing when using this products.

⚠ REMINDERS	
The storage period is less than 12 months. Be sure to follow the storage conditions (temperature: 5 to 40°C, humidity: 10 to 75% RH less).  If the storage period elapses, the soldering of the terminal electrodes may deteriorate.	or
Do not use or store in locations where there are conditions such as gas corrosion (salt, acid, alkali, etc.).	
Before soldering, be sure to preheat components.  The preheating temperature should be set so that the temperature difference between the solder temperature and chip temperature does not exceed 150°C.	ıre
Soldering corrections after mounting should be within the range of the conditions determined in the specifications.  If overheated, a short circuit, performance deterioration, or lifespan shortening may occur.	
When embedding a printed circuit board where a chip is mounted to a set, be sure that residual stress is not given to the chip due the overall distortion of the printed circuit board and partial distortion such as at screw tightening portions.	to
Self heating (temperature increase) occurs when the power is turned ON, so the tolerance should be sufficient for the set them design.	nal
Carefully lay out the coil for the circuit board design of the non-magnetic shield type.  A malfunction may occur due to magnetic interference.	
Use a wrist band to discharge static electricity in your body through the grounding wire.	
Do not expose the products to magnets or magnetic fields.	
Do not use for a purpose outside of the contents regulated in the delivery specifications.	
The products listed on this catalog are intended for use in general electronic equipment (AV equipment, telecommunications equipment, home appliances, amusement equipment, computer equipment, personal equipment, office equipment, measurement equipment, industrial robots) under a normal operation and use condition.  The products are not designed or warranted to meet the requirements of the applications listed below, whose performance and/or quity require a more stringent level of safety or reliability, or whose failure, malfunction or trouble could cause serious damage to socie	ip- al-

- (1) Aerospace/aviation equipment
- $\hbox{(2) Transportation equipment (cars, electric trains, ships, etc.)}\\$
- (3) Medical equipment

person or property.

(4) Power-generation control equipment

set forth in the each catalog, please contact us.

- (5) Atomic energy-related equipment
- (6) Seabed equipment
- (7) Transportation control equipment

- (8) Public information-processing equipment
- (9) Military equipment
- (10) Electric heating apparatus, burning equipment
- (11) Disaster prevention/crime prevention equipment
- (12) Safety equipment
- (13) Other applications that are not considered general-purpose applications

When designing your equipment even for general-purpose applications, you are kindly requested to take into consideration securing protection circuit/device or providing backup circuits in your equipment.

If you intend to use the products in the applications listed below or if you have special requirements exceeding the range or conditions