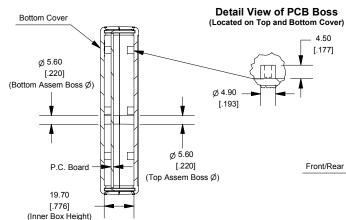
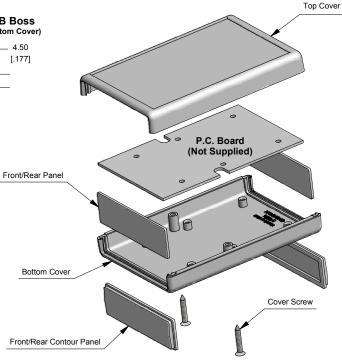
Top View of Assembly [2.520] (Inlay Width) Α 111.25 [4.380] [2.953] **Bottom Cover** End Panel

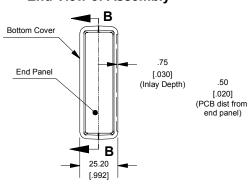
SECTION A-A (Side View Inside Assembly)



Hand Held Instrument (1593N)



End View of Assembly

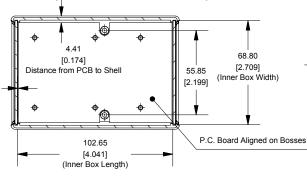


99.20

[3.906]

(Inlay Length)

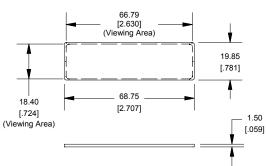
SECTION B-B (Inside of Bottom Cover)



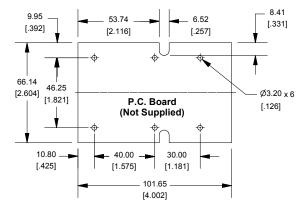
NOTE

Purchased assembly includes top and bottom cover, front and rear plastic panels (2 types - Flat and Contoured) and 2 cover screws.

Front/Rear Panel (Dashed Line Indicates Viewing Area)



Maximum P.C. Board Size



PART NUMBERS	
1593N Enclosure	
Black Enclosure	1593NBK
Grey Enclosure	1593NGY
ACCESSORIES	
Cover Screws (Pkg 100)	
[#4 x 3/4" self-tapping oval head (19.1mm)]	1593QS100
P.C. Board Screws	1593ATS50 (Pkg 50)
[#4 x 1/4" self-tapping (6.4mm)]	1593ATS100 (Pkg 100)
Belt or Pocket Clip	1599CLIP (Black)
	1599CLIPGY (Grey)
Infrared Panels (Pkg 10)	1593NIR10



www.hammondmfg.com

2