


Data sheet | Item number: 745-632

Comb-style jumper bar; 2-way

[www.wago.com/745-632](http://www.wago.com/745-632)



## Data

### Connection data

Jumper assignment	2-way
-------------------	-------

### Geometrical Data

Pin spacing	15 mm / 0.591 inch
-------------	--------------------

### Mechanical data

Suitable	for 745 Series – 16 mm <sup>2</sup> and 2706 Series
----------	---

### Material Data

Contact material	Copper alloy
------------------	--------------

Contact plating	tin-plated
-----------------	------------

Weight	3.9 g
--------	-------

Subject to changes. Please also observe the further product documentation!

WAGO Kontakttechnik GmbH & Co. KG  
Hansastr. 27  
32423 Minden  
Phone: +49571 887-0 | Fax: +49571 887-169  
Email: [info.de@wago.com](mailto:info.de@wago.com) | Web: [www.wago.com](http://www.wago.com)

Do you have any questions about our products?  
We are always happy to take your call at +49 (571) 887-44222.

## Commercial data

Product Group	4 (Printed Circuit)
Packaging type	BOX
Country of origin	CH
GTIN	4045454149758
Customs tariff number	85366990990

## Counterpart

## Downloads

### Documentation

#### Additional Information

Technical explanations	Apr 3, 2019	pdf 3.6 MB	Download
------------------------	-------------	---------------	----------

## CAD/CAE-Data


### CAD data

2D/3D Models 745-632	URL	Download
----------------------	-----	----------

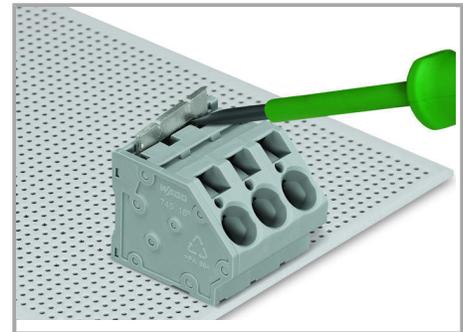
## Handling Instructions



Inserting a comb-style jumper bar.



To insert a comb-style jumper bar, push it down using a screwdriver until it hits the backstop – 745 Series.



To remove the comb-style jumper bar, lift it up using a screwdriver – 745 Series.

Subject to changes. Please also observe the further product documentation!