



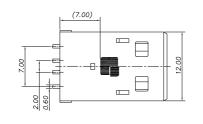
USB and IEEE 1394 connectors

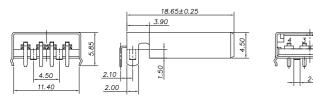


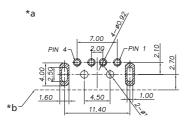
USB 2.0 chassis plug type A, angular version, for printed circuit boards



24 2410 08







*a printed circuit board layout, components side view

*b printed circuit board edge

Environmental conditions

Temperature range	-55 °C/+105 °C	
Materials		
Materials		
Insulating body	PBT GF, V-0 according to UL94	
Contact spring	Cu alloy, pre-nickel and gold- plated, tin-plated in solder area	
Housing	steel, tin-plated	
Mechanical data		
Mating cycles	1500	
Insertion force	≤ 35 N	
Withdrawal force	≥ 18,6 N	
Electrical data (at Tamb 20 °C)		
Contact resistance	≤ 30 mΩ	
Rated current	1 A	
Rated voltage	30 V AC	
Rated impulse voltage	500 V/60 s	

≥ 500 MΩ

Associated products

Insulation resistance

ø1.10

Counterparts		
2410 01	2410 02	☑ 2410 03
🗗 2410 05	2410 06	☑ 2410 09
Z 2410 10	2420 01	🗗 2483 01
4 512		





Designation	Pole Number	PU (Pieces)	MDQ (Pieces)
2410 08	4	100	500

Packaging:

in a tray