SMB Vertical PCB Mount Jack Multicomp PRO

RoHS **Compliant**



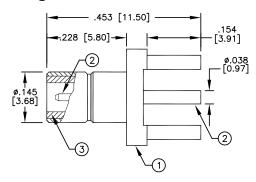
Specifications

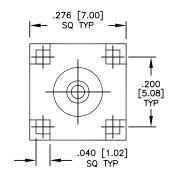
Connector Type : SMB Coaxial Connector Body Style : Straight Jack Coaxial Termination : Solder Impedance : 50Ω Contact Material : Brass

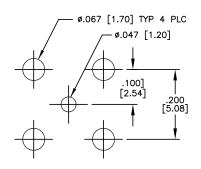
Contact Plating : Gold Plated Contacts

Connector Mounting : PCB Mount

Diagram







SUGGESTED MOUNTING CONFIGURATION

Item	Description	Material	Finish	Qty.
1	Body	Brass	Nickel	1
2	Pin		Gold	
3	Dielectric	PTFE	None	

Part Number Table

Description	Part Number	
SMB Vertical PCB Mount Jack	1525	

Dimensions: Inches (Millimetres)

Important Notice: This data sheet and its contents (the "Information") belong to the members of the AVNET group of companies (the "Group") or are licensed to it. No licence is granted for the use of it other than for information purposes in connection with the products to which it relates. No licence of any intellectual property rights is granted. The Information is subject to change without notice and replaces all data sheets previously supplied. The Information supplied is believed to be accurate but the Group assumes no responsibility for its accuracy or completeness, any error in or omission from it or for any use made of it. Users of this data sheet should check for themselves the Information and the suitability of the products for their purpose and not make any assumptions based on information included or omitted. Liability for loss or damage resulting from any reliance on the Information or use of it (including liability resulting from negligence or where the Group was aware of the possibility of such loss or damage arising) is excluded. This will not operate to limit or restrict the Group's liability for death or personal injury resulting from its negligence. Multicomp Pro is the registered trademark of Premier Farnell Limited 2019.

Newark.com/multicomp-pro Farnell.com/multicomp-pro Element14.com/multicomp-pro



Page <1> 05/03/21 V1.0